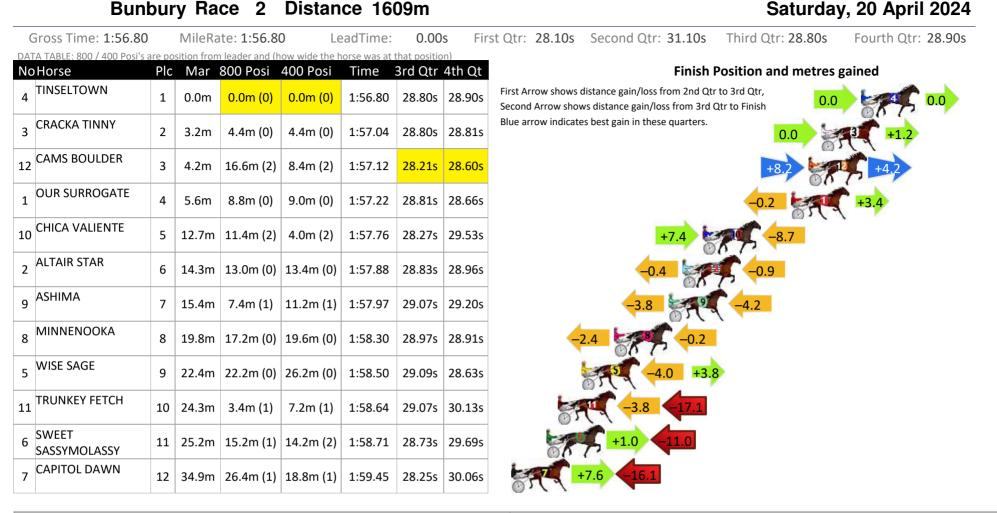





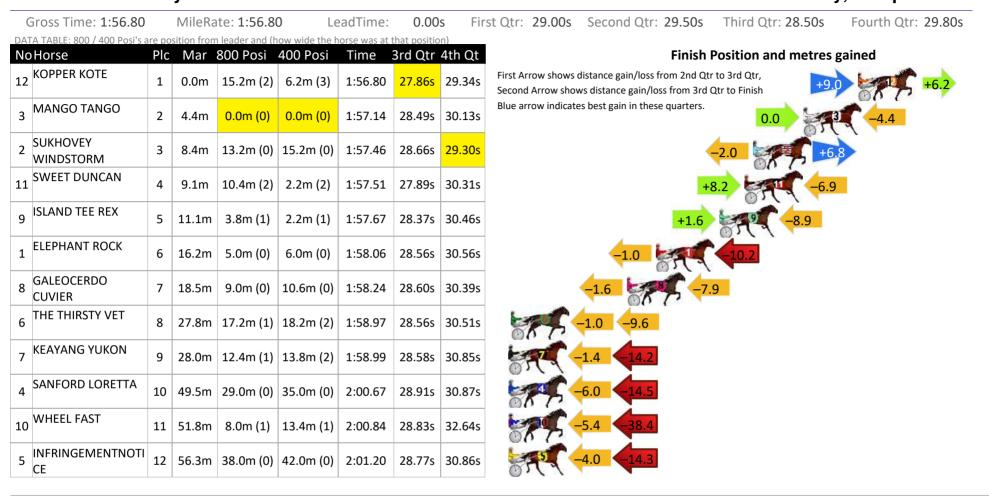
Sectional Analysis Software Not just form | Free Trial






Powered by Harness Analyser







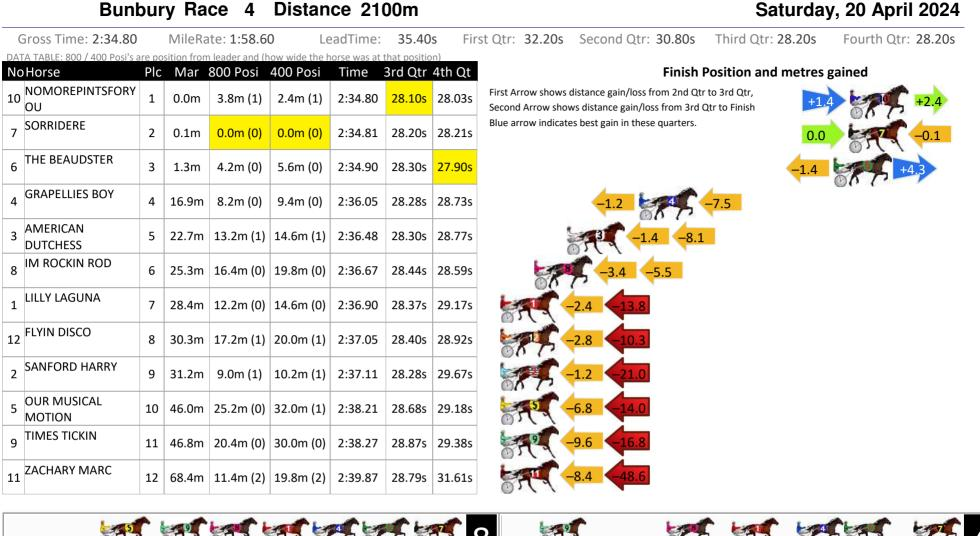



Bunbury Race 3 Distance 1609m

Sectional Analysis Software Not just form | Free Trial

RISE Digital, Harness Racing Australia nor the provider accepts any responsibility for the completeness or accuracy of any of the information contained herein, and makes no representations about its suitability for any particular purpose. Users should make their own judgements about those matters and/or seek independent advice. You assume all risks associated with use of data provided on this page

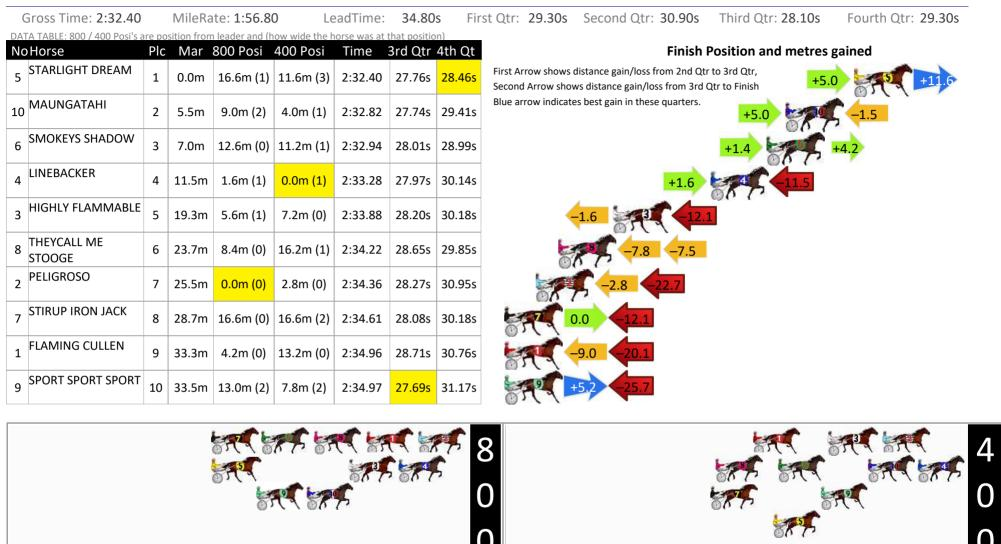
Saturday, 20 April 2024







Sectional Analysis Software Not just form Free Trial



Visual positions in race at 2nd Quarter

Visual positions in race at 3nd Quarter



Bunbury Race 5 Distance 2100m



RISE Digital, Harness Racing Australia nor the provider accepts any responsibility for the completeness or accuracy of any of the information contained herein, and makes no representations about its suitability for any particular purpose. Users should make their own judgements about those matters and/or seek independent advice. You assume all risks associated with use of data provided on this page


Saturday, 20 April 2024

Gross Time: 2:31.50 First Qtr: 30.40s Second Qtr: 30.30s Third Qtr: 29.00s Fourth Qtr: 27.00s MileRate: 1:56.10 LeadTime: 34.80s DATA TABLE: 800 / 400 Posi's are position from leader and (how wide the horse was at that position) NoHorse Plc Mar 800 Posi 400 Posi Time 3rd Qtr 4th Qt **Finish Position and metres gained** THE MIKI TAKER First Arrow shows distance gain/loss from 2nd Qtr to 3rd Qtr. З 2:31.50 28.96s 26.76s 1 0.0m 4.0m (0) 3.6m (1) Second Arrow shows distance gain/loss from 3rd Qtr to Finish Blue arrow indicates best gain in these guarters. SKYLORD 7 2 0.0m (0) 2:31.54 29.00s 27.03s 0.5m 0.0m (0) HALE SAINT LOUIE 5 3 18.5m 12.4m (0) 14.8m (0) 2:32.82 29.18s 27.25s CODENAME MARCUS л 4 20.0m | 16.2m (0) | 20.0m (0) 2:32.92 29.26s 27.00s QUEENINTHECORNE 2 5 10.2m (0) 2:33.09 22.4m 8.2m (0) 29.17s 27.82s LORD TITANIUM 6 6 34.3m 17.4m (1) 22.6m (1) 2:33.94 29.39s 27.79s

28.19s

29.94s

2:35.11







RISE Digital, Harness Racing Australia nor the provider accepts any responsibility for the completeness or accuracy of any of the information contained herein, and makes no representations about its suitability for any particular purpose. Users should make their own judgements about those matters and/or seek independent advice. You assume all risks associated with use of data provided on this page

Saturday, 20 April 2024

Bunbury Race 6 Distance 2100m

50.8m 20.2m (0) 33.0m (0)

SANFORD BART

7



