Northam Race 1 Distance 2190m

Saturday, 13 April 2024

Gross Time: 2:42.40 MileRate: 1:59.30 LeadTime: 43.90s First Qtr: 31.40s Second Qtr: 30.60s Third Qtr: 28.40s Fourth Qtr: 28.10s

DATA TABLE: 800 / 400 Posi's are position from leader and (how wide the horse was at that position)

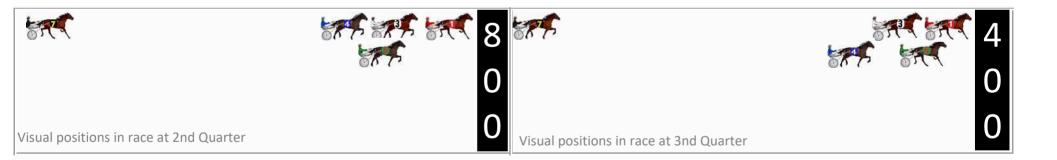
No	Horse	Plc	Mar	800 Posi	400 Posi	Time	3rd Qtr	4th Qt
1	OFF THE CHARTS	1	0.0m	0.0m (0)	0.0m (0)	2:42.40	28.40s	28.10s
3	WORLDS ABOVE	2	0.2m	4.4m (0)	4.2m (0)	2:42.41	28.38s	27.82s
6	CORK CAN RUN	3	1.4m	5.4m (1)	2.0m (1)	2:42.50	28.16s	28.06s
4	ARIONROCK	4	1.5m	8.4m (0)	7.8m (1)	2:42.51	28.36s	27.66s
7	ALL ABOUT AMERICA	5	131.4m	80.0m (0)	100.0m (0)	2:52.10	29.82s	30.29s

Finish Position and metres gained

First Arrow shows distance gain/loss from 2nd Qtr to 3rd Qtr, Second Arrow shows distance gain/loss from 3rd Qtr to Finish Blue arrow indicates best gain in these quarters.











RISE Digital, Harness Racing Australia nor the provider accepts any responsibility for the completeness or accuracy of any of the information contained herein, and makes no representations about its suitability for any particular purpose. Users should make their own judgements about those matters and/or seek independent advice. You assume all risks associated with use of data provided on this page

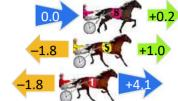
Gross Time: 2:44.20 MileRate: 2:00.70 LeadTime: 44.10s First Qtr: 31.70s Second Qtr: 30.30s Third Qtr: 28.80s Fourth Qtr: 29.30s

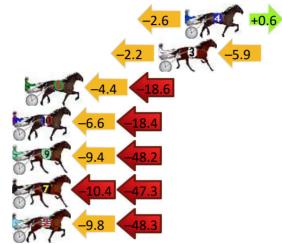
DATA TABLE: 800 / 400 Posi's are position from leader and (how wide the horse was at that position)

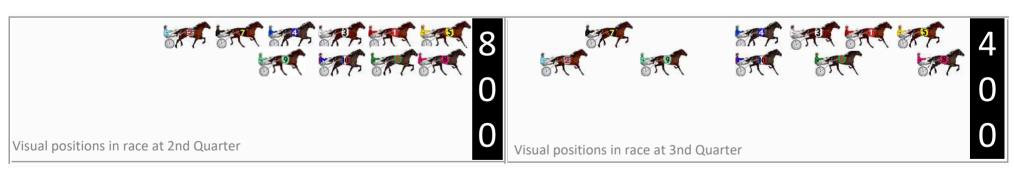
	TA TABLE: 800 / 400 Posi's a D Horse	Plc			ow wide the h		and Qtr	
8	MAJOR JAY	1	0.0m	0.2m (1)	0.2m (1)	2:44.20	28.80s	29.29s
5	SLAMMA ALABAMA	2	0.8m	0.0m (0)	1.8m (0)	2:44.26	28.93s	29.23s
1	AMELIA ROCKS	3	1.9m	4.2m (0)	6.0m (0)	2:44.35	28.93s	29.00s
4	JAMIE KIM	4	14.2m	12.2m (0)	14.8m (0)	2:45.29	28.99s	29.26s
3	STRAYLYA	5	16.3m	8.2m (0)	10.4m (0)	2:45.45	28.96s	29.73s
6	GEARSINAWHIRL	6	27.0m	4.0m (1)	8.4m (1)	2:46.27	29.11s	30.65s
10	CULLEN STAR	7	33.2m	8.2m (1)	14.8m (1)	2:46.75	29.27s	30.64s
9	HOT CINDER	8	70.6m	13.0m (1)	22.4m (1)	2:49.62	29.45s	32.81s
7	TRUNKEY FETCH	9	74.1m	16.4m (0)	26.8m (0)	2:49.89	29.52s	32.75s
2	THIRTYTHREE TRICKS	10	78.7m	20.6m (0)	30.4m (1)	2:50.25	29.48s	32.82s

Finish Position and metres gained

First Arrow shows distance gain/loss from 2nd Qtr to 3rd Qtr, Second Arrow shows distance gain/loss from 3rd Qtr to Finish Blue arrow indicates best gain in these quarters.











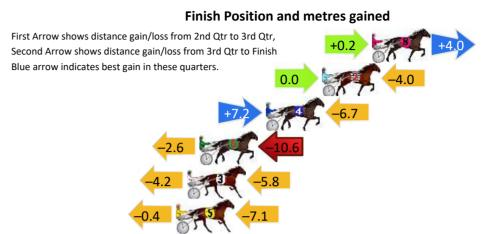
Northam Race 3 Distance 2190m

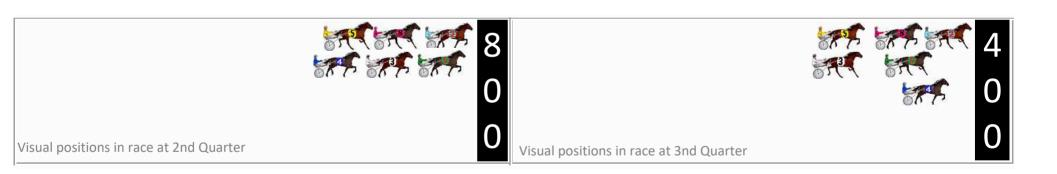
Saturday, 13 April 2024

Gross Time: 2:47.90 MileRate: 2:03.40 LeadTime: 45.10s First Qtr: 32.00s Second Qtr: 32.20s Third Qtr: 30.30s Fourth Qtr: 28.30s

DATA TABLE: 800 / 400 Posi's are position from leader and (how wide the horse was at that position)

No	Horse	Plc	Mar	800 Posi	400 Posi	Time	3rd Qtr	4th Qt
8	YA BETTOR FOLLOWME	1	0.0m	4.2m (0)	4.0m (0)	2:47.90	30.28s	28.02s
2	AMERICAN MONARCH	2	4.0m	0.0m (0)	0.0m (0)	2:48.20	30.31s	28.58s
4	THE MERCENARY	3	8.5m	9.0m (1)	1.8m (2)	2:48.53	29.79s	28.77s
6	LILLY LAGUNA	4	13.8m	0.6m (1)	3.2m (1)	2:48.93	30.52s	29.05s
3	KRAKKA LIGHTNING	5	14.8m	4.8m (1)	9.0m (1)	2:49.00	30.62s	28.71s
5	SUNNIE BEACH	6	15.7m	8.2m (0)	8.6m (0)	2:49.07	30.35s	28.80s









Northam Race 4 Distance 1780m

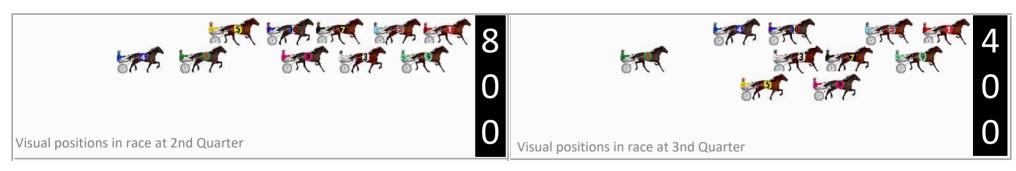
Saturday, 13 April 2024

Gross Time: 2:11.90 MileRate: 1:59.20 LeadTime: 13.20s First Qtr: 30.10s Second Qtr: 29.10s Third Qtr: 29.40s Fourth Qtr: 30.10s

DATA TABLE: 800 / 400 Posi's are position from leader and (how wide the horse was at that position)

No	Horse	Plc	Mar	800 Posi	400 Posi	Time	3rd Qtr	4th Qt
7	ABSOLUTE DELIGHT	1	0.0m	8.6m (0)	7.8m (1)	2:11.90	29.35s	29.52s
1	TUX AND TAILS	2	0.4m	0.0m (0)	0.0m (0)	2:11.93	29.40s	30.13s
2	BATAVIA STREAMLINE	3	3.3m	4.0m (0)	4.6m (0)	2:12.16	29.45s	30.00s
8	MISTER PICCOLO	4	3.6m	11.4m (1)	8.8m (2)	2:12.18	29.21s	29.71s
10	ELLUCIFER	5	4.3m	12.6m (0)	12.4m (0)	2:12.24	29.39s	29.49s
4	THE RIGHTEOUS	6	5.0m	24.6m (1)	16.8m (0)	2:12.29	28.83s	29.22s
5	BREWERY LANE	7	6.3m	17.2m (0)	14.6m (2)	2:12.40	29.21s	29.48s
9	BEYOND BLING	8	6.7m	1.8m (1)	2.2m (1)	2:12.43	29.43s	30.44s
3	ALTA HURRAH	9	12.4m	6.8m (1)	12.0m (1)	2:12.88	29.78s	30.13s
6	ADDA PARIS	10	45.3m	19.6m (1)	24.2m (1)	2:15.47	29.72s	31.68s

Finish Position and metres gained
irst Arrow shows distance gain/loss from 2nd Qtr to 3rd Qtr, econd Arrow shows distance gain/loss from 3rd Qtr to Finish +0.8 +7.8
lue arrow indicates best gain in these quarters. 0.0 -0.4
-0.6 +1.3
+2.6 +5.2
+0.2 +8.1
+7.8 +11.8
+2.6 +8.3
-0.4
-5.2 -0.4
-4.6 -21.1







Northam Race 5 Distance 2560m

Saturday, 13 April 2024

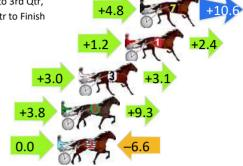
Gross Time: 3:15.80 MileRate: 2:02.60 LeadTime: 74.20s First Qtr: 31.50s Second Qtr: 30.00s Third Qtr: 30.10s Fourth Qtr: 30.00s

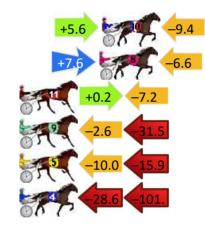
DATA TABLE: 800 / 400 Posi's are position from leader and (how wide the horse was at that position)


No	Horse	Plc	Mar	800 Posi	400 Posi	Time	3rd Qtr	4th Qt
7	MONTEGO	1	0.0m	15.4m (0)	10.6m (1)	3:15.80	29.74s	29.21s
1	HES THUNDER	2	1.2m	4.8m (0)	3.6m (1)	3:15.89	30.01s	29.82s
3	VELVET SHADOW	3	4.9m	11.0m (0)	8.0m (0)	3:16.19	29.88s	29.77s
6	MILITARY STAR	4	6.3m	19.4m (0)	15.6m (1)	3:16.30	29.81s	29.31s
2	IM DRINKINDOUBLES	5	6.6m	0.0m (0)	0.0m (0)	3:16.32	30.10s	30.49s
10	SISTER ACT	6	21.4m	17.6m (2)	12.0m (2)	3:17.48	29.68s	30.70s
8	ROCKNROLL SPIRIT	7	21.6m	22.6m (2)	15.0m (3)	3:17.50	29.53s	30.49s
11	HOTFOOT IT	8	43.2m	36.2m (0)	36.0m (0)	3:19.19	30.09s	30.54s
9	HOPE	9	59.5m	25.4m (0)	28.0m (0)	3:20.48	30.30s	32.35s
5	RUSINOL	10	75.9m	50.0m (0)	60.0m (0)	3:21.76	30.85s	31.19s
4	GLADYS GUGMAN	11	146.8m	16.4m (1)	45.0m (1)	3:27.34	32.25s	37.59s

Finish Position and metres gained

First Arrow shows distance gain/loss from 2nd Qtr to 3rd Qtr, Second Arrow shows distance gain/loss from 3rd Qtr to Finish Blue arrow indicates best gain in these quarters.











RISE Digital, Harness Racing Australia nor the provider accepts any responsibility for the completeness or accuracy of any of the information contained herein, and makes no representations about its suitability for any particular purpose. Users should make their own judgements about those matters and/or seek independent advice. You assume all risks associated with use of data provided on this page

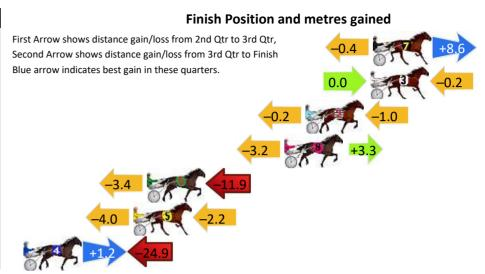
Northam Race 6 Distance 2190m

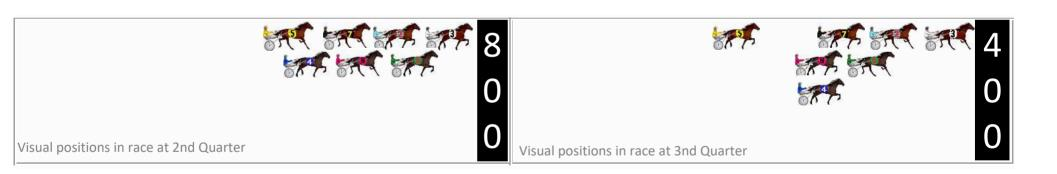
Saturday, 13 April 2024

Gross Time: 2:43.30 MileRate: 2:00.00 LeadTime: 44.90s First Qtr: 31.00s Second Qtr: 30.30s Third Qtr: 28.90s Fourth Qtr: 28.20s

DATA TABLE: 800 / 400 Posi's are position from leader and (how wide the horse was at that position)

No	Horse	Plc	Mar	800 Posi	400 Posi	Time	3rd Qtr	4th Qt
7	BELLEZZA NERA	1	0.0m	8.2m (0)	8.6m (0)	2:43.30	28.92s	27.60s
3	LET IT LINGA	2	0.2m	0.0m (0)	0.0m (0)	2:43.31	28.90s	28.21s
2	STAR OF WILLOUGHBY	3	5.4m	4.2m (0)	4.4m (0)	2:43.70	28.92s	28.27s
8	FEELING ACES	4	7.1m	7.2m (1)	10.4m (1)	2:43.83	29.12s	27.97s
6	EYE BETTER	5	18.1m	2.8m (1)	6.2m (1)	2:44.64	29.15s	29.03s
5	MISTER RIGGERS	6	19.2m	13.0m (0)	17.0m (0)	2:44.72	29.19s	28.35s
4	GOODEALEHMADDIE	7	35.1m	11.4m (1)	10.2m (2)	2:45.90	28.84s	29.95s









Northam Race 7 Distance 2190m


Saturday, 13 April 2024

Gross Time: 2:48.20 MileRate: 2:03.60 LeadTime: 45.90s First Qtr: 32.20s Second Qtr: 31.20s Third Qtr: 29.40s Fourth Qtr: 29.50s

DATA TABLE: 800 / 400 Posi's are position from leader and (how wide the horse was at that position)

	Horse	Plc			400 Posi		3rd Qtr	
2	AMERICAN ROCK	1	0.0m	0.0m (1)	0.4m (1)	2:48.20	29.43s	29.47s
9	ROCKINTHEBOX	2	2.8m	4.2m (1)	5.2m (1)	2:48.42	29.47s	29.32s
1	METEOROID	3	5.2m	0.8m (0)	0.0m (0)	2:48.60	29.34s	29.88s
10	SLEEK AND SWEET	4	16.7m	8.4m (1)	9.6m (1)	2:49.49	29.49s	30.02s
3	THE BATMOBILE	5	18.9m	16.8m (1)	8.2m (2)	2:49.66	28.77s	30.28s
8	BATAVIA PLAYBOY	6	20.0m	8.4m (0)	10.4m (0)	2:49.75	29.55s	30.20s
6	HILO LOUISA	7	24.8m	13.2m (0)	15.2m (0)	2:50.12	29.55s	30.20s
4	PINK PARADE	8	27.6m	12.6m (1)	13.2m (2)	2:50.33	29.44s	30.56s
7	QUEEN OF STARS	9	28.1m	4.6m (0)	6.0m (0)	2:50.37	29.50s	31.12s
5	BRAVO CHRISTIANO	10	50.5m	21.0m (1)	22.6m (1)	2:52.11	29.51s	31.55s

Finish Position and metres gained First Arrow shows distance gain/loss from 2nd Qtr to 3rd Qtr, Second Arrow shows distance gain/loss from 3rd Qtr to Finish Blue arrow indicates best gain in these quarters. -1.0 -1.0 -1.0 -2.0 -9.6 -2.0 -9.6 -1.4 -1.4 -2.1 -1.6 -7.9







Northam Race 8 Distance 2190m

Saturday, 13 April 2024

Gross Time: 2:46.20 MileRate: 2:02.10 LeadTime: 45.30s First Qtr: 31.40s Second Qtr: 30.10s Third Qtr: 29.50s Fourth Qtr: 29.90s

DATA TABLE: 800 / 400 Posi's are position from leader and (how wide the horse was at that position)

No	Horse	Plc	Mar	800 Posi	400 Posi	Time	3rd Qtr	4th Qt
3	RYDER ROSE	1	0.0m	0.0m (0)	0.0m (0)	2:46.20	29.50s	29.90s
2	THE WAND WAVER	2	2.6m	15.2m (1)	4.6m (2)	2:46.40	28.72s	29.75s
5	REMARKABLE ROCK	3	5.4m	6.6m (1)	4.4m (1)	2:46.62	29.34s	29.97s
4	MISS KNOWALL	4	9.6m	10.6m (1)	13.4m (1)	2:46.95	29.71s	29.62s
6	DUSTYROADS	5	24.1m	20.0m (0)	21.8m (1)	2:48.09	29.63s	30.07s
8	STATE MY CASE	6	31.0m	2.6m (1)	7.0m (0)	2:48.63	29.81s	31.68s
7	BATAVIA NORTH	7	63.2m	10.6m (0)	24.6m (0)	2:51.15	30.51s	32.77s
9	CANDILLO	8	63.4m	16.0m (0)	30.2m (0)	2:51.17	30.53s	32.37s
1	ELLA RAIN	9	85.2m	6.4m (0)	20.2m (0)	2:52.87	30.49s	34.73s

Finish Position and metres gained First Arrow shows distance gain/loss from 2nd Qtr to 3rd Qtr, Second Arrow shows distance gain/loss from 3rd Qtr to Finish Blue arrow indicates best gain in these quarters. +10.6 +2.0 +2.0 +2.8 +3.8 -1.8 -2.4.0 -1.0 -38.6 -14.2 -33.2 -13.8 -65.0

