Gross Time: 2:41.10 MileRate: 1:58.40 First Otr: 30.80s Second Otr: 29.80s Third Otr: 28.60s Fourth Qtr: 28.30s LeadTime: 43.60s

DATA TABLE: 800 / 400 Posi's are position from leader and (how wide the horse was at that position)

No	Horse	Plc	Mar	800 Posi	400 Posi	Time	3rd Qtr	4th Qt
9	WORLDS ABOVE	1	0.0m	0.0m (0)	0.0m (0)	2:41.10	28.60s	28.30s
4	LOCH TAY	2	3.0m	4.6m (0)	4.4m (0)	2:41.32	28.59s	28.20s
10	DEL BOCAVISTA BAY	3	25.8m	0.6m (1)	4.2m (1)	2:43.02	28.86s	29.82s
6	GO MARIO	4	28.0m	5.6m (1)	11.2m (0)	2:43.18	29.00s	29.48s
3	MONEY TIME MADNESS	5	38.9m	11.8m (0)	19.0m (0)	2:43.99	29.12s	29.70s
7	DOUBLE THE ANTE	6	56.8m	15.8m (2)	16.0m (2)	2:45.32	28.63s	31.17s
5	MAXIMUM ROCK	7	107.4m	18.4m (1)	38.0m (0)	2:49.09	30.01s	33.18s
1	LETHAL IMPACT	8	332.0m	280.0m (0)	300.0m (0)	3:05.79	30.03s	30.55s
2	ELEGANT EAGLE	9	346.3m	290.0m (0)	310.0m (0)	3:06.85	30.03s	30.85s


Finish Position and metres gained

First Arrow shows distance gain/loss from 2nd Qtr to 3rd Qtr, Second Arrow shows distance gain/loss from 3rd Qtr to Finish

Blue arrow indicates best gain in these quarters.



	-3. (6 –21.6
1	-5.6	16.8
FE	-7.2	19.9
MA	-0.2	-40.8
orto	-19.6	-69.4
677		-32.0 -36.3
00 T	40.0	30.3




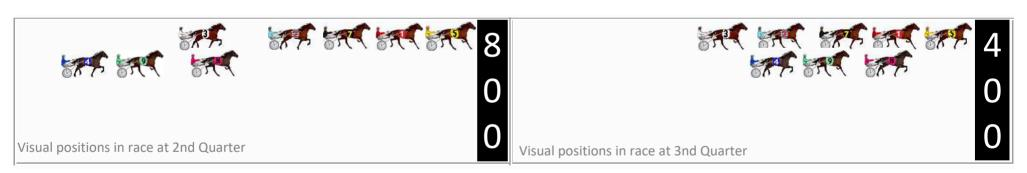




Gross Time: 2:44.90 MileRate: 2:01.20 LeadTime: 44.90s First Qtr: 32.40s Second Qtr: 29.80s Third Qtr: 28.70s Fourth Qtr: 29.10s

No	Horse	Plc	Mar	800 Posi	400 Posi	Time	3rd Qtr	4th Qt
9	MAJOR MANHATTAN	1	0.0m	24.8m (1)	9.8m (1)	2:44.90	27.63s	28.39s
1	THE THIRSTY VET	2	2.0m	4.0m (0)	4.2m (0)	2:45.05	28.72s	28.94s
5	MAJIC BAY	3	2.7m	0.0m (0)	0.0m (0)	2:45.11	28.70s	29.30s
8	JAMIE KIM	4	3.0m	18.8m (1)	4.8m (1)	2:45.13	27.70s	28.97s
7	YANI YANI	5	9.6m	8.2m (0)	8.4m (0)	2:45.63	28.71s	29.19s
2	MUMMAS LITTLE STAR	6	15.5m	12.6m (0)	13.4m (0)	2:46.08	28.76s	29.25s
4	ALWAYS BE TEDDY	7	21.2m	29.2m (1)	14.0m (1)	2:46.52	27.60s	29.62s
3	DUSTYROADS	8	30.4m	19.8m (0)	18.2m (0)	2:47.22	28.58s	29.98s










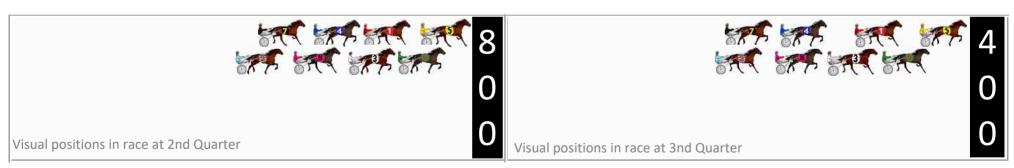
Northam Race 3 Distance 1780m

Friday, 26 April 2024

Gross Time: 2:12.90 MileRate: 2:00.20 LeadTime: 12.30s First Qtr: 31.40s Second Qtr: 31.10s Third Qtr: 30.00s Fourth Qtr: 28.10s

	Horse	Plc			400 Posi		3rd Qtr	
5	AMERICAN MONARCH	1	0.0m	0.0m (0)	0.0m (0)	2:12.90	30.00s	28.10s
1	PINK PARADE	2	6.5m	4.6m (0)	5.2m (0)	2:13.38	30.05s	28.19s
4	MISTER PICCOLO	3	8.1m	8.6m (0)	11.2m (0)	2:13.50	30.18s	27.88s
6	CHASING COOPER	4	11.3m	1.8m (1)	3.0m (1)	2:13.73	30.11s	28.68s
8	COURAGE OF LOMBO	5	12.1m	10.2m (1)	11.6m (1)	2:13.79	30.10s	28.13s
3	KRAKKA LIGHTNING	6	13.5m	5.8m (1)	7.4m (1)	2:13.90	30.13s	28.53s
7	RUSINOL	7	14.1m	13.0m (0)	15.6m (0)	2:13.94	30.18s	28.00s
2	LILLY LAGUNA	8	25.8m	14.8m (1)	16.4m (1)	2:14.81	30.14s	28.76s







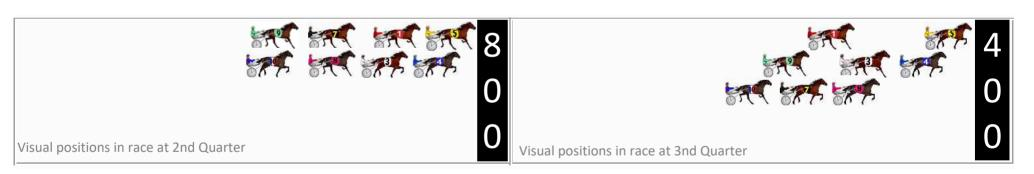


Gross Time: 2:10.80 MileRate: 1:58.20 LeadTime: 12.60s First Qtr: 30.10s Second Qtr: 30.80s Third Qtr: 29.00s Fourth Qtr: 28.30s

DATA TABLE: 800 / 400 Posi's are position from leader and (how wide the horse was at that position)

	Horse	Plc		800 Posi	400 Posi	Time	3rd Qtr	
5	JINGLING JEWELS	1	0.0m	0.0m (0)	0.0m (0)	2:10.80	29.00s	28.30s
4	BEYOND BLING	2	1.2m	1.0m (1)	2.0m (1)	2:10.89	29.07s	28.24s
3	THE RIGHTEOUS	3	10.5m	5.2m (1)	6.8m (1)	2:11.58	29.12s	28.56s
7	MADDY MADDY	4	18.9m	9.4m (0)	11.6m (2)	2:12.21	29.16s	28.81s
9	ELLUCIFER	5	19.5m	14.0m (0)	13.0m (1)	2:12.25	28.93s	28.76s
1	BATAVIA PLAYBOY	6	25.9m	4.2m (0)	9.4m (0)	2:12.73	29.38s	29.46s
8	CRACKA TINNY	7	26.9m	9.4m (1)	7.4m (2)	2:12.80	28.87s	29.67s
10	CLASSNSMART	8	33.9m	14.4m (1)	16.0m (2)	2:13.32	29.13s	29.56s

Firish Position and metres gained First Arrow shows distance gain/loss from 2nd Qtr to 3rd Qtr, Second Arrow shows distance gain/loss from 3rd Qtr to Finish Blue arrow indicates best gain in these quarters. -1.0 -







Gross Time: 3:18.20 MileRate: 2:01.70 LeadTime: 80.10s First Qtr: 31.40s Second Qtr: 29.90s Third Qtr: 28.60s Fourth Qtr: 28.20s

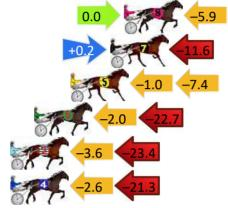
DATA TABLE: 800 / 400 Posi's are position from leader and (how wide the horse was at that position)


	Horse	Plc	Mar	800 Posi		Time	3rd Qtr	
3	MAUNGATAHI	1	0.0m	0.0m (0)	0.0m (0)	3:18.20	28.60s	28.20s
1	YA BETTOR FOLLOWME	2	3.6m	4.0m (0)	4.2m (0)	3:18.47	28.61s	28.16s
8	BREWERY LANE	3	18.9m	13.0m (0)	13.0m (0)	3:19.60	28.60s	28.61s
7	STAR OF WILLOUGHBY	4	20.0m	8.6m (0)	8.4m (0)	3:19.68	28.59s	29.01s
5	EYE BETTER	5	23.2m	14.8m (1)	15.8m (3)	3:19.92	28.67s	28.72s
6	JUSTLIKE TURBO	6	26.1m	1.4m (1)	3.4m (1)	3:20.13	28.75s	29.79s
2	ISAIDBOO	7	33.0m	6.0m (1)	9.6m (1)	3:20.65	28.87s	29.84s
4	SLAMMA ALABAMA	8	34.1m	10.2m (1)	12.8m (2)	3:20.73	28.79s	29.69s

Finish Position and metres gained

First Arrow shows distance gain/loss from 2nd Qtr to 3rd Qtr, Second Arrow shows distance gain/loss from 3rd Qtr to Finish Blue arrow indicates best gain in these quarters.





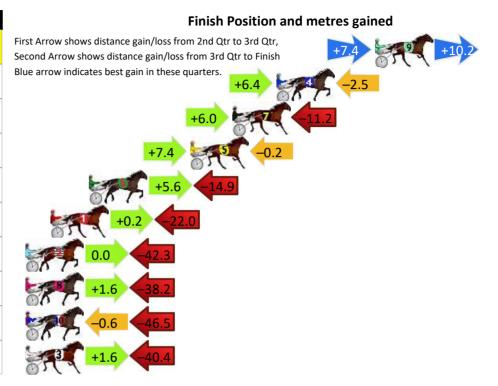







Gross Time: 2:44.10 MileRate: 2:00.60 LeadTime: 44.40s First Qtr: 28.90s Second Qtr: 29.20s Third Qtr: 31.30s Fourth Qtr: 30.30s

No	Horse	Plc	Mar	800 Posi	400 Posi	Time	3rd Qtr	4th Qt
9	THE BATMOBILE	1	0.0m	17.6m (0)	10.2m (2)	2:44.10	30.72s	29.53s
4	HOT CINDER	2	7.9m	11.8m (1)	5.4m (2)	2:44.73	30.81s	30.49s
7	PETER ROMEO	3	11.4m	6.2m (1)	0.2m (2)	2:45.00	30.85s	31.14s
5	SLEEK AND SWEET	4	14.8m	22.0m (0)	14.6m (0)	2:45.27	30.73s	30.32s
6	SPORTS CENTRAL	5	22.9m	13.6m (0)	8.0m (0)	2:45.92	30.89s	31.42s
1	TRUNKEY FETCH	6	26.0m	4.2m (0)	4.0m (0)	2:46.16	31.31s	31.96s
2	GEARSINAWHIRL	7	42.3m	0.0m (0)	0.0m (0)	2:47.46	31.35s	33.49s
8	HILO LOUISA	8	46.0m	9.4m (0)	7.8m (1)	2:47.75	31.22s	33.18s
10	JOHNNY LOMBO	9	48.9m	1.8m (1)	2.4m (1)	2:47.98	31.40s	33.80s
3	BRAVO CHRISTIANO	10	57.0m	18.2m (1)	16.6m (1)	2:48.62	31.23s	33.34s



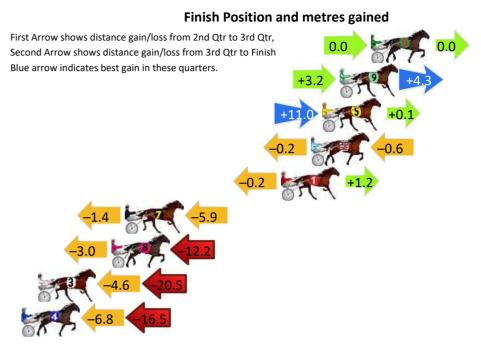


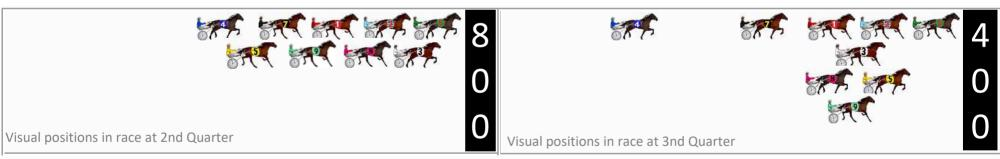




Gross Time: 2:18.30 MileRate: 2:05.00 LeadTime: 13.20s First Qtr: 32.50s Second Qtr: 33.20s Third Qtr: 30.60s Fourth Qtr: 28.80s

No	Horse	Plc	Mar	800 Posi	400 Posi	Time	3rd Qtr	4th Qt
6	VISITING HOURS	1	0.0m	0.0m (0)	0.0m (0)	2:18.30	30.60s	28.80s
9	BATAVIA NORTH	2	2.5m	10.0m (1)	6.8m (3)	2:18.49	30.35s	28.49s
5	LUCY HELEN	3	3.9m	15.0m (1)	4.0m (2)	2:18.59	29.79s	28.79s
2	ON GOLDEN ROAD	4	4.8m	4.0m (0)	4.2m (0)	2:18.66	30.62s	28.84s
1	CAPPY THE FIREY	5	7.2m	8.2m (0)	8.4m (0)	2:18.84	30.61s	28.71s
7	WENDY MAY SUE	6	19.7m	12.4m (0)	13.8m (0)	2:19.79	30.72s	29.22s
8	FOLLOW THE JEWELS	7	20.8m	5.6m (1)	8.6m (2)	2:19.87	30.85s	29.67s
3	MOSCATO ROSE	8	26.7m	1.6m (1)	6.2m (1)	2:20.32	30.99s	30.27s
4	AKICITA	9	40.7m	17.4m (0)	24.2m (0)	2:21.38	31.14s	29.98s









Gross Time: 2:18.30 MileRate: 2:05.00 First Otr: 31.80s Second Otr: 33.50s Third Otr: 31.50s Fourth Qtr: 28.80s LeadTime: 12.70s

DATA TABLE: 800 / 400 Posi's are position from leader and (how wide the horse was at that position)

No	Horse	Plc	Mar	800 Posi	400 Posi	Time	3rd Qtr	4th Qt
6	INTO THE FUTURE	1	0.0m	0.0m (0)	0.0m (0)	2:18.30	31.50s	28.80s
3	FILLMYPOCKET	2	4.0m	13.0m (0)	6.4m (1)	2:18.60	31.00s	28.63s
1	CHEVRONS GOLD	3	22.7m	8.6m (0)	11.4m (0)	2:20.02	31.75s	29.61s
2	FINAL PRINT	4	37.1m	4.0m (0)	5.8m (0)	2:21.10	31.74s	31.04s
5	WORLD COMBINATION	5	42.3m	17.8m (0)	20.8m (0)	2:21.50	31.80s	30.34s

Finish Position and metres gained

First Arrow shows distance gain/loss from 2nd Qtr to 3rd Qtr, Second Arrow shows distance gain/loss from 3rd Qtr to Finish

Blue arrow indicates best gain in these quarters.

