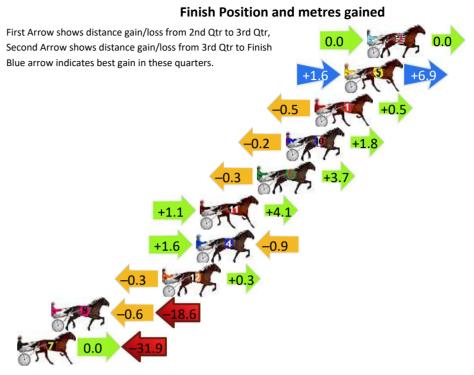

Gross Time: 2:39.30 MileRate: 2:00.40 LeadTime: 39.10s First Qtr: 32.20s Second Qtr: 30.10s Third Qtr: 29.00s Fourth Qtr: 28.90s

	Horse	Plc			400 Posi		3rd Qtr	
2	DUTY BOUND	1	0.0m	0.0m (0)	0.0m (0)	2:39.30	29.00s	28.90s
5	MEGA MACH	2	1.8m	10.3m (1)	8.7m (2)	2:39.44	28.88s	28.41s
1	WALL STREET GIRL	3	4.2m	4.2m (0)	4.7m (0)	2:39.62	29.04s	28.88s
10	GOV STARZZZ	4	6.5m	8.1m (0)	8.3m (0)	2:39.79	29.02s	28.79s
6	JUSTLIKE TURBO	5	8.8m	12.2m (0)	12.5m (0)	2:39.97	29.02s	28.67s
11	THOMSON BAY	6	13.4m	18.6m (1)	17.5m (1)	2:40.32	28.92s	28.65s
4	BEE JAYS BOY	7	13.7m	14.4m (1)	12.8m (1)	2:40.34	28.88s	29.02s
12	YOU FLY WITH ME	8	16.4m	16.4m (0)	16.7m (0)	2:40.54	29.02s	28.94s
8	RICHIE REACTOR	9	25.3m	6.1m (1)	6.7m (1)	2:41.22	29.04s	30.33s
7	TUX AND TAILS	10	33.9m	2.0m (1)	2.0m (1)	2:41.87	29.00s	31.33s










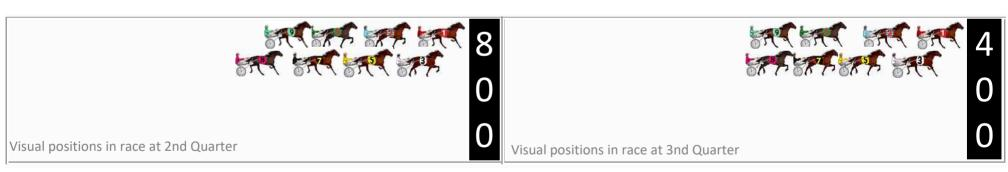
## Gloucester Park Race 2 Distance 2130m

## Friday, 3 May 2024

Gross Time: 2:33.40 MileRate: 1:55.90 LeadTime: 37.20s First Qtr: 30.00s Second Qtr: 29.80s Third Qtr: 28.20s Fourth Qtr: 28.20s

	Horse	Plc	Mar		400 Posi		3rd Qtr	
5	LUSAKA	1	0.0m	6.0m (1)	6.3m (1)	2:33.40	28.22s	27.76s
2	VANDERBILT	2	1.9m	4.3m (0)	4.3m (0)	2:33.54	28.20s	28.04s
1	FRANCO ECUADOR	3	8.3m	0.0m (0)	0.0m (0)	2:34.02	28.20s	28.82s
6	MACHLANI	4	9.5m	8.6m (0)	9.4m (0)	2:34.10	28.26s	28.24s
7	CLASSIC CHOICE	5	11.2m	10.0m (1)	10.0m (1)	2:34.23	28.20s	28.33s
9	CARRERA MACH	6	12.7m	12.3m (0)	13.4m (0)	2:34.34	28.28s	28.20s
8	DOMINUS FACTUM	7	13.1m	14.6m (1)	13.7m (1)	2:34.37	28.14s	28.21s
3	ARMA XFACTOR	8	15.8m	1.7m (1)	2.0m (1)	2:34.57	28.22s	29.23s









Gross Time: 2:36.10 MileRate: 1:58.00 LeadTime: 37.80s First Qtr: 30.90s Second Qtr: 31.00s Third Qtr: 28.80s Fourth Qtr: 27.60s

DATA TABLE: 800 / 400 Posi's are position from leader and (how wide the horse was at that position)

	Horse	Plc			400 Posi		3rd Qtr	
5	ROCKANDROLLARTIS T	1	0.0m	0.0m (0)	0.0m (0)	2:36.10	28.80s	27.60s
7	ROCKMYSTER	2	1.7m	18.4m (1)	4.6m (2)	2:36.22	27.80s	27.40s
1	ONESMARTFELLA	3	4.0m	5.0m (0)	4.9m (0)	2:36.39	28.78s	27.55s
4	FEELING ACES	3	4.0m	5.3m (1)	6.3m (1)	2:36.39	28.86s	27.45s
10	JOEY JAMES	5	8.2m	8.9m (0)	9.1m (0)	2:36.70	28.80s	27.56s
9	ALTA RHETT	6	13.9m	22.6m (1)	9.8m (2)	2:37.11	27.86s	27.93s
11	FASTER THAN DAD	7	14.8m	13.1m (0)	13.7m (0)	2:37.17	28.82s	27.71s
12	LOUCID DREAMS	8	15.0m	1.4m (1)	2.3m (1)	2:37.19	28.86s	28.53s
3	RUPERT OF LINCOLN	9	15.1m	9.8m (1)	11.2m (1)	2:37.20	28.88s	27.91s
2	ROCK ME OVER	10	19.2m	17.6m (0)	18.3m (0)	2:37.49	28.82s	27.71s
6	FRANCO WESTERN	11	20.3m	14.3m (1)	15.2m (1)	2:37.57	28.84s	28.01s
8	ACUTO	12	22.7m	22.1m (0)	22.3m (0)	2:37.75	28.78s	27.69s

## Finish Position and metres gained





Visual positions in race at 3nd Quarter

STATE OF SALES





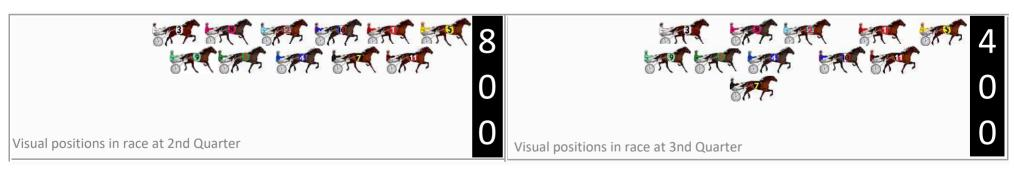
RISE Digital, Harness Racing Australia nor the provider accepts any responsibility for the completeness or accuracy of any of the information contained herein, and makes no representations about its suitability for any particular purpose. Users should make their own judgements about those matters and/or seek independent advice. You assume all risks associated with use of data provided on this page

Gross Time: 2:33.70 MileRate: 1:56.10 LeadTime: 37.10s First Qtr: 30.60s Second Qtr: 29.80s Third Qtr: 28.40s Fourth Qtr: 27.80s

DATA TABLE: 800 / 400 Posi's are position from leader and (how wide the horse was at that position)

D7 (1	TA TABLE: 800 / 400 Posi's a Horse	Plc	Mar	800 Posi	400 Posi		3rd Qtr	
5	AARDIEBYTHESEASID E	1	0.0m	0.0m (0)	0.0m (0)	2:33.70	28.40s	27.80s
10	ACHARNE GIRL	2	5.4m	8.5m (0)	8.1m (1)	2:34.09	28.36s	27.63s
11	NULLARBOR NAVAJO	3	8.2m	2.8m (1)	4.0m (1)	2:34.30	28.48s	28.12s
1	LET IT LINGA	4	22.1m	4.3m (0)	4.9m (0)	2:35.32	28.44s	29.08s
2	VALHALLA MISS	5	22.2m	12.8m (0)	10.9m (0)	2:35.32	28.26s	28.66s
8	MADDY ROCKS	6	26.3m	17.3m (0)	15.2m (0)	2:35.62	28.24s	28.66s
4	CHAMBRAY	7	26.6m	11.6m (1)	13.8m (1)	2:35.64	28.54s	28.78s
6	FLAMETREE	8	27.7m	16.2m (1)	18.1m (1)	2:35.73	28.52s	28.56s
3	ROCKIN THE TREND	9	31.3m	21.5m (0)	20.9m (0)	2:35.99	28.34s	28.63s
7	SIMPLY SHAZ	10	33.8m	7.1m (1)	15.2m (2)	2:36.17	28.96s	29.21s
9	DONTBESILLYCHILLI	11	33.8m	20.1m (1)	22.1m (1)	2:36.17	28.52s	28.73s

## Finish Position and metres gained First Arrow shows distance gain/loss from 2nd Qtr to 3rd Qtr, Second Arrow shows distance gain/loss from 3rd Qtr to Finish Blue arrow indicates best gain in these quarters. -0.6 -17.2 +1.9 -1.3 -2.2 -12.8 -1.9 -9.6 +0.6 -10.4 -8.1 -18.6 -2.0 -11.7



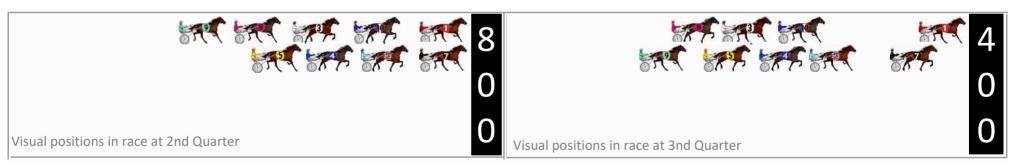




Gross Time: 2:31.30 MileRate: 1:54.30 LeadTime: 36.80s First Qtr: 29.60s Second Qtr: 28.00s Third Qtr: 27.50s Fourth Qtr: 29.40s

	Horse	Plc			400 Posi		3rd Qtr	
7	MISTER SMARTEE	1	0.0m	0.0m (1)	2.3m (1)	2:31.30	27.66s	29.24s
4	ALCOPONY	2	1.9m	9.1m (1)	12.8m (1)	2:31.45	27.78s	28.64s
3	HALE SAINT LOUIE	3	2.3m	10.2m (0)	15.8m (0)	2:31.48	27.92s	28.46s
5	SKYLOU	4	4.0m	13.5m (1)	17.3m (1)	2:31.61	27.80s	28.49s
2	IM THE BLACK FLASH	5	5.1m	4.7m (1)	8.8m (1)	2:31.69	27.80s	29.17s
1	SKYLORD	6	6.4m	0.0m (0)	0.0m (0)	2:31.79	27.50s	29.89s
8	THE MIKI TAKER	7	11.6m	14.9m (0)	19.8m (0)	2:32.19	27.88s	28.89s
9	STORM THE BEACH	8	12.8m	19.3m (0)	22.4m (1)	2:32.29	27.76s	28.80s
10	HEEZ GOOD AS GOLD	9	36.9m	5.3m (0)	11.3m (0)	2:34.14	27.94s	31.44s

Finish Position and metres gained
First Arrow shows distance gain/loss from 2nd Qtr to 3rd Qtr, Second Arrow shows distance gain/loss from 3rd Qtr to Finish  -2.3 +2.3
Blue arrow indicates best gain in these quarters.  +10.9
<del>-5.6</del> +13.5
<del>-3.8</del> +13.3
-4.1 +3.7
0.0 -6.4
<del>-4.9</del> +8.2
<del>-3.1</del> +9.6
<del>-6.0</del> <del>-25.6</del>







## Gloucester Park Race 6 Distance 2536m

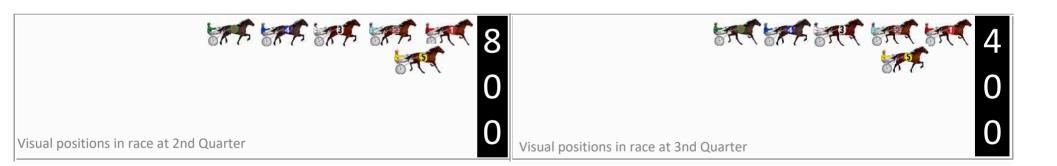
## Friday, 3 May 2024

Gross Time: 3:07.00 MileRate: 1:58.70 LeadTime: 70.70s First Qtr: 30.40s Second Qtr: 29.80s Third Qtr: 28.60s Fourth Qtr: 27.50s

DATA TABLE: 800 / 400 Posi's are position from leader and (how wide the horse was at that position)

No	Horse	Plc	Mar	800 Posi	400 Posi	Time	3rd Qtr	4th Qt
2	JUMPINGJACKMAC	1	0.0m	4.5m (0)	4.3m (0)	3:07.00	28.58s	27.20s
1	STEEL THE SHOW	2	2.2m	0.0m (0)	0.0m (0)	3:07.16	28.60s	27.66s
3	TO FAST TO SERIOUS	3	9.8m	9.0m (0)	8.9m (0)	3:07.71	28.58s	27.59s
6	HAMPTON BANNER	4	14.3m	17.5m (0)	16.9m (0)	3:08.03	28.54s	27.35s
4	JASPERVELLABEACH	5	17.0m	13.2m (0)	12.9m (0)	3:08.23	28.56s	27.83s
5	WHILE THEY PRAY	6	20.9m	2.5m (1)	3.5m (1)	3:08.51	28.66s	28.77s

## Finish Position and metres gained First Arrow shows distance gain/loss from 2nd Qtr to 3rd Qtr, Second Arrow shows distance gain/loss from 3rd Qtr to Finish Blue arrow indicates best gain in these quarters. 10.0 1








Gross Time: 3:08.80 MileRate: 2:00.90 LeadTime: 70.00s First Qtr: 31.40s Second Qtr: 29.50s Third Qtr: 28.80s Fourth Qtr: 29.10s

DATA TABLE: 800 / 400 Posi's are position from leader and (how wide the horse was at that position)

	Horse	Plc			400 Posi		3rd Qtr	
10	CARANA	1	0.0m	8.7m (1)	10.0m (1)	3:08.80	28.90s	28.38s
2	JILL MACH	2	2.5m	1.1m (0)	0.0m (0)	3:08.99	28.72s	29.29s
8	DEEORSE	3	2.6m	5.3m (0)	5.0m (0)	3:09.00	28.78s	28.94s
9	YANKEE LINCOLN	4	8.2m	9.5m (0)	9.2m (0)	3:09.43	28.78s	29.07s
11	ELDAYTONA	5	8.7m	12.6m (1)	13.9m (1)	3:09.46	28.90s	28.76s
7	TWOBOB CRACKER	6	12.5m	21.2m (0)	21.5m (0)	3:09.75	28.83s	28.50s
3	FRANKIE J HOLDEN	7	14.6m	0.0m (1)	2.5m (1)	3:09.91	28.98s	30.03s
5	CALL TO ARMS	8	15.1m	13.7m (0)	13.3m (0)	3:09.95	28.78s	29.29s
4	MINOR CATASTROPHE	9	16.7m	4.5m (1)	6.4m (1)	3:10.07	28.94s	29.91s
6	BREWERY LANE	10	24.1m	19.3m (1)	19.5m (1)	3:10.64	28.82s	29.54s
1	MY LITTLE BIG MAN	11	29.4m	17.3m (0)	17.8m (0)	3:11.04	28.84s	30.06s

# Finish Position and metres gained First Arrow shows distance gain/loss from 2nd Qtr to 3rd Qtr, Second Arrow shows distance gain/loss from 3rd Qtr to Finish Blue arrow indicates best gain in these quarters. +1.1 -2.5 +0.3 +1.0 -1.3 +1.0 -2.5 +0.3 +1.0 -1.3 +2.4 +0.4 -1.3 +1.0 -1.3 -







## Gloucester Park Race 8 Distance 2130m

## Friday, 3 May 2024

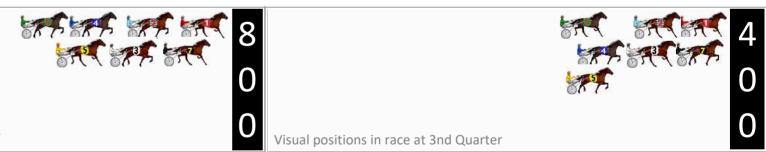
Gross Time: 2:35.10 MileRate: 1:57.20 LeadTime: 37.90s First Qtr: 30.10s Second Qtr: 29.90s Third Qtr: 28.20s Fourth Qtr: 29.00s

DATA TABLE: 800 / 400 Posi's are position from leader and (how wide the horse was at that position)

No	Horse	Plc	Mar	800 Posi	400 Posi	Time	3rd Qtr	4th Qt
1	POST GAME	1	0.0m	0.0m (0)	0.0m (0)	2:35.10	28.20s	29.00s
7	HES NEVER BEEN BETA	1	0.0m	1.4m (1)	0.3m (1)	2:35.10	28.12s	28.98s
3	LUCAPELO	3	1.5m	5.7m (1)	4.3m (1)	2:35.21	28.10s	28.81s
5	ADVANTAGE	4	2.4m	10.0m (1)	9.1m (2)	2:35.28	28.14s	28.54s
6	BELLEZZA NERA	5	4.2m	12.8m (0)	9.6m (0)	2:35.42	27.98s	28.64s
2	HES A COOL MACH	6	4.2m	4.3m (0)	3.7m (0)	2:35.42	28.16s	29.06s
4	PER ARDUA AD ASTRA	7	5.4m	8.9m (0)	8.2m (1)	2:35.51	28.16s	28.83s

## Finish Position and metres gained





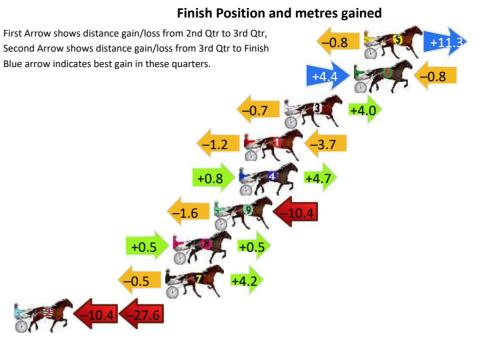
Visual positions in race at 2nd Quarter






Gross Time: 2:04.80 MileRate: 1:56.10 LeadTime: 7.80s First Qtr: 27.90s Second Qtr: 29.10s Third Qtr: 29.60s Fourth Qtr: 30.40s

	Horse	Plc	Mar	800 Posi	400 Posi	Time	3rd Qtr	4th Qt
5	BEYOND BLING	1	0.0m	10.5m (1)	11.3m (2)	2:04.80	29.68s	29.56s
6	EVE CROCKER	2	0.8m	4.4m (1)	0.0m (1)	2:04.86	29.28s	30.46s
3	ISAIDBOO	3	6.4m	9.7m (0)	10.4m (0)	2:05.31	29.68s	30.13s
1	BALTIC ACE	4	9.6m	4.7m (0)	5.9m (0)	2:05.56	29.70s	30.73s
4	PETER ROMEO	5	10.0m	15.5m (0)	14.7m (0)	2:05.60	29.58s	30.10s
9	CLASSNSMART	6	12.0m	0.0m (0)	1.6m (0)	2:05.75	29.72s	31.24s
8	THE BATMOBILE	7	15.3m	16.3m (1)	15.8m (1)	2:06.02	29.60s	30.44s
7	LETS ROCK TONIGHT	8	15.9m	19.6m (0)	20.1m (0)	2:06.07	29.68s	30.17s
2	ROCKIN RUFUS	9	38.6m	0.6m (1)	11.0m (1)	2:07.87	30.38s	32.65s









## Gloucester Park Race 10 Distance 1730m

## Friday, 3 May 2024

Gross Time: 2:04.60 MileRate: 1:55.90 LeadTime: 7.80s First Qtr: 28.90s Second Qtr: 29.80s Third Qtr: 29.00s Fourth Qtr: 29.10s

	Horse	Plc		800 Posi	400 Posi		3rd Qtr	
2	MISS HEPBURN	1	0.0m	0.3m (0)	0.0m (0)	2:04.60	28.98s	29.10s
4	SUGAR DELIGHT	2	1.6m	8.1m (1)	15.0m (1)	2:04.72	29.50s	28.14s
6	LENORA JANE	3	5.5m	12.2m (1)	5.1m (2)	2:05.02	28.48s	29.16s
7	BAZAAR PACKAGE	4	8.8m	16.4m (0)	12.0m (2)	2:05.27	28.68s	28.91s
8	XCEPTIONAL ARMA	5	16.4m	0.0m (1)	4.7m (1)	2:05.85	29.34s	30.01s
1	DIAMOND WORLD	6	16.7m	4.4m (0)	5.8m (0)	2:05.87	29.10s	29.95s
5	TAXI IT IS	7	20.1m	8.9m (0)	10.3m (0)	2:06.13	29.10s	29.89s
3	RELATIVELY ARMA	8	52.1m	4.2m (1)	10.0m (1)	2:08.58	29.42s	32.36s

