#### Gloucester Park Race 1 Distance 2130m

# Friday, 11 February 2022

Gross Time: 2:33.80	MileR	ate: 1:56	5.20	LeadTir	ne:	36.60s	Firs	t Qtr: 29.70s	Second Qtr: 3	0.20s	Third Qtr: 28.10s	Fourth Qtr: 29.20s
No Horse	Plc	Margin	Time	800Time	(W)	400 Time	(W)			Finish P	osition and metres a	gained from 800m
1 ZAZU	1	0.0m	2:33.80	57.30s	(0)	29.20s	(0)					0.0
10 PRADASON	2	3.0m	2:34.03	57.19s	(0)	29.11s	(0)				i i	+1.9
9 ORLANDO BLUE	3	6.2m	2:34.27	56.45s	(0)	28.25s	(0)				\$5°	+12.7
2 IAMTHEFIRECRACKER	4	8.4m	2:34.44	57.62s	(1)	29.34s	(1)			-3.	8	
12 STAR OF WILLOUGHBY	5	11.2m	2:34.66	57.54s	(1)	29.15s	(2)		-	-2.3	ST.	
11 TEXAS TARA	6	11.8m	2:34.70	57.54s	(0)	29.46s	(0)		-2	2.3	F	
7 TALKS UP A STORM	7	12.1m	2:34.73	57.81s	(2)	29.50s	(2)		-6.1		A.C.	
3 CORDERO	8			56.85s		28.51s	(0)	4	8	7(3	+8.0	
5 MAKE IT HAPPEN	9			58.74s		30.46s		-18.7	S.F.			
4 CAULONIA ARTY	10			58.01s				-8.0	ST.			
6 PALATINO	11			58.25s		29.95s		11.2	(4			
8 MASTER LEIGHTON	12	32.5m	2:36.29	59.65s	(2)	31.34s	(2)	ST( -		-30	).5	







Home of Australian Harness Sectionals
PJ Harness Analyser Daily Raw Data directly to your inbox
All Victorian Racing added as of 17 January 2022
www.pjdata.com.au admin@pjdata.com.au www.facebook.com/PJHarnessRacing



## Gloucester Park Race 2 Distance 2130m

# Friday, 11 February 2022


Gross Time: 2:34.00	MileR	ate: 1:56	30	LeadTin	Je.	38.10s	First Qtr:	30 50s	Second Qtr: 29.80	Os Third Qtr: 28.40s	Fourth Qtr: 27.20s
01033 Time: 2.34.00	IVIIICI	atc. 1.50	.50	Leadin	ю.	30.103	THIST QUI.	30.303	300011d Qtr. 25.00	75 Tillia Qti 20.403	1001til Qti. 27.203
No Horse	Plc	Margin	Time	800Time	(W)	400 Time	(W)		Fini	sh Position and metres	gained from 800m
2 GAMBIT	1	0.0m	2:34.00	55.60s	(0)	27.20s	(0)				0.0
1 ARMA EINSTEIN	2	7.1m	2:34.51	55.75s	(0)	27.37s	(0)			-2.0	
4 VALENTINES BROOK	3	8.4m	2:34.60	55.72s	(1)	27.41s	(2)			-1.6	
10 BATAVIA ON FIRE	4	9.9m	2:34.71	55.69s	(0)	27.27s	(0)		-:	1.1	
6 MCARDLES GEM	5	13.0m	2:34.93	55.61s	(0)	27.19s	(0)			0.0	
8 MISTER BUSHIDO	6	21.2m	2:35.52	56.08s	(1)	27.68s	(1)	-6.5			
5 JASPERVELLABEACH	7	21.2m	2:35.52	56.36s	(1)	27.94s	(1) —10	0.4			
3 ALTA RHETT	8	23.5m	2:35.68	57.10s	(1)	28.70s	(1)	0	FE (	-20.9	
7 JESSE ALLWOOD	9	29.8m	2:36.13	56.49s	(0)	28.05s	(0)	7	-12.2		
9 ROCKNROLL WHITBY	10	39.0m	2:36.79	56.97s	(1)	28.53s	(1)	<b>P</b>	-18.9		

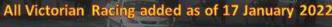




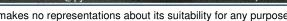


**Home of Australian Harness Sectionals** PJ Harness Analyser Daily Raw Data directly to your inbox









## Gloucester Park Race 3 Distance 2130m

# Friday, 11 February 2022

GIOGOOGOI I GII		<b>100</b>		z		<b>O</b> 111				. Oblaaly Loll
Gross Time: 2:35.70	MileR	ate: 1:57	'.60	LeadTin	ne:	38.00s	First Qtr: 30.60s	Second Qtr: 30.80s	Third Qtr: 27.80s	Fourth Qtr: 28.50s
No Horse	Plc	Margin	Time	800Time	(W)	400 Time	(W)	Finish	Position and metres g	ained from 800m
3 SANGUE REALE	1	0.0m	2:35.70	56.30s	(0)	28.50s	(0)			0.0
1 MACHS GOLD	2	4.9m	2:36.07	56.37s	(0)	28.57s	(0)		-0.5	•
2 SOKYS BIGBULLET	3	9.2m	2:36.39	56.39s	(0)	28.63s	(0)	-0	5	
6 CLASSIC CHOICE	4	11.4m	2:36.55	57.05s	(1)	29.17s	(1)	-9.9	SACT CONTRACTOR	
4 BETTORSTARTDREAMIN	1 5	11.8m	2:36.58	56.78s	(1)	28.78s	(1)	-6.0	ST.	
8 C C CHEVRON	6	12.6m	2:36.64	56.30s	(0)	28.60s	(0)	<b>&amp;</b>	+1.0	
7 AL GUERRERO	7	13.1m	2:36.68	56.30s	(1)	28.53s	(2)	0	+1.1	
5 CAPTAIN PROUD	8	14.4m	2:36.78	56.68s	(1)	28.91s	(2)	-4.3	•	
9 MIRRAGON	9	15.9m	2:36.89	56.21s	(1)	28.81s	(1)	55° (	+2.6	







**Home of Australian Harness Sectionals** PJ Harness Analyser Daily Raw Data directly to your inbox



All Victorian Racing added as of 17 January 2022 www.pjdata.com.au admin@pjdata.com.au www.facebook.com/PJHarnessRacing



## Gloucester Park Race 4 Distance 2130m

# Friday, 11 February 2022

Gross Time: 2:36.30	MileR	ate: 1:58	3.10	LeadTir	ne:	37.30s	First Qtr: 31.20s	Second Qtr: 29.90s	Third Qtr: 29.00s	Fourth Qtr: 28.90s
No Horse	Plc	Margin	Time	800Time	(W)	400 Time	(W)	Finish	Position and metres	gained from 800m
9 SAVVY BROMAC	1	0.0m	2:36.30	57.90s	(0)	28.90s	(0)			0.0
8 MY PRAYER	2	1.2m	2:36.39	57.51s	(2)	28.84s	(2)			+5.5
10 BLISSFULLABBEY	3	8.3m	2:36.93	57.91s	(0)	28.87s	(0)		+	0.3
1TAKING THE MIKI	4	8.6m	2:36.95	58.23s	(0)	29.19s	(0)	-4	.2	
7 MISS LIMELIGHT	5	9.0m	2:36.98	58.46s	(1)	29.46s	(1)	-7.3		
2 LIBBA RACY	6	11.7m	2:37.19	57.75s	(1)	28.77s	(1)		+2.7	
11 ALY SHAR	7	13.4m	2:37.32	57.98s	(0)	28.96s	(0)	-0.4	FUT	
12 SHEEZ OUR HOPE	8	13.7m	2:37.34	57.62s	(1)	28.52s	(1)	· ***	+4.6	
6 BETTOR BEACH BELLE	9	13.9m	2:37.35	58.51s	(1)	29.51s	(1)	-7.8		
4 ALL THE BELLS	10	14.8m	2:37.42	58.30s	(1)	29.30s	(1)	-4.8	•	
3 BETTYS LASS	11	15.0m	2:37.44	57.74s	(0)	28.76s	(0)		+3.0	
5 MY SWEET DEAL	12	16.8m	2:37.57	57.57s	(0)	28.57s	(0)		+5.4	








**Home of Australian Harness Sectionals** PJ Harness Analyser Daily Raw Data directly to your inbox All Victorian Racing added as of 17 January 2022





## Gloucester Park Race 5 Distance 2536m

# Friday, 11 February 2022

Gross Time: 3:06.30	MileRate: 1:58.20	LeadTime: 69.60s	First Qtr: 30.70s	Second Qtr: 30.70s Third Qtr: 28.20s Fourth Qtr: 27.10s
No Horse	Plc Margin Tir	e 800Time (W) 400 Tir	ne (W)	Finish Position and metres gained from 800m
2 MINSTREL	1 0.0m 3:06	30 55.30s (0) 27.10	Os (0)	0.0
1 ROMAN ART	2 4.0m 3:06	59 55.29s (0) 27.09	9s (0)	+0.3
9 GOLDEN STATE	3 6.1m 3:06	74 54.52s (0) 26.28	Bs (0)	+11.3
11 HAMPTON BANNER	4 6.2m 3:06	74 55.08s (1) 26.86	6s (1)	+3.2
5 PATRONUS STAR	5 7.8m 3:06	86 54.92s (1) 26.70	Os (1)	+5.6
4 HEEZ OUR PERSEUS	6 8.0m 3:06	87 55.51s (1) 27.24	4s (1)	-2.9
7 GALACTIC STAR	7 10.5m 3:07	05 55.13s (0) 26.89	9s (0)	+2.6
8 BLETCHLEY PARK	8 15.9m 3:07	43 55.19s (1) 26.99	9s (1)	+1.8
3 BABYFACE ADDA	9 18.5m 3:07	62 55.08s (0) 26.78	Bs (0)	+3.5
10 VULTAN TIN	10 18.6m 3:07	63 56.03s (0) 27.7	7s (0) —10.0	
12 DIEGO	11 23.7m 3:07	99 56.93s (1) 28.65	5s (1)	-22.8







**Home of Australian Harness Sectionals** PJ Harness Analyser Daily Raw Data directly to your inbox All Victorian Racing added as of 17 January 2022



#### Gloucester Park Race 6 Distance 2130m

# Friday, 11 February 2022

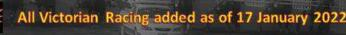
Gross Time: 2:36.20	MileR	ate: 1:58	.00	LeadTin	ne:	37.60s	First Qtr: 31.80s	Second Qtr: 30.20s	Third Qtr: 28.40s	Fourth Qtr: 28.20s
No Horse	Plc	Margin	Time	800Time	(W)	400 Time	(W)	Finish	Position and metres g	ained from 800m
1 HAS NO FEAR	1	0.0m	2:36.20	56.54s	(0)	28.20s	(0)			+0.9
4 DISCO UNDER FIRE	2	5.2m	2:36.59	56.31s	(0)	27.95s	(0)			+4.4
9 VESPA	3	5.8m	2:36.63	56.75s	(1)	28.21s	(1)		-1.8	,
2 BILLY MACK	4	7.4m	2:36.75	56.75s	(0)	28.41s	(0)		-1.7	
8 BEE SEVENTEEN	5	8.3m	2:36.82	55.94s	(0)	27.60s	(0)			+9.8
5 MATTJESTIC STAR	6	10.2m	2:36.96	56.80s	(1)	28.24s	(1)	-2.3		
7 WHOSWHOINTHEZOO	7	11.5m	2:37.05	56.51s	(0)	28.08s	(1)		+1.8	
6 THE TIGER ARMY	8	12.4m	2:37.12	56.64s	(1)	28.19s	(2)	•	+0.1	
3 CARRERA MACH	9	16.3m	2:37.41	57.81s	(1)	29.29s	(1) –16.	3		








Home of Australian Harness Sectionals
PJ Harness Analyser Daily Raw Data directly to your inbox







#### Gloucester Park Race 7 Distance 2503m

# Friday, 11 February 2022

Gross Time: 3:08.80	MileR	Rate: 2:01	L.40	LeadTir	LeadTime:		First Qtr: 30.50s	Second Qtr: 32.50s	Third Qtr: 28.90s	Fourth Qtr: 29.70s
No Horse	Plc	Margin	Time	800Time	(W)	400 Time	(W)	Finish	Position and metres	gained from 800m
3 DOC HOLLIDAY	1	0.0m	3:08.80	58.60s	(0)	29.70s	(0)			0.0
1 HES ROYAL BLUE	2	3.2m	3:09.05	58.51s	(0)	29.65s	(0)		i i	+1.5
8 CAPTURED DELIGHT	3	3.8m	3:09.10	58.46s	(1)	29.50s	(1)		07	+2.3
5 PERLEE GATES	4	7.8m	3:09.41	58.25s	(0)	29.43s	(0)			+5.6
4 MAJOR ARTIST	5	8.3m	3:09.45	58.61s	(0)	29.75s	(0)		+	0.6
2 THE VERANDAH	6	8.6m	3:09.47	59.13s	(1)	30.17s	(1)	-6.6		
10 FEELING ACES	7	8.7m	3:09.48	57.70s	(0)	28.98s	(1)			+13.3
6 DISTINGUISHED TASTE	8	9.9m	3:09.57	58.61s	(1)	29.67s	(1)		+0.7	
7 REGAL SCRIBE	9	10.1m	3:09.59	58.31s	(1)	29.39s	(1)		+4.9	)
9 HOTFOOT IT	10	14.2m	3:09.91	58.45s	(0)	29.63s	(0)	S.A.	+3.3	

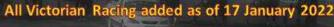






**Home of Australian Harness Sectionals** PJ Harness Analyser Daily Raw Data directly to your inbox







#### Gloucester Park Race 8 Distance 2130m

# Friday, 11 February 2022


Gross Time: 2:33.90	MileR	late: 1:56	5.30	LeadTir	ne:	36.00s	Firs	t Qtr: 28.80s	Second Qtr	: 29.90s	Third Qtr: 28.80s	Fourth Qtr: 30.40s
No Horse	Plc	Margin	Time	800Time	(W)	400 Time	(W)			Finish P	osition and metres	gained from 800m
8 SOVRANA	1	0.0m	2:33.90	58.72s	(1)	30.04s	(1)					+6.7
5 QUEENINTHECORNER	2	1.4m	2:34.01	59.31s	(0)	30.49s	(0)				-1.4	
9 WONDERFUL TO FLY	3	3.4m	2:34.17	59.33s	(1)	30.67s	(1)				-1.4	
2 PRECOCIOUS LADY	4	22.3m	2:35.67	60.65s	(0)	31.61s	(0)	17.8				
1 DIAMOND DANCE	5	22.3m	2:35.67	60.31s	(0)	31.25s	(0)	-13.1				
3 MAKE YOUR MARK	6	22.7m	2:35.71	60.03s	(0)	30.97s	(0)	-9.0				
6 FREE WHEELING	7	23.9m	2:35.80	59.78s	(0)	30.74s	(0)	-5.5	FC C			
7 DONTBESILLYCHILLI	8	37.4m	2:36.88	61.38s	(1)	32.28s	(1)	ST.		-26.2		
4 ALL ABOUT RILEY	9	88.8m	2:40.97	62.41s	(0)	33.99s	(0)	ST -	$\Phi$	-34	9	

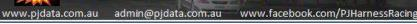






**Home of Australian Harness Sectionals** PJ Harness Analyser Daily Raw Data directly to your inbox







## Gloucester Park Race 9 Distance 2130m

# Friday, 11 February 2022

Gross Time: 2:37.70	MileRate:	1:59.20	LeadTime	: 38.70s	First Qtr: 30.80s	Second Qtr: 30.10s	Third Qtr: 28.80s F	Fourth Qtr: 29.30s
No Horse	Plc Mar	gin Time	800Time (\	V) 400 Tim	e (W)	Finish	Position and metres gain	ned from 800m
1 APOLLO ROCK	1 0.	0m 2:37.70	58.10s (	0) 29.309	5 (0)			0.0
11SWEET MADDISON	2 3.	3m 2:37.95	58.05s (	0) 29.259	5 (0)		ST.	+0.9
5 EUSTON FLYER	3 4.	1m 2:38.02	57.84s (	1) 28.829	5 (1)		85°	+4.0
6 VALBONNE	4 4.	7m 2:38.06	58.16s (	1) 29.149	5 (1)		-0.5	
8 POCKET THE CASH	5 5.	8m 2:38.15	57.13s (	1) 28.279	5 (1)			+14.0
2 MARQUISARD		2m 2:38.18			. ,		-5.9	
3 HESACHARMER		3m 2:38.26	•		. ,		+0	.8
9 BEACH START		0m 2:38.39	•		. ,		+6.9	9
4 AMERICAN ROCK		5m 2:38.58	•	•	. ,		+1.1	
7 BLUE BLAZER	10 12.	1m 2:38.63	58.17s (	1) 29.199	5 (1)	-0.1	87( A	





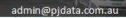


PJ Harness Analyser

**Home of Australian Harness Sectionals** Daily Raw Data directly to your inbox



All Victorian Racing added as of 17 January 2022



www.pjdata.com.au admin@pjdata.com.au www.facebook.com/PJHarnessRacing



## Gloucester Park Race 10 Distance 2130m

# Friday, 11 February 2022

Gross Time: 2:35.60	MileRate: 1:57.50	LeadTime:	35.50s	First Qtr: 31.00s	Second Qtr: 30.20s	Third Qtr: 29.00s	Fourth Qtr: 29.90s
---------------------	-------------------	-----------	--------	-------------------	--------------------	-------------------	--------------------

No Horse	Plc	Margin	Time	800Time	(W)	400 Time (	(W)	Finish Position and metres gained from 800m
5 SAMEPLACE SAMETIME	1	0.0m	2:35.60	58.42s	(1)	29.56s	(1)	+6.7
4 CROCODILE KID	2	1.5m	2:35.72	58.84s	(1)	30.02s	(1)	+1.0
7 ROCK ME OVER	3	2.7m	2:35.81	58.33s	(1)	29.43s	(1)	+8.1
2 DEEORSE	4	3.5m	2:35.87	58.23s	(0)	29.17s	(1)	+9.5
9 ALLWOODS ROCKNROL	5	5.0m	2:35.99	58.19s	(1)	29.28s	(2)	+10.3
3 LEAP OF FAITH	6	13.3m	2:36.64	59.94s	(0)	30.94s	(0)	-13.3
8 DOMINATE THE DOJO	7	24.6m	2:37.53	60.21s	(0)	31.13s	(0)	-16.0
6 QTOWN RIP ROARING	8	36.1m	2:38.43	60.45s	(0)	31.23s	(1)	-18.3
1 TELLMETOATTACK	9	84.8m	2:42.24	65.22s	(0)	35.36s	(0)	-80.4







**Home of Australian Harness Sectionals** PJ Harness Analyser Daily Raw Data directly to your inbox





