Pinjarı	ra Race	1 Dist			Mono	lay, 4 July 2022					
Gross Time: 2:43.00	MileRate: 2:0	2.80	LeadTir	ne:	41.30s	First Q	tr: 29.20s	Second Qtr:	31.20s	Third Qtr: 30.60s	Fourth Qtr: 30.70s
No Horse	Plc Margir	Time	800Time	(W)	400 Time	(W)			Finish F	Position and metres	gained from 800m
2 STAY FOCUSED	1 0.0m	2:43.00	61.30s	(0)	30.70s	(0)					0.0
1 ELISH STAR	2 3.1m	2:43.25	61.22s	(0)	30.60s	(0)				5	FTT +1.1
4 LUVAFLAIR	3 17.0m	2:44.37	60.87s	(0)	31.30s	(0)		5	M	+5.6	
6 PEACHEE	4 61.6m	2:47.95	62.18s	(0)	31.97s	(0)	ST.	-11.6		T	
5 KELL ROAD KID	5 64.7m	2:48.20	64.87s	(0)	34.04s	(0)	ST.		-47	7	
7 GOODTIME PE RABBIT	6 80.3m	2:49.45	63.99s	(0)	32.25s	(0)	SAL .		-30	6	
3 CHICAGO H	7 123.1m	2:52.89	67.63s	(0)	33.61s	(0)	M.		-83	3.1	



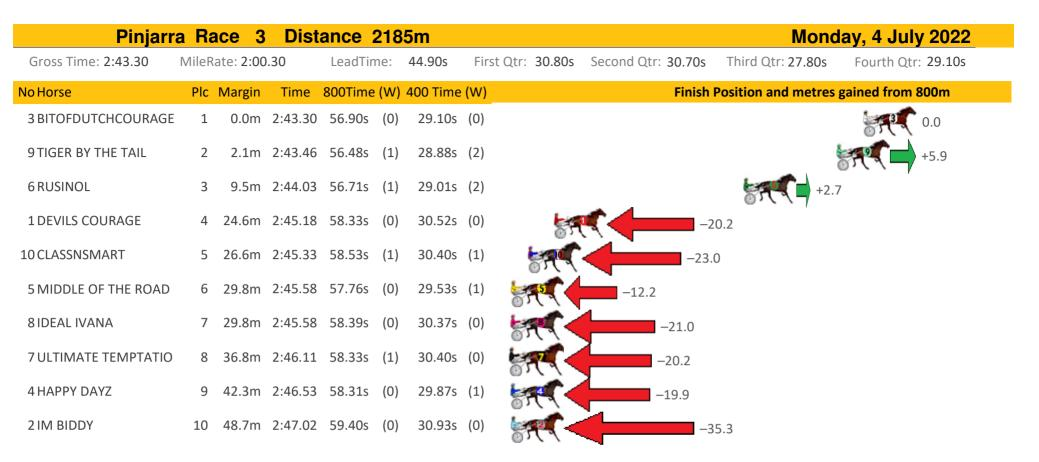
Home of PJ Harness Analyser Want to know how successful PJ Harness Analyser is? Click here for regular updates www.pjdata.com.au admin@pjdata.com.au www.facebook.com/PJHarnessRacing

Pinjar	ra Ra	ice 2	Dist	ance 2			Mond	ay, 4 July 2022			
Gross Time: 2:45.80	MileR	ate: 2:02	10	LeadTin	ne:	43.60s	First Qtr: 31.50	Second Qtr: 30.1	10s -	Third Qtr: 29.40s	Fourth Qtr: 31.20s
No Horse	Plc	Margin	Time	800Time	(W)	400 Time	(W)	Fin	nish Po	sition and metres ${}_{m{\$}}$	gained from 800m
7 YANKEEDELIGHT	1	0.0m	2:45.80	59.77s	(1)	30.42s	(2)				+11.0
2 BUSHBELLE	2	6.1m	2:46.30	61.06s	(0)	31.67s	(0)		_	6.1	
8 VERDANSK QUEEN	3	6.2m	2:46.31	59.94s	(0)	30.64s	(1)			57	+8.8
10 CUTTING ROSES	4	9.7m	2:46.59	59.75s	(1)	30.96s	(3)				+11.3
5 BILLY TO THE MAX	5	9.7m	2:46.59	60.88s	(1)	31.49s	(1)	-	-3.7	- ST.	
1 LILLYROSE	6	10.4m	2:46.65	61.05s	(0)	31.65s	(0)	-6.0	0	100 C	
9 GOLDEN MOVE	7	13.2m	2:46.88	60.07s	(0)	31.04s	(0)		R	+7.0	
4 ALLABOUTLEGS	8	13.6m	2:46.91	60.96s	(0)	31.49s	(0)	-4.8	R	(
6 MISS SUZI QUE	9	22.6m	2:47.64	62.17s	(1)	32.83s	(1)			-20.8	
3 EGYPTIAN QUEEN	10	24.1m	2:47.77	61.16s	(1)	31.75s	(2) 7.5	FPC I			



Home of PJ Harness Analyser Want to know how successful PJ Harness Analyser is? Click here for regular updates www.pjdata.com.au admin@pjdata.com.au www.facebook.com/PJHarnessRacing





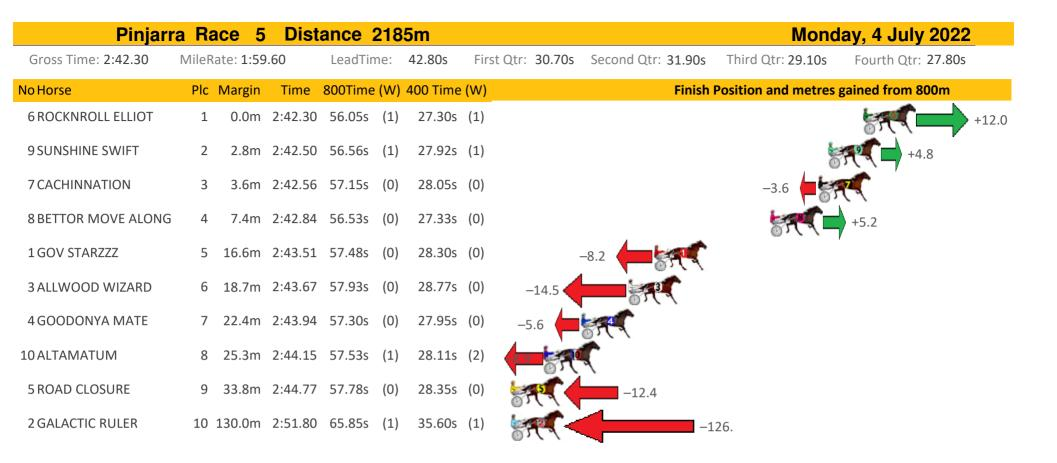


Home of PJ Harness Analyser Want to know how successful PJ Harness Analyser is? Click here for regular updates www.pjdata.com.au admin@pjdata.com.au www.facebook.com/PJHarnessRacing

Pinjarr	a Ra	ace 4	Dist	ance	<mark>218</mark>	5m					Mond	ay, 4 July 2022
Gross Time: 2:47.20	MileR	ate: 2:0 3	8.20	LeadTi	ne:	45.90s	First	t Qtr: 32.30s	Second Qtr: 31.	.50s	Third Qtr: 28.20s	Fourth Qtr: 29.30s
NoHorse	Plc	Margin	Time	800Time	e (W)	400 Time	(W)		Fi	inish Po	osition and metres	gained from 800m
10 WRITE A MELODY	1	0.0m	2:47.20	56.80s	(1)	28.46s	(1)					+9.8
6 STAR FOR ME	2	0.1m	2:47.21	56.13s	(1)	27.85s	(1)					+19.1
5 BATAVIA STREAMLINE	3	1.2m	2:47.29	56.53s	(1)	28.24s	(1)					+13.6
2 DIAMOND DANCE	4	5.9m	2:47.65	57.92s	(0)	29.73s	(0)				-5.9 🛑 🛒	
9 SISTER ACT	5	6.0m	2:47.66	57.84s	(1)	29.72s	(1)				-4.8	
12 GO WIDGIE	6	6.2m	2:47.68	57.00s	(0)	28.48s	(0)				57.	+7.0
8 OUR GLOWING STAR	7	6.5m	2:47.70	57.34s	(0)	28.83s	(0)				57.	+2.3
4 LIL DELIGHT	8	11.2m	2:48.06	57.03s	(0)	28.53s	(0)			ł	+6.6	
1 OURCARIBBEANCRUISE	E 9	15.9m	2:48.42	58.34s	(0)	29.89s	(0)	-:	11.7	.	— T	
7 SHELLNA	10	17.6m	2:48.55	57.09s	(1)	28.78s	(1)		ST.		+5.8	
3 SISTERS	11	25.3m	2:49.14	58.91s	(1)	30.60s	(1)	ST.	<	-19.7		



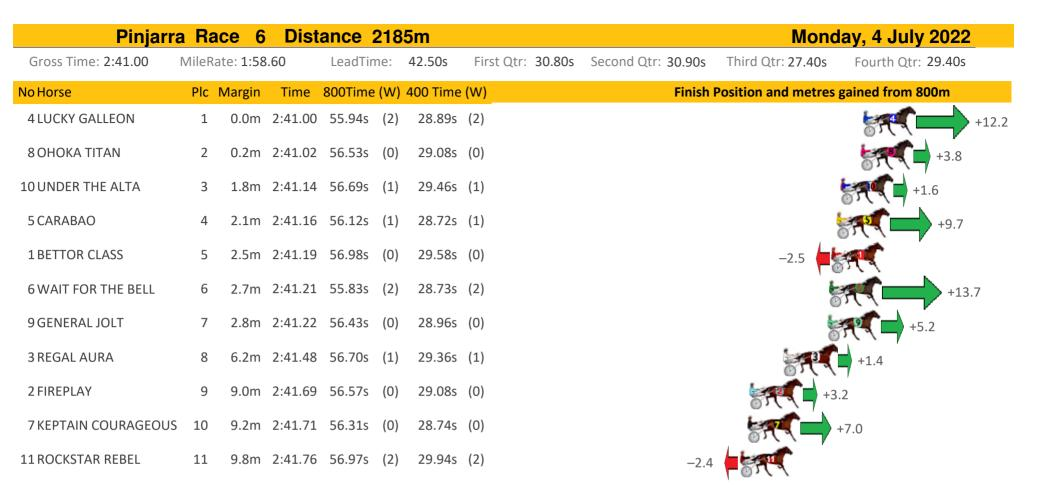
Home of PJ Harness Analyser Want to know how successful PJ Harness Analyser is? Click here for regular updates www.pjdata.com.au www.facebook.com/PJHarnessRacing





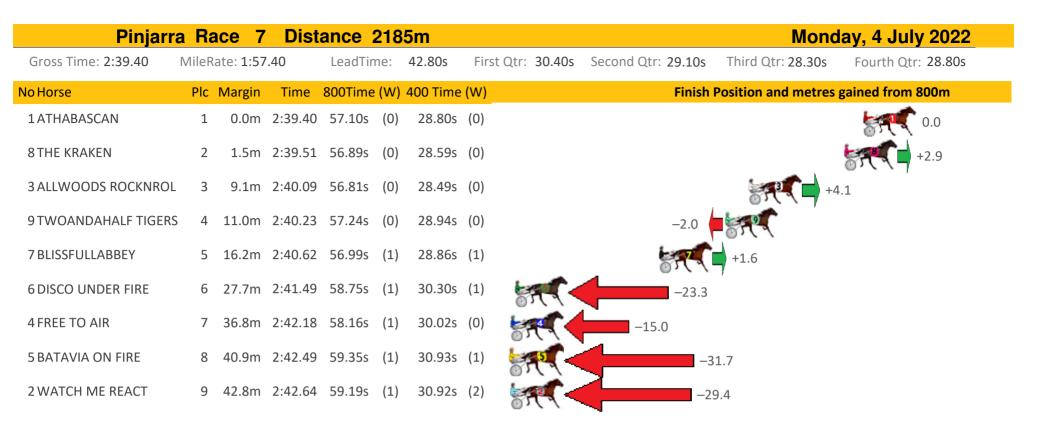
Home of PJ Harness Analyser Want to know how successful PJ Harness Analyser is Click here for regular updates www.pjdata.com.au admin@pjdata.com.au www.facebook.com/PJHarnessRacing





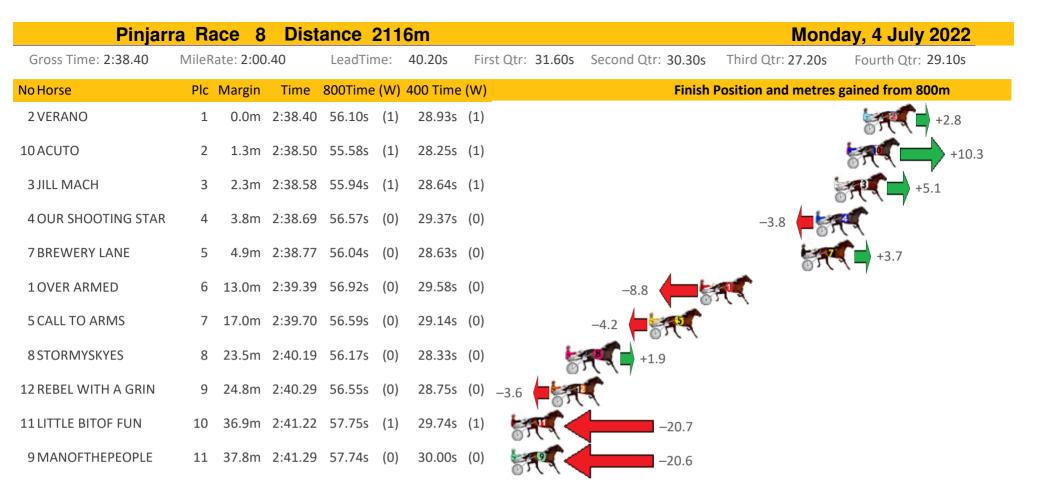


Home of PJ Harness Analyser Want to know how successful PJ Harness Analyser is? Click here for regular updates www.pjdata.com.au admin@pjdata.com.au www.facebook.com/PJHarnessRacing





Home of PJ Harness Analyser Want to know how successful PJ Harness Analyser is? Click here for regular updates www.pjdata.com.au admin@pjdata.com.au www.facebook.com/PJHarnessRacing





Home of PJ Harness Analyser Want to know how successful PJ Harness Analyser is? Click here for regular updates www.pjdata.com.au www.facebook.com/PJHarnessRacing

Pinjarr	ra Ra	ace 9	Dist			Mone	day, 4 July 2022								
Gross Time: 2:06.10	MileR	ate: 2:00).50	LeadTir	ne:	5.60s	Firs	st Qtr:	30.40s	Seco	ond Qtr:	31.40s	Third Qtr: 31.40s	Fourth Qtr: 27.30s	
No Horse	Plc	Margin	Time	800Time	(W)	400 Time	(W)					Finish F	osition and metres	gained from 800m	
1 AMAZING AMERICAN	1	0.0m	2:06.10	58.39s	(0)	27.06s	(1)							+4.2	
4 FOUR STARZZZ HAWK	2	1.2m	2:06.19	58.79s	(0)	27.38s	(0)						-1.2	- 579 C	
8 TORREVEAN VELOCE	3	3.1m	2:06.32	58.31s	(0)	26.97s	(0)						L.	+5.3	
9 ISSUES	4	24.9m	2:07.89	59.54s	(0)	27.82s	(0)	115	- 7	1				,	
7 MATA OLE LE AFA	5	26.2m	2:07.98	59.69s	(1)	27.59s	(0)		57		-1	3.6			
5 KRIPKE	6	32.4m	2:08.43	60.47s	(1)	27.95s	(3)	5	-			-24.2			
6 THE DUBLIN XPRESS	7	40.2m	2:08.99	60.33s	(0)	28.68s	(2)	67				-22.4			
2 LAST MINI MINOR	8	153.0m	2:17.10	69.57s	(1)	36.14s	(1)	3	1	÷		-14	19.		



Home of PJ Harness Analyser Want to know how successful PJ Harness Analyser is? Click here for regular updates www.pjdata.com.au admin@pjdata.com.au www.facebook.com/PJHarnessRacing