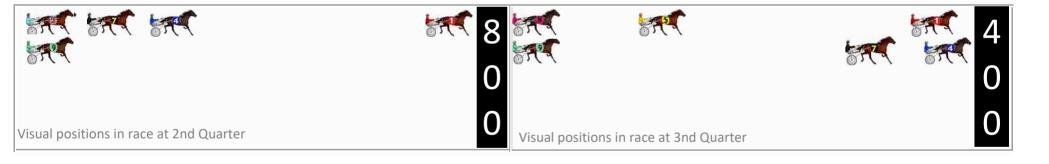
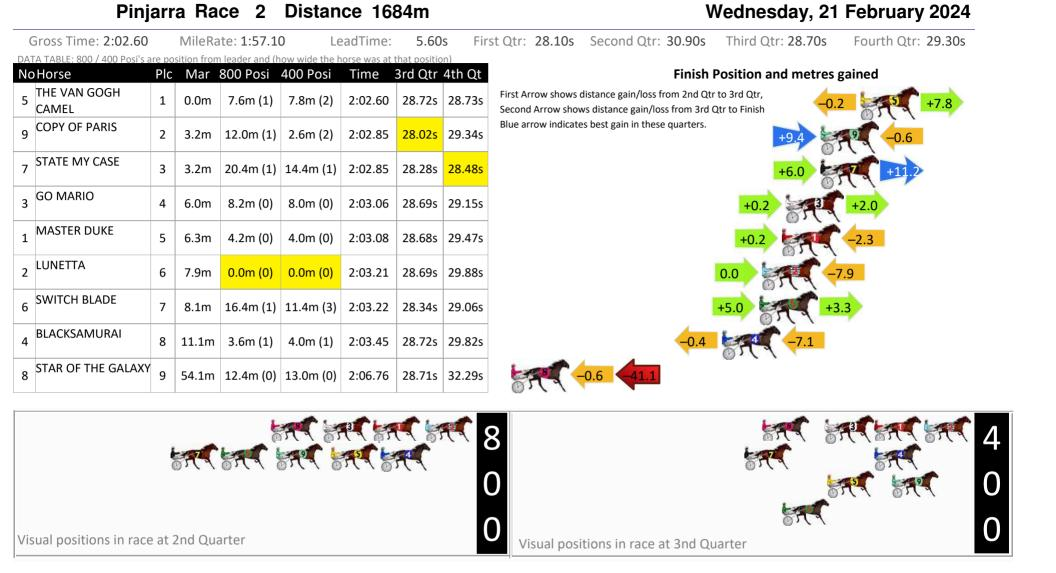
Pinjarra Race 1 Distance 2116m									Wednesday, 21 February 2024
(Gross Time: 2:42.30		MileRa	te: 2:01.7	0 Le	adTime:	39.50	s Fir	st Qtr: 30.40s Second Qtr: 30.60s Third Qtr: 31.30s Fourth Qtr: 30.50s
DA	TA TABLE: 800 / 400 Posi's . DHorse	are po Plc		n leader and (h 800 Posi	iow wide the h 400 Posi		that positic <mark>3rd Qtr</mark>		Finish Position and metres gained
4	NICKYS SON	1	0.0m	22.1m (0)	0.0m (1)	2:42.30	29.62s	30.50s	First Arrow shows distance gain/loss from 2nd Qtr to 3rd Qtr, Second Arrow shows distance gain/loss from 3rd Qtr to Finish
7	ELEGANT PEAK	2	14.0m	27.1m (0)	6.3m (1)	2:43.42	29.72s	31.14s	Blue arrow indicates best gain in these quarters. +20.8 -7.7
1	IM GAVOCHE	3	28.5m	0.0m (0)	1.1m (0)	2:44.57	31.38s	32.69s	
5	TENNERSON	4	51.6m	33.4m (0)	22.9m (0)	2:46.42	30.52s	32.86s	+10.5 -28.7
6	GRAND MAJESTIC BELLS	5	90.1m	61.3m (0)	59.9m (0)	2:49.49	31.24s	33.09s	+1.4 -30.2
8	SKY EAGLE	6	96.7m	54.7m (0)	63.8m (0)	2:50.02	32.04s	33.32s	-9.1 -32.9
9	STAY FOCUSED	7	103.8m	67.3m (1)	69.0m (1)	2:50.59	31.48s	33.49s	
2	THE HONOURS	8	156.6m	88.9m (0)	104.2m (0)	2:54.80	32.54s	35.00s	-15.3 -52.4

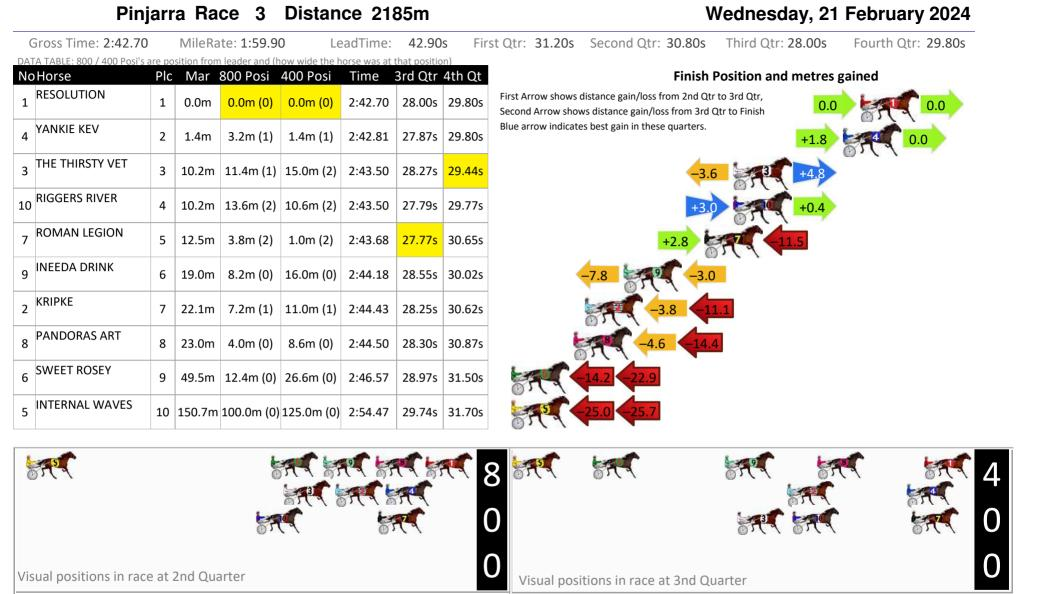






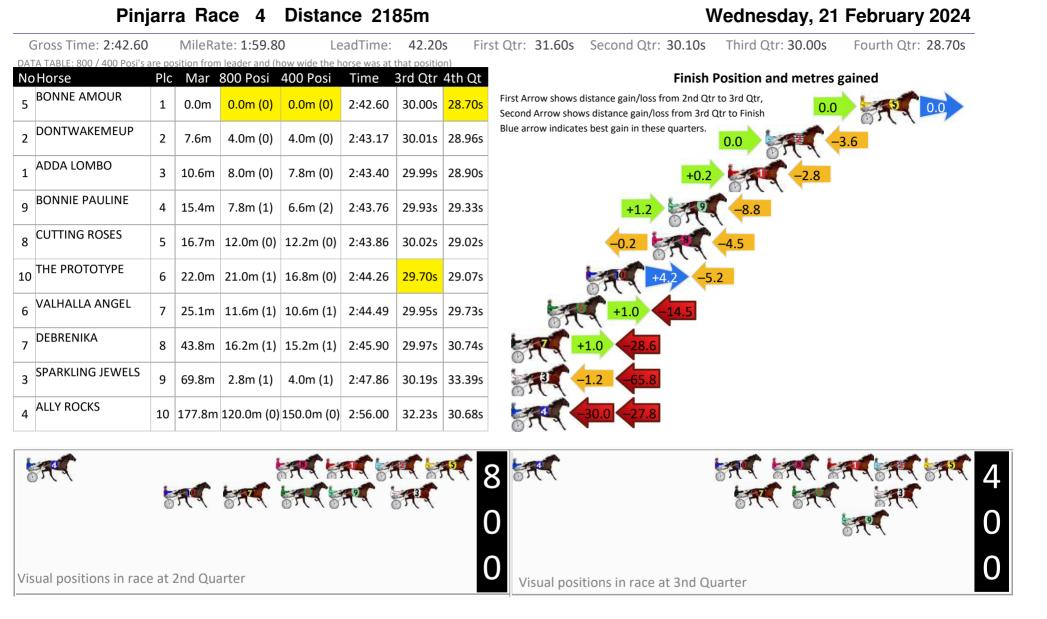






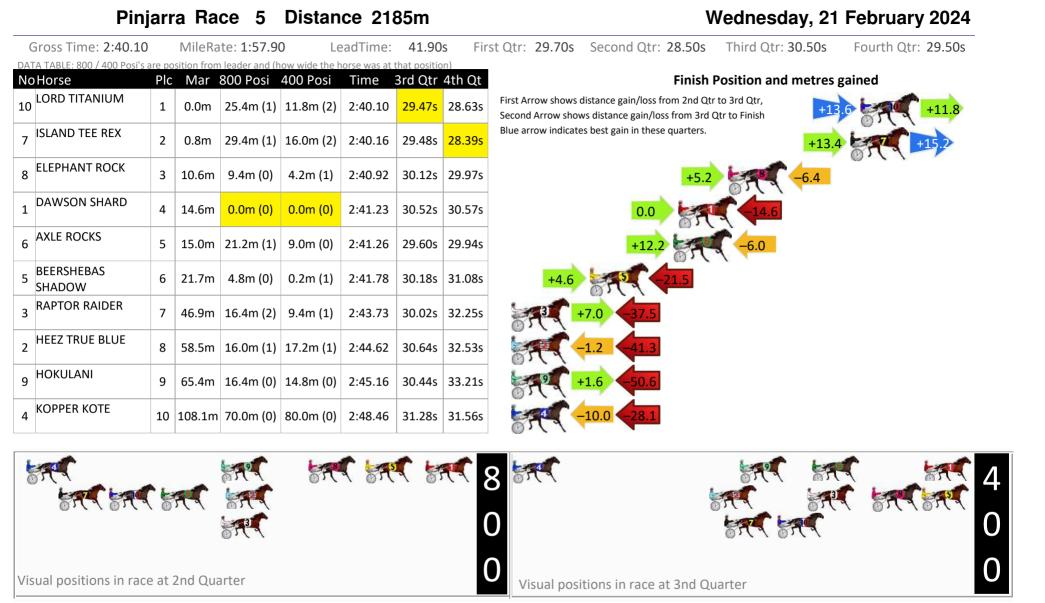








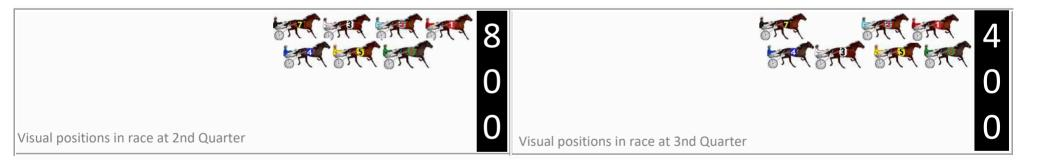








First Qtr: 30.40s Second Qtr: 28.90s Gross Time: 2:39.20 MileRate: 1:57.30 Third Qtr: 28.70s Fourth Qtr: 28.80s LeadTime: 42.40s DATA TABLE: 800 / 400 Posi's are position from leader and (how wide the horse was at that position) NoHorse Plc Mar 800 Posi 400 Posi Time 3rd Qtr 4th Qt **Finish Position and metres gained** THE WATCH MAKER First Arrow shows distance gain/loss from 2nd Qtr to 3rd Qtr. 6 1 0.0m (1) 2:39.20 28.46s 28.80s 0.0m 3.4m (1) 0.0 Second Arrow shows distance gain/loss from 3rd Qtr to Finish Blue arrow indicates best gain in these quarters. ALL AUSSIE MACH 2 2 0.1m 4.0m (0) 5.0m (0) 2:39.21 28.77s 28.45s ROCKNROLL SASS 3 3 1.4m 8.2m (0) 8.8m (1) 2:39.31 28.74s 28.27s AZTERIAN 5 4 6.6m 7.4m (1) 4.0m (1) 2:39.70 28.46s 28.99s GOOD TIMES AHEAD 7 5 11.9m 12.2m (0) 13.2m (0) 2:40.10 28.77s 28.71s ROCKIN RUFUS 6 14.0m 0.0m (0) 1.0m (0) 2:40.26 28.77s 29.73s BALTIC ACE Δ 7 32.9m 11.4m (1) 12.6m (1) 2:41.69 28.78s 30.25s






Pinjarra Race 6 Distance 2185m



RISE Digital, Harness Racing Australia nor the provider accepts any responsibility for the completeness or accuracy of any of the information contained herein, and makes no representations about its suitability for any particular purpose. Users should make their own judgements about those matters and/or seek independent advice. You assume all risks associated with use of data provided on this page

Wednesday, 21 February 2024

Gross Time: 2:35.60 First Qtr: 30.40s Second Qtr: 29.60s Third Qtr: 28.20s Fourth Qtr: 28.90s MileRate: 1:57.80 LeadTime: 38.50s DATA TABLE: 800 / 400 Posi's are position from leader and (how wide the horse was at that position) Mar 800 Posi 400 Posi Time 3rd Qtr 4th Qt **Finish Position and metres gained** NoHorse Plc FLEUR DU MAQUIS First Arrow shows distance gain/loss from 2nd Qtr to 3rd Qtr. 2:35.60 28.35s 28.64s 1 0.0m 1.6m (1) 3.6m (1) +3.6Second Arrow shows distance gain/loss from 3rd Qtr to Finish Blue arrow indicates best gain in these quarters. GOV STARZZZ 5 2 0.0m (0) 0.0m (0) 2:35.68 28.20s 28.98s 1.1m RICH AMERICAN 2 3 1.4m 14.2m (1) 15.6m (1) 2:35.71 28.31s 27.88s CHEDDAR IS BETTER 8 4 10.0m (1) 11.6m (1) 2:35.72 1.6m 28.32s 28.18s TUMBLIN DICE 6 5 2.3m 6.0m (1) 7.6m (1) 2:35.77 28.32s 28.52s FOLLOW THE MUSIC 6 2.9m 4.0m (0) 4.0m (0) 2:35.82 28.20s 28.82s MEGA MACH 7 4.5m 12.2m (0) 12.4m (0) 2:35.94 28.22s 28.33s THOMSON BAY 12 8 18.4m (1) 17.6m (2) 2:36.10 28.15s 28.11s 6.6m HES ROYAL BLUE 9 8.2m (0) 8.2m (0) 28.20s 28.79s 6.7m 2:36.11 JILL MACH 3 10 9.9m 17.2m (0) 17.6m (0) 2:36.35 28.24s 28.35s 10 MACHLANI 11 14.6m 24.0m (1) 22.8m (2) 2:36.71 28.12s 28.31s BLOCKJORG 11 12 22.4m 25.4m (0) 20.2m (1) 2:37.30 27.83s 29.06s



Pinjarra Race 7 Distance 2116m



Wednesday, 21 February 2024



Sectional Analysis Software Not just form | Free Trial

