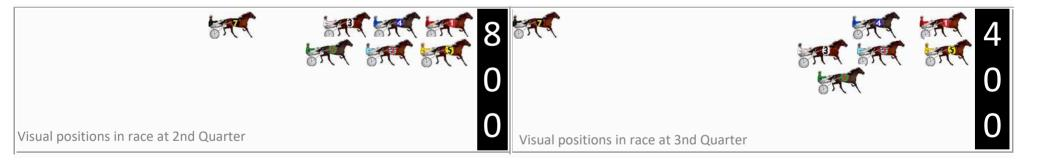
#### Gross Time: 2:44.70 MileRate: 2:01.00 First Qtr: 31.40s Second Qtr: 28.90s Third Qtr: 30.70s Fourth Qtr: 31.00s LeadTime: 42.70s DATA TABLE: 800 / 400 Posi's are position from leader and (how wide the horse was at that position) NoHorse Plc Mar 800 Posi 400 Posi Time 3rd Qtr 4th Qt **Finish Position and metres gained** SUGAR COVERED First Arrow shows distance gain/loss from 2nd Qtr to 3rd Qtr. 5 0.0m (1) 2:44.70 30.67s 31.00s 1 0.0m 0.4m (1) 0.0 Second Arrow shows distance gain/loss from 3rd Qtr to Finish Blue arrow indicates best gain in these guarters. ROCKSTAR QUALITY 1 2 0.4m (0) 2:44.81 30.73s 31.07s 1.3m 0.0m (0) FRANKENSTEINSBRID 6 3 4.9m 9.6m (1) 8.6m (2) 2:45.10 30.62s 30.71s ABSOLUTE ROCK Δ 4 9.5m 4.2m (0) 5.8m (0) 2:45.47 30.82s 31.29s STAR PRINCE BENSON 2 5 10.5m 4.8m (1) 5.4m (1) 2:45.55 30.74s 31.39s CASSINI REBEL З 6 12.9m 8.2m (0) 10.2m (1) 2:45.75 30.85s 31.21s THE WHIZZER 7 7 51.9m 17.4m (0) 36.0m (0) 2:48.91 32.23s 32.12s





Bridgetown Race 1 Distance 2190m



RISE Digital, Harness Racing Australia nor the provider accepts any responsibility for the completeness or accuracy of any of the information contained herein, and makes no representations about its suitability for any particular purpose. Users should make their own judgements about those matters and/or seek independent advice. You assume all risks associated with use of data provided on this page

### Gross Time: 2:45.70 First Qtr: 31.30s Second Qtr: 29.70s Third Qtr: 31.70s Fourth Qtr: 28.20s MileRate: 2:01.80 LeadTime: 44.80s DATA TABLE: 800 / 400 Posi's are position from leader and (how wide the horse was at that position) NoHorse Mar 800 Posi 400 Posi Time 3rd Qtr 4th Qt **Finish Position and metres gained** Plc SISTER ACT First Arrow shows distance gain/loss from 2nd Qtr to 3rd Qtr. 6 31.32s 28.05s 1 7.2m (1) 2.2m (2) 2:45.70 0.0m +5.0+2.2Second Arrow shows distance gain/loss from 3rd Qtr to Finish Blue arrow indicates best gain in these guarters. ROCKINTHEBOX 2 0.0m (0) 2:45.73 0.4m 0.0m (0) 31.70s 28.23s CLASSNSMART 1 3 1.4m 8.6m (0) 5.2m (0) 2:45.80 31.43s 27.93s THE BATMOBILE 3 4 2.7m 4.4m (0) 2.0m (1) 2:45.90 31.52s 28.25s SWEET 8 5 5.9m 15.4m (1) 8.0m (2) 2:46.14 31.14s 28.05s SASSYMOLASSY ALTAIR STAR 5 6 17.9m 11.4m (1) 17.8m (1) 2:47.03 32.18s 28.21s SHES A LUCKY PENNY 7 10 20.0m 19.6m (1) 11.6m (1) 2:47.18 31.14s 28.79s DEVILS COURAGE 8 35.9m 17.6m (0) 21.2m (0) 2:48.36 32.03s 29.23s CAPITOL DAWN 7 9 36.6m | 13.0m (0) | 15.0m (0) | 2:48.41 31.94s 29.71s ALL BLACK RAIN 9 10 3.2m (1) 24.0m (1) 2:50.75 33.44s 31.29s 68.1m 8

Visual positions in race at 2nd Quarter

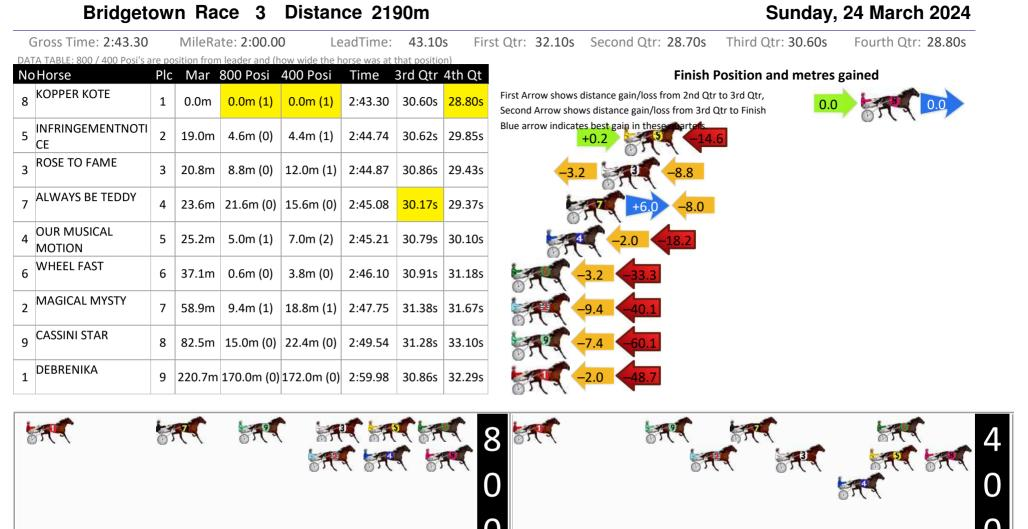
Visual positions in race at 3nd Quarter



Bridgetown Race 2 Distance 2190m



RISE Digital, Harness Racing Australia nor the provider accepts any responsibility for the completeness or accuracy of any of the information contained herein, and makes no representations about its suitability for any particular purpose. Users should make their own judgements about those matters and/or seek independent advice. You assume all risks associated with use of data provided on this page



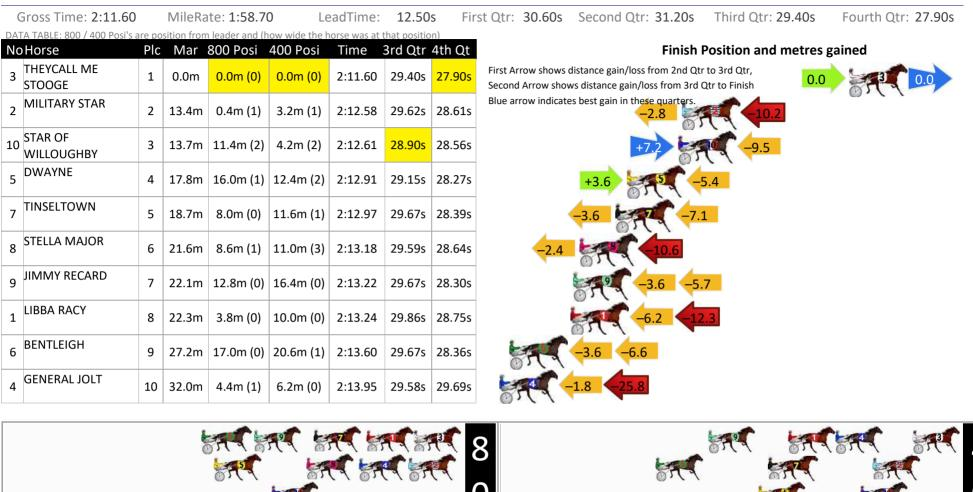
Visual positions in race at 2nd Quarter

Visual positions in race at 3nd Quarter





RISE Digital, Harness Racing Australia nor the provider accepts any responsibility for the completeness or accuracy of any of the information contained herein, and makes no representations about its suitability for any particular purpose. Users should make their own judgements about those matters and/or seek independent advice. You assume all risks associated with use of data provided on this page








Bridgetown Race 4 Distance 1784m



RISE Digital, Harness Racing Australia nor the provider accepts any responsibility for the completeness or accuracy of any of the information contained herein, and makes no representations about its suitability for any particular purpose. Users should make their own judgements about those matters and/or seek independent advice. You assume all risks associated with use of data provided on this page










RISE Digital, Harness Racing Australia nor the provider accepts any responsibility for the completeness or accuracy of any of the information contained herein, and makes no representations about its suitability for any particular purpose. Users should make their own judgements about those matters and/or seek independent advice. You assume all risks associated with use of data provided on this page

## Bridgetown Race 6 Distance 2597m

## Sunday, 24 March 2024

Gross Time: 3:12.00 MileRate: 1:59.00 First Qtr: 31.00s Second Qtr: 29.00s Third Qtr: 28.70s Fourth Qtr: 28.60s LeadTime: 74.70s DATA TABLE: 800 / 400 Posi's are position from leader and (how wide the horse was at that position) NoHorse Plc Mar 800 Posi 400 Posi Time 3rd Qtr 4th Qt **Finish Position and metres gained** MAGNUS VICTOR First Arrow shows distance gain/loss from 2nd Qtr to 3rd Qtr. Λ 0.0m (1) 3:12.00 28.60s 28.60s 1 0.0m 1.4m (1) 0.0 Second Arrow shows distance gain/loss from 3rd Qtr to Finish Blue arrow indicates best gain in these guarters. JOEY JAMES 1 2 4.0m (1) 3:12.03 28.60s 28.34s 0.4m 5.4m (0) TORPEDO ROCK 2 3 2.0m 0.0m (0) 0.0m (0) 3:12.15 28.70s 28.74s THE RIGHTEOUS 5 4 5.7m 13.2m (1) 17.4m (0) 3:12.43 29.00s 27.77s FOLLOW THE MUSIC 3 5 32.1m 14.4m (0) 25.4m (1) 3:14.41 29.48s 29.08s POCKETFUL OF 6 6 32.5m 8.4m (1) 17.6m (1) 3:14.44 29.36s 29.66s OPALS ROCKIN JETSTAR 7 52.6m 10.0m (0) 26.4m (0) 3:15.95 29.87s 30.46s







RISE Digital, Harness Racing Australia nor the provider accepts any responsibility for the completeness or accuracy of any of the information contained herein, and makes no representations about its suitability for any particular purpose. Users should make their own judgements about those matters and/or seek independent advice. You assume all risks associated with use of data provided on this page

### Sunday, 24 March 2024 Gross Time: 2:46.50 First Qtr: 32.10s Second Qtr: 29.80s Third Qtr: 30.00s Fourth Qtr: 26.50s MileRate: 2:00.70 LeadTime: 48.10s DATA TABLE: 800 / 400 Posi's are position from leader and (how wide the horse was at that position) NoHorse Mar 800 Posi 400 Posi Time 3rd Qtr 4th Qt **Finish Position and metres gained** Plc DOURADO First Arrow shows distance gain/loss from 2nd Qtr to 3rd Qtr. 8 0.0m (0) 0.0m (0) 2:46.50 30.00s 26.50s 1 0.0m Second Arrow shows distance gain/loss from 3rd Qtr to Finish Blue arrow indicates best gain in these quarters. CHEAP THRILLZ 5 2 30.32s 28.01s 30.3m 4.2m (0) 7.4m (0) 2:48.62 ISAIDBOO 11 3 44.3m 26.0m (0) 22.6m (1) 2:49.60 29.86s 27.93s SWANBOURNE g 48.5m | 18.4m (0) | 20.6m (3) | 4 2:49.89 30.28s 28.34s SPUNK BEERSHEBAS 6 5 49.8m | 14.6m (1) | 18.0m (2) | 2:49.98 30.38s 28.59s SHADOW ABBEE BEE 6 56.6m 13.4m (0) 18.2m (1) 2:50.46 30.50s 29.03s GYPSY DRAGON 10 7 58.9m 10.0m (1) 13.6m (1) 29.48s 2:50.62 30.45s AXLE ROCKS 3 8 5.6m (1) 13.2m (0) 2:50.78 30.74s 29.67s 61.3m CANDILLO 2 9 63.5m 8.8m (0) 17.6m (0) 2:50.94 30.82s 29.52s ALEXANDRA 7 66.5m 29.4m (1) 42.0m (0) 2:51.15 30.99s 28.11s 10 THEGREAT IMMACHULATE Δ 11 162.9m 32.8m (0) 90.0m (0) 2:57.88 34.33s 31.30s SA ST AT AT A

Visual positions in race at 2nd Quarter

RISE Digital, Harness Racing Australia nor the provider accepts any responsibility for the completeness or accuracy of any of the information contained herein, and makes no representations about its suitability for any particular purpose. Users should make their own judgements about those matters and/or seek independent advice. You assume all risks associated with use of data provided on this page




Visual positions in race at 3nd Quarter



## Bridgetown Race 7 Distance 2190m

#### Gross Time: 2:16.50 First Qtr: 31.60s Second Qtr: 30.80s Third Qtr: 30.60s Fourth Qtr: 30.00s MileRate: 2:03.20 LeadTime: 13.50s DATA TABLE: 800 / 400 Posi's are position from leader and (how wide the borse was at that position) NoHorse Plc Mar 800 Posi 400 Posi Time 3rd Qtr 4th Qt **Finish Position and metres gained** MAJOR BUZZ First Arrow shows distance gain/loss from 2nd Qtr to 3rd Qtr. 2 2:16.50 30.60s 29.69s 1 0.0m 4.2m (0) 4.2m (0) Second Arrow shows distance gain/loss from 3rd Qtr to Finish Blue arrow indicates best gain in these guarters. THE THIRSTY VET 2 1.2m (2) 30.54s 30.03s 1.6m 2.0m (2) 2:16.63 LUCY HELEN 6 3 5.0m 0.2m (1) 0.2m (1) 2:16.89 30.60s 30.36s KRIPKE 7 4 9.0m 8.6m (0) 8.0m (0) 2:17.21 30.56s 30.07s RUN STELLA RUN 5 5 9.9m 11.0m (1) 11.2m (2) 2:17.28 30.61s 29.90s CAPPY THE FIREY 8 6 13.9m 4.2m (1) 6.6m (2) 2:17.59 30.79s 30.54s LITTLEALBIETROTTER 7 16.6m 12.8m (0) 8.8m (1) 2:17.80 30.30s 30.58s PLASTERED 3 8 2:19.99 33.31s 44.4m 0.0m (0) 0.0m (0) 30.63s







RISE Digital, Harness Racing Australia nor the provider accepts any responsibility for the completeness or accuracy of any of the information contained herein, and makes no representations about its suitability for any particular purpose. Users should make their own judgements about those matters and/or seek independent advice. You assume all risks associated with use of data provided on this page

# Bridgetown Race 8 Distance 1784m

