
Gross Time: 2:34.40 MileRate: 1:56.70 LeadTime: 36.50s First Qtr: 30.50s Second Qtr: 29.50s Third Qtr: 28.80s Fourth Qtr: 29.10s

DATA TABLE: 800 / 400 Posi's are position from leader and (how wide the horse was at that position)

No	Horse	Plc	Mar	800 Posi	400 Posi	Time	3rd Qtr	4th Qt
3	MADDY ROCKS	1	0.0m	12.9m (0)	12.5m (0)	2:34.40	28.78s	28.20s
6	WALL STREET GIRL	2	0.4m	12.3m (1)	12.3m (1)	2:34.43	28.80s	28.25s
5	FLEUR DU MAQUIS	3	1.9m	0.0m (0)	0.0m (0)	2:34.55	28.80s	29.25s
9	THREE RUMOURS	4	2.5m	3.1m (1)	1.4m (1)	2:34.59	28.68s	29.19s
7	IMA TINY DANCER	5	4.7m	17.0m (0)	16.4m (0)	2:34.76	28.76s	28.28s
8	BEYOND THE SEA	6	5.1m	7.8m (1)	7.3m (1)	2:34.79	28.76s	28.97s
2	LET IT LINGA	7	7.0m	8.7m (0)	8.6m (0)	2:34.93	28.80s	29.01s
1	FREE WHEELING	8	7.5m	4.5m (0)	4.5m (0)	2:34.97	28.80s	29.35s
4	ALTA QUEEN	9	17.8m	16.2m (1)	16.2m (1)	2:35.76	28.80s	29.30s

Finish Position and metres gained





Visual positions in race at 2nd Quarter



Visual positions in race at 3nd Quarter






Gross Time: 2:04.20 MileRate: 1:55.50 LeadTime: 7.40s First Qtr: 27.90s Second Qtr: 29.60s Third Qtr: 29.80s Fourth Qtr: 29.50s

DATA TABLE: 800 / 400 Posi's are position from leader and (how wide the horse was at that position)

	No Horse Plc Mar 800 Posi 400 Posi Time 3rd Qtr 4th Qt								
11	LETS GET ROCKIN	1	0.0m	3.3m (2)	0.1m (2)	2:04.20	29.56s	29.50s	
7	THOMSON BAY	2	0.5m	7.1m (2)	3.1m (3)	2:04.24	29.51s	29.31s	
6	GETN WIGGY WITHIT	3	4.6m	4.6m (1)	4.4m (2)	2:04.56	29.78s	29.53s	
1	BURGHLEY SHARD	4	4.7m	7.9m (0)	7.9m (1)	2:04.56	29.80s	29.28s	
2	FEELING ACES	5	5.1m	12.2m (0)	11.7m (0)	2:04.59	29.76s	29.03s	
12	DOC HOLLIDAY	6	5.1m	11.7m (2)	9.6m (2)	2:04.59	29.64s	29.19s	
9	ROCKNROLL SASS	7	8.4m	4.1m (0)	4.1m (0)	2:04.85	29.80s	29.85s	
3	BALTIC ACE	8	13.5m	16.9m (0)	16.6m (0)	2:05.24	29.78s	29.32s	
10	HENWOOD BAY	9	14.1m	9.0m (1)	11.7m (1)	2:05.29	30.00s	29.73s	
4	ADDA SPOILT MAJOR	10	22.9m	0.0m (0)	0.0m (0)	2:05.97	29.80s	31.27s	
8	LAMANDIER	11	25.8m	0.8m (1)	3.6m (1)	2:06.20	30.00s	31.23s	

Finish Position and metres gained
First Arrow shows distance gain/loss from 2nd Qtr to 3rd Qtr, Second Arrow shows distance gain/loss from 3rd Qtr to Finish +3.2 +0.1
Blue arrow indicates best gain in these quarters.
+0.2 -0.2
0.0 +3.2
+0.5
+2.1 +4.5
0.0
+0.3 +3.1
-2.7 -2.4
0.0 -22.9
-2.8 -22.2








RISE Digital, Harness Racing Australia nor the provider accepts any responsibility for the completeness or accuracy of any of the information contained herein, and makes no representations about its suitability for any particular purpose. Users should make their own judgements about those matters and/or seek independent advice. You assume all risks associated with use of data provided on this page


Gloucester Park Race 3 Distance 2130m

Friday, 22 March 2024

Gross Time: 2:34.50 MileRate: 1:56.70 LeadTime: 38.10s First Qtr: 30.60s Second Qtr: 30.00s Third Qtr: 28.30s Fourth Qtr: 27.50s

	Horse	Plc	Mar	800 Posi	400 Posi	Time	3rd Qtr	4th Qt
1	HOPPYS WAY	1	0.0m	0.0m (0)	0.0m (0)	2:34.50	28.30s	27.50s
2	OCTOBER REIGN	2	6.7m	4.6m (0)	4.6m (0)	2:34.98	28.30s	27.66s
6	REGAL CHEVAL	3	8.9m	8.8m (0)	8.4m (0)	2:35.14	28.26s	27.56s
4	THE MIKI TAKER	4	9.7m	1.7m (1)	3.2m (1)	2:35.20	28.40s	27.98s
3	SOLESSEO MATUCA	5	12.0m	5.7m (1)	7.0m (1)	2:35.37	28.38s	27.89s
7	EL CHEMA	6	12.4m	12.8m (0)	12.7m (0)	2:35.40	28.28s	27.52s
8	FINVARRA	7	14.3m	4.8m (2)	2.7m (2)	2:35.53	28.14s	28.35s
5	ARMA XFACTOR	8	15.2m	9.7m (1)	10.7m (1)	2:35.60	28.36s	27.86s
9	ARMA EINSTEIN	9	33.9m	9.7m (2)	7.6m (2)	2:36.95	28.14s	29.43s









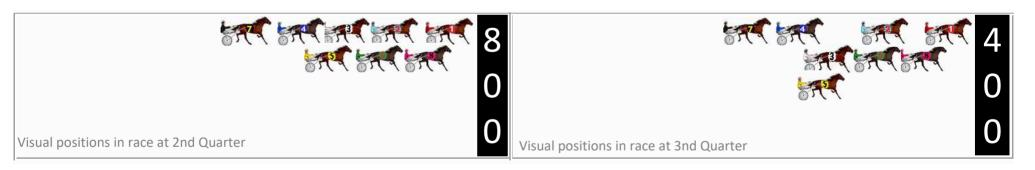
Gloucester Park Race 4 Distance 2130m

Friday, 22 March 2024

Gross Time: 2:33.40 MileRate: 1:55.90 LeadTime: 37.80s First Qtr: 29.50s Second Qtr: 29.20s Third Qtr: 29.00s Fourth Qtr: 27.90s

	Horse	Plc			400 Posi		3rd Qtr	
8	TENZING BROMAC	1	0.0m	1.7m (1)	2.0m (1)	2:33.40	29.02s	27.76s
6	TRICKY MIKI	2	1.4m	5.6m (1)	5.7m (1)	2:33.50	29.00s	27.60s
1	HAMPTON BANNER	3	4.6m	0.0m (0)	0.0m (0)	2:33.74	29.00s	28.24s
4	WATTS UP SUNSHINE	4	4.8m	11.9m (0)	11.9m (0)	2:33.75	28.98s	27.41s
3	BLITZEMBYE	5	5.3m	8.3m (0)	9.7m (1)	2:33.79	29.08s	27.61s
2	VULTAN TIN	6	7.1m	4.4m (0)	5.1m (0)	2:33.92	29.04s	28.06s
7	IMA FIVESTAR GENERAL	7	9.1m	16.4m (0)	16.1m (0)	2:34.07	28.96s	27.43s
5	CORDERO	8	13.7m	9.7m (1)	10.2m (2)	2:34.41	29.02s	28.18s

Finish Position and metres gained
First Arrow shows distance gain/loss from 2nd Qtr to 3rd Qtr, Second Arrow shows distance gain/loss from 3rd Qtr to Finish
Blue arrow indicates best gain in these quarters. -0.1 +4.3
0.0 -4.6
0.0
-1.4 +4.4
-0.7
+0.3
-0.5 -3.5







Gloucester Park Race 5 Distance 2536m


Friday, 22 March 2024

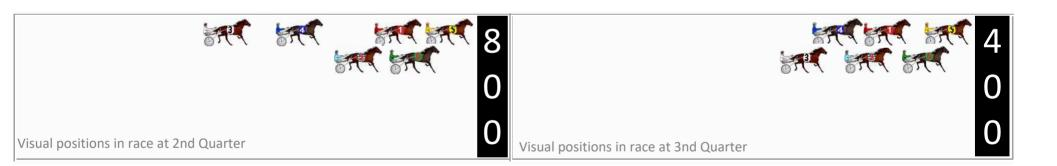
Third Qtr: 27.60s First Qtr: 32.30s Second Qtr: 28.80s Fourth Qtr: 27.90s Gross Time: 3:08.00 MileRate: 1:59.30 LeadTime: 71.40s

DATA TABLE: 800 / 400 Posi's are position from leader and (how wide the horse was at that position)

No	Horse	Plc	Mar	800 Posi	400 Posi	Time	3rd Qtr	4th Qt
6	NEVER ENDING	1	0.0m	2.9m (1)	1.8m (1)	3:08.00	27.52s	27.78s
5	HOTLY PURSUED	2	0.2m	0.0m (0)	0.0m (0)	3:08.01	27.60s	27.91s
2	ALL IS WELL	3	1.5m	7.3m (1)	6.4m (1)	3:08.11	27.54s	27.57s
3	LUSAKA	4	3.5m	17.8m (0)	11.6m (1)	3:08.26	27.18s	27.35s
1	CHACO EAGLE	5	8.2m	4.1m (0)	4.9m (0)	3:08.60	27.66s	28.16s
4	FRANCO MECCA	6	9.6m	12.0m (0)	9.0m (0)	3:08.70	27.40s	27.98s

Finish Position and metres gained





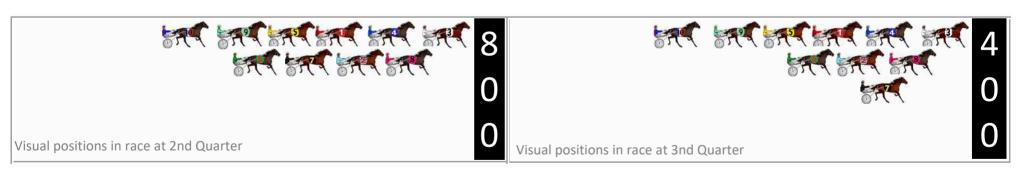




Gross Time: 3:09.20 MileRate: 2:01.60 LeadTime: 70.00s First Qtr: 31.70s Second Qtr: 30.60s Third Qtr: 29.20s Fourth Qtr: 27.70s

No	Horse	Plc	Mar	800 Posi	400 Posi	Time	3rd Qtr	4th Qt
3	LUCCA	1	0.0m	0.0m (0)	0.0m (0)	3:09.20	29.20s	27.70s
8	ARDENS HORIZON	2	2.5m	3.0m (1)	2.6m (1)	3:09.38	29.16s	27.70s
4	NAVY STREET	3	4.1m	4.4m (0)	4.5m (0)	3:09.50	29.20s	27.68s
7	STEEL THE SHOW	4	6.1m	11.0m (1)	4.9m (2)	3:09.64	28.74s	27.80s
2	HECTOR	5	6.4m	6.9m (1)	6.8m (1)	3:09.67	29.18s	27.68s
1	MEGA MACH	6	7.8m	8.6m (0)	8.8m (0)	3:09.77	29.20s	27.65s
6	MISTER MONTBLANC	7	8.6m	15.2m (1)	10.8m (1)	3:09.83	28.86s	27.56s
5	CHEDDAR IS BETTER	8	10.4m	12.4m (0)	12.7m (0)	3:09.96	29.20s	27.56s
9	ACUTO	9	11.7m	16.5m (0)	16.7m (0)	3:10.05	29.18s	27.37s
10	MIDDLEPAGE	10	13.3m	20.9m (0)	21.5m (0)	3:10.17	29.20s	27.15s

Finish Position and metres gained
First Arrow shows distance gain/loss from 2nd Qtr to 3rd Qtr, Second Arrow shows distance gain/loss from 3rd Qtr to Finish 0.0
Blue arrow indicates best gain in these quarters. +0.4 +0.1
-0.1 +0.4
+6.1
+0.1 +0.4
-0.2 +1.0
+4.4 +2.2
-0.3 +2.3
-0.2 +5.0
-0.6








Gross Time: 2:36.80 MileRate: 1:58.40 LeadTime: 37.30s First Qtr: 32.70s Second Qtr: 30.60s Third Qtr: 28.50s Fourth Qtr: 27.70s

DATA TABLE: 800 / 400 Posi's are position from leader and (how wide the horse was at that position)

No	Horse	Plc	Mar	800 Posi	400 Posi	Time	3rd Qtr	4th Qt
2	MIKI JET	1	0.0m	0.0m (0)	0.0m (0)	2:36.80	28.50s	27.70s
1	THE WILDCARD	2	6.6m	4.2m (0)	4.0m (0)	2:37.28	28.48s	27.90s
12	IRA POOLE	3	9.5m	6.8m (1)	7.2m (1)	2:37.49	28.52s	27.89s
7	BELLEZZA NERA	4	13.9m	11.0m (1)	10.9m (1)	2:37.81	28.48s	27.95s
11	GALAXY WARRIOR	5	16.3m	2.0m (1)	2.9m (1)	2:37.99	28.56s	28.69s
5	BEE JAYS BOY	6	18.4m	12.4m (0)	13.5m (0)	2:38.14	28.56s	28.10s
4	GREGARMY	7	18.5m	15.3m (1)	15.5m (1)	2:38.15	28.50s	27.97s
10	SHEHADI	8	18.7m	8.2m (0)	9.2m (0)	2:38.16	28.56s	28.42s
6	ILLAWONG MUSTANG	9	20.7m	16.7m (0)	17.5m (0)	2:38.31	28.54s	27.99s
9	POST GAME	10	22.7m	20.6m (0)	21.8m (0)	2:38.45	28.56s	27.83s
3	YANKEE LINCOLN	11	23.6m	19.5m (1)	19.5m (1)	2:38.52	28.48s	28.06s










RISE Digital, Harness Racing Australia nor the provider accepts any responsibility for the completeness or accuracy of any of the information contained herein, and makes no representations about its suitability for any particular purpose. Users should make their own judgements about those matters and/or seek independent advice. You assume all risks associated with use of data provided on this page

Gross Time: 2:38.80 MileRate: 2:00.00 LeadTime: 38.90s First Qtr: 32.30s Second Qtr: 30.50s Third Qtr: 28.70s Fourth Qtr: 28.40s

DATA TABLE: 800 / 400 Posi's are position from leader and (how wide the horse was at that position)

No	Horse	Plc	Mar	800 Posi	400 Posi	Time	3rd Qtr	4th Qt
6	BRAMANTE STEPS	1	0.0m	0.0m (0)	0.0m (0)	2:38.80	28.70s	28.40s
4	ROCKABALL	2	1.9m	3.1m (1)	2.0m (1)	2:38.94	28.62s	28.40s
1	SOUND WAVE	3	4.1m	4.5m (0)	3.7m (0)	2:39.11	28.64s	28.45s
7	DUTY BOUND	4	5.1m	15.4m (1)	13.3m (2)	2:39.18	28.54s	27.84s
10	ALFA PRINCE	5	6.3m	8.4m (0)	9.3m (0)	2:39.27	28.76s	28.21s
11	CAVALRY CALL	6	7.7m	12.9m (0)	14.1m (0)	2:39.37	28.78s	27.97s
5	CABSAV	7	9.2m	11.2m (1)	3.2m (2)	2:39.49	28.12s	28.86s
3	NAME IN LIGHTS	8	9.3m	16.8m (0)	18.3m (0)	2:39.49	28.80s	27.79s
9	LITTLE BITOF FUN	9	11.3m	19.4m (1)	16.1m (1)	2:39.64	28.46s	28.10s
8	ACOLTNAMEDSU	10	15.1m	21.0m (0)	22.8m (0)	2:39.93	28.82s	27.91s
2	BATAVIA BLACKHOLE	11	17.3m	7.0m (1)	10.2m (1)	2:40.09	28.92s	28.97s

Finish Position and metres gained First Arrow shows distance gain/loss from 2nd Qtr to 3rd Qtr, Second Arrow shows distance gain/loss from 3rd Qtr to Finish Blue arrow indicates best gain in these quarters. +1.1 +0.1 +0.1 +0.4 +2.1 +8.2 -0.9 +3.0 -1.2 +6.4 +8.0 -1.5 3 +9.0 +4.8 -1.8 +7.7 -3.2 -7.1








Gross Time: 2:38.30 MileRate: 1:59.60 LeadTime: 37.40s First Qtr: 30.30s Second Qtr: 29.40s Third Qtr: 29.70s Fourth Qtr: 31.50s

DATA TABLE: 800 / 400 Posi's are position from leader and (how wide the horse was at that position)

	A TABLE: 800 / 400 Posi's a Horse	Plc			400 Posi		3rd Qtr	
10	MISTER LINTON	1	0.0m	4.9m (1)	4.2m (1)	2:38.30	29.66s	31.18s
11	JUSTLIKE TURBO	2	2.3m	9.3m (1)	10.3m (2)	2:38.49	29.80s	30.91s
4	LUKE ATTACK	3	3.5m	0.0m (1)	0.0m (1)	2:38.59	29.70s	31.79s
7	SHOOT THROUGH	4	6.2m	0.8m (0)	1.6m (0)	2:38.81	29.76s	31.89s
1	SEEKNYOUSHALLFIN D	5	6.7m	9.9m (0)	8.2m (1)	2:38.85	29.60s	31.43s
5	EUSTON FLYER	6	8.6m	13.7m (1)	15.3m (1)	2:39.01	29.86s	31.05s
12	GORDON	7	8.9m	14.2m (0)	12.1m (0)	2:39.03	29.58s	31.31s
3	IMPRESSIVE SIGNS	8	15.2m	5.5m (0)	6.6m (0)	2:39.55	29.80s	32.25s
6	GOTA GOOD WARHOL	9	15.3m	19.4m (0)	17.9m (0)	2:39.56	29.64s	31.40s
9	CROWDED REACTOR	10	15.6m	24.1m (0)	22.3m (0)	2:39.58	29.64s	31.09s
8	JOHNNY LOMBO	11	20.2m	18.3m (1)	18.9m (1)	2:39.96	29.80s	31.72s
2	MADDY MADDY	12	550.9m	308.9m (0)	366.2m (0)	3:23.64	34.98s	48.99s

Finish Position and metres gained First Arrow shows distance gain/loss from 2nd Qtr to 3rd Qtr. Second Arrow shows distance gain/loss from 3rd Qtr to Finish Blue arrow indicates best gain in these quarters.







RISE Digital, Harness Racing Australia nor the provider accepts any responsibility for the completeness or accuracy of any of the information contained herein, and makes no representations about its suitability for any particular purpose. Users should make their own judgements about those matters and/or seek independent advice. You assume all risks associated with use of data provided on this page

Gloucester Park Race 10 Distance 2130m

Friday, 22 March 2024

Gross Time: 2:35.00 MileRate: 1:57.10 LeadTime: 38.60s First Qtr: 30.80s Second Qtr: 29.30s Third Qtr: 28.30s Fourth Qtr: 28.00s

No	Horse	Plc	Mar	800 Posi	400 Posi	Time	3rd Qtr	4th Qt
1	WATER LOU	1	0.0m	0.0m (0)	0.0m (0)	2:35.00	28.30s	28.00s
3	XCEPTIONAL ARMA	2	3.1m	1.1m (1)	2.6m (1)	2:35.23	28.40s	28.05s
4	IN A WINK	3	4.0m	5.4m (1)	6.9m (1)	2:35.29	28.40s	27.81s
5	LENORA JANE	4	7.5m	8.5m (0)	10.6m (0)	2:35.55	28.44s	27.81s
2	BELLES WHISPER	5	10.5m	4.8m (0)	6.3m (0)	2:35.77	28.40s	28.33s
6	COPY CAT QUEEN	6	16.3m	10.0m (1)	10.6m (1)	2:36.20	28.34s	28.46s
7	LUNETTA	7	107.5m	14.5m (0)	71.2m (0)	2:42.91	32.26s	30.93s

