
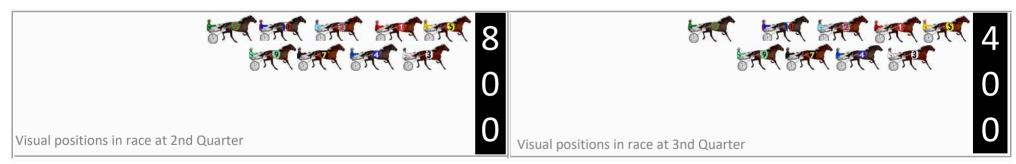
Gross Time: 2:36.30 MileRate: 1:58.10 LeadTime: 38.40s First Qtr: 30.40s Second Qtr: 30.10s Third Qtr: 28.70s Fourth Qtr: 28.70s

DATA TABLE: 800 / 400 Posi's are position from leader and (how wide the horse was at that position)

No	Horse	Plc	Mar	800 Posi	400 Posi	Time	3rd Qtr	4th Qt
5	CACHINNATION	1	0.0m	0.0m (0)	0.0m (0)	2:36.30	28.70s	28.70s
1	LUKE ATTACK	2	0.8m	3.9m (0)	3.9m (0)	2:36.36	28.70s	28.48s
4	OUR LADY JEN	3	3.9m	5.9m (1)	7.0m (1)	2:36.59	28.78s	28.49s
2	JOLTED CHARM	4	11.0m	8.7m (0)	8.4m (0)	2:37.13	28.68s	28.93s
7	TRIROYALE BRIGADE	5	13.9m	10.1m (1)	11.0m (1)	2:37.35	28.76s	28.97s
10	TRUNKEY FETCH	6	19.0m	13.2m (0)	12.9m (0)	2:37.73	28.68s	29.21s
3	LETS ROCK TONIGHT	7	21.1m	1.7m (1)	2.8m (1)	2:37.89	28.78s	30.09s
6	DUNAMIS	8	23.1m	17.4m (0)	18.8m (0)	2:38.04	28.80s	29.10s
9	ZUEDE	9	30.5m	14.0m (1)	14.9m (1)	2:38.60	28.76s	29.94s










Gross Time: 2:36.60 MileRate: 1:58.30 LeadTime: 38.50s First Qtr: 30.50s Second Qtr: 30.50s Third Qtr: 28.10s Fourth Qtr: 29.00s

DATA TABLE: 800 / 400 Posi's are position from leader and (how wide the horse was at that position)

No	Horse	Plc	Mar	800 Posi	400 Posi	Time	3rd Qtr	4th Qt
3	MAJOR JAY	1	0.0m	0.0m (0)	0.0m (0)	2:36.60	28.10s	29.00s
4	PRINCE OF PAIN	2	3.0m	0.6m (1)	1.4m (1)	2:36.83	28.16s	29.13s
9	TORREVEAN VELOCE	3	10.7m	4.6m (1)	6.0m (1)	2:37.41	28.20s	29.39s
1	RIGGERS RIVER	4	10.9m	4.9m (0)	8.5m (0)	2:37.43	28.36s	29.23s
5	SOHO CONFIDENTIAL	5	11.5m	8.9m (1)	10.5m (1)	2:37.48	28.22s	29.13s
6	ROCKABILITY	6	12.1m	14.3m (0)	18.1m (1)	2:37.52	28.38s	28.64s
2	DELIGHTABLE	7	35.7m	10.0m (0)	19.2m (0)	2:39.32	28.76s	30.36s
8	THIS TIME JACKO	8	43.0m	18.9m (0)	24.2m (0)	2:39.87	28.50s	30.55s
7	SUN AND SAND	9	44.1m	13.8m (1)	24.0m (1)	2:39.96	28.84s	30.65s

# Finish Position and metres gained First Arrow shows distance gain/loss from 2nd Qtr to 3rd Qtr, Second Arrow shows distance gain/loss from 3rd Qtr to Finish Blue arrow indicates best gain in these quarters. -0.8 -0.8 -1.6 -1.4 -2.4 -1.6 -3.8 -5.3 -18.8 -10.2 -20.1








### Gloucester Park Race 3 Distance 2130m


### Tuesday, 26 March 2024

Gross Time: 2:36.40 MileRate: 1:58.20 LeadTime: 37.90s First Qtr: 30.50s Second Qtr: 30.00s Third Qtr: 28.10s Fourth Qtr: 29.90s

DATA TABLE: 800 / 400 Posi's are position from leader and (how wide the horse was at that position)

No	Horse	Plc	Mar	800 Posi	400 Posi	Time	3rd Qtr	4th Qt
3	STREET APPEAL	1	0.0m	0.0m (0)	0.0m (0)	2:36.40	28.10s	29.90s
1	THE DARK NIGHT	2	6.4m	4.3m (0)	5.8m (0)	2:36.90	28.22s	29.98s
6	BEACH CAPTAIN	3	8.1m	2.3m (1)	5.6m (1)	2:37.03	28.34s	30.13s
5	TRITTRITTBANGBAN G	4	10.0m	6.9m (1)	8.6m (2)	2:37.18	28.24s	30.06s
4	HES ROYAL BLUE	5	12.7m	13.8m (0)	18.6m (0)	2:37.39	28.48s	29.55s
7	MAJOR CORRIDA	6	13.9m	16.9m (2)	12.5m (2)	2:37.49	27.82s	30.08s
9	THE LIGHTNING STRIKE	7	14.6m	19.8m (1)	17.5m (1)	2:37.54	27.98s	29.78s
2	CRACKA TINNY	8	15.4m	11.2m (1)	12.8m (1)	2:37.61	28.24s	30.18s
8	FIREPLAY	9	17.4m	18.0m (0)	22.8m (0)	2:37.76	28.48s	29.62s
10	BATAVIA PLAYBOY	10	19.9m	9.2m (0)	13.6m (0)	2:37.96	28.44s	30.48s
12	SIDSTREPO	11	28.8m	11.2m (2)	11.2m (3)	2:38.66	28.13s	31.35s









RISE Digital, Harness Racing Australia nor the provider accepts any responsibility for the completeness or accuracy of any of the information contained herein, and makes no representations about its suitability for any particular purpose. Users should make their own judgements about those matters and/or seek independent advice. You assume all risks associated with use of data provided on this page


### Gloucester Park Race 4 Distance 2536m


### Tuesday, 26 March 2024

Gross Time: 3:08.00 MileRate: 1:59.30 LeadTime: 70.30s First Qtr: 31.70s Second Qtr: 29.60s Third Qtr: 28.40s Fourth Qtr: 28.00s

DATA TABLE: 800 / 400 Posi's are position from leader and (how wide the horse was at that position)

	DATA TABLE: 800 / 400 Posi's are position from leader and (how wide the horse was at that position)									
No	Horse	Plc	Mar	800 Posi	400 Posi	Time	3rd Qtr	4th Qt		
6	COWBOYS N BANDITS	1	0.0m	0.0m (0)	0.0m (0)	3:08.00	28.40s	28.00s		
10	ALTA RHETT	2	4.1m	8.0m (0)	9.2m (0)	3:08.30	28.48s	27.64s		
1	BALTIC ACE	3	10.3m	4.0m (0)	5.2m (0)	3:08.76	28.49s	28.36s		
3	CAVALRY CALL	4	10.6m	12.4m (0)	13.8m (0)	3:08.78	28.50s	27.78s		
7	LOUIE LEBEAU	5	13.7m	2.8m (1)	5.8m (1)	3:09.01	28.61s	28.55s		
2	PIVOTAL	6	14.1m	7.4m (1)	10.4m (1)	3:09.04	28.61s	28.26s		
5	ROAD CLOSURE	7	15.2m	17.0m (0)	19.0m (0)	3:09.12	28.54s	27.74s		
11	GEE SMITH	8	22.8m	11.4m (1)	7.8m (2)	3:09.68	28.16s	29.04s		
9	JILLIBY JAKE	9	23.1m	21.0m (0)	20.2m (1)	3:09.70	28.35s	28.20s		
4	HERE COMES SHARKIE	10	29.1m	15.4m (1)	14.6m (1)	3:10.14	28.35s	29.01s		










RISE Digital, Harness Racing Australia nor the provider accepts any responsibility for the completeness or accuracy of any of the information contained herein, and makes no representations about its suitability for any particular purpose. Users should make their own judgements about those matters and/or seek independent advice. You assume all risks associated with use of data provided on this page

Gross Time: 2:02.70 MileRate: 1:54.10 LeadTime: 7.60s First Qtr: 29.20s Second Qtr: 30.00s Third Qtr: 27.70s Fourth Qtr: 28.20s

DATA TABLE: 800 / 400 Posi's are position from leader and (how wide the horse was at that position)

	Horse	Plc			400 Posi		3rd Qtr	
4	BET THE HOUSE	1	0.0m	4.1m (1)	4.6m (1)	2:02.70	27.74s	27.88s
3	TEN TO THE DOZEN	2	0.5m	0.0m (0)	0.0m (0)	2:02.74	27.70s	28.24s
5	GREVIS	3	4.8m	16.6m (1)	13.9m (1)	2:03.06	27.52s	27.59s
10	HEEZ A VIBE	4	4.9m	8.7m (0)	8.4m (1)	2:03.06	27.68s	27.98s
11	OPAL HUNTER	5	5.4m	12.2m (1)	10.4m (2)	2:03.10	27.58s	27.88s
2	THENU CAME ALONG	6	6.0m	8.1m (1)	5.8m (2)	2:03.14	27.54s	28.24s
7	MENEMSHA	7	7.7m	0.3m (1)	0.6m (1)	2:03.27	27.72s	28.73s
9	THELITTLE MASTER	8	8.9m	27.0m (0)	18.2m (1)	2:03.36	27.10s	27.60s
1	GAITCRASHER	9	27.0m	4.4m (0)	8.9m (0)	2:04.70	28.02s	29.58s
8	GO MARIO	10	30.8m	19.8m (0)	20.7m (0)	2:04.98	27.78s	29.04s
12	DOUBLE THE ANTE	11	36.4m	14.0m (0)	14.4m (0)	2:05.40	27.74s	29.90s
6	ON THE BACK FOOT	12	55.3m	22.7m (1)	28.5m (1)	2:06.80	28.12s	30.32s

# 







RISE Digital, Harness Racing Australia nor the provider accepts any responsibility for the completeness or accuracy of any of the information contained herein, and makes no representations about its suitability for any particular purpose. Users should make their own judgements about those matters and/or seek independent advice. You assume all risks associated with use of data provided on this page

### Gloucester Park Race 6 Distance 2130m


### Tuesday, 26 March 2024


Third Qtr: 28.70s Gross Time: 2:36.50 MileRate: 1:58.30 First Qtr: 31.40s Second Qtr: 29.00s Fourth Qtr: 29.20s LeadTime: 38.20s

DATA TABLE: 800 / 400 Posi's are position from leader and (how wide the horse was at that position)

	Horse	Plc	Mar	800 Posi	400 Posi		3rd Qtr	
5	MADDY ROCKS	1	0.0m	10.4m (1)	11.2m (1)	2:36.50	28.76s	28.40s
7	FOLLOW MY STRIDE	2	12.5m	12.6m (0)	12.5m (0)	2:37.46	28.70s	29.26s
6	ALFA PRINCESS	3	12.6m	6.2m (1)	6.4m (1)	2:37.47	28.72s	29.70s
4	EYE BETTER	4	14.0m	1.1m (1)	1.7m (1)	2:37.57	28.74s	30.15s
8	CELEBRITY CHEF	5	15.0m	16.8m (0)	17.0m (0)	2:37.65	28.72s	29.13s
1	ABSOLUTE DELIGHT	6	15.9m	4.2m (0)	4.2m (0)	2:37.72	28.70s	30.12s
3	PENTHOUSE	7	17.0m	8.7m (0)	8.6m (0)	2:37.80	28.70s	29.88s
2	ADORE ME SOME MORE	8	20.0m	0.0m (0)	0.0m (0)	2:38.03	28.70s	30.73s

### Finish Position and metres gained









### Gloucester Park Race 7 Distance 1730m

## Tuesday, 26 March 2024

Third Qtr: 27.90s Gross Time: 2:03.40 First Qtr: 30.00s Second Qtr: 29.40s Fourth Qtr: 28.30s MileRate: 1:54.80 LeadTime: 7.80s

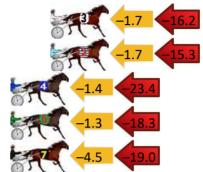
DATA TABLE: 800 / 400 Posi's are position from leader and (how wide the horse was at that position)


DAI	A TABLE, 800 / 400 POSIS 6	are po	<u>Sition iron</u>	i leader and (r	iow wide the r	<u>iorse was at i</u>	<u>liial positio</u>	[1]
No	Horse	Plc	Mar	800 Posi	400 Posi	Time	3rd Qtr	4th Qt
1	XCEPTIONAL ARMA	1	0.0m	2.6m (1)	2.6m (1)	2:03.40	27.90s	28.12s
5	MORE SASS	2	3.6m	0.0m (0)	0.0m (0)	2:03.67	27.90s	28.57s
3	THE SWINDLER	3	24.8m	6.9m (1)	8.6m (1)	2:05.24	28.02s	29.54s
2	MISS SHAHJA	4	24.8m	7.8m (0)	9.5m (0)	2:05.24	28.02s	29.48s
4	SHES A MARE	5	28.8m	4.0m (0)	5.4m (0)	2:05.54	28.00s	30.06s
6	PUSHBUTTON ROCK	6	32.3m	12.7m (0)	14.0m (0)	2:05.80	28.00s	29.72s
7	STATE MY CASE	7	34.5m	11.0m (1)	15.5m (1)	2:05.97	28.22s	29.78s

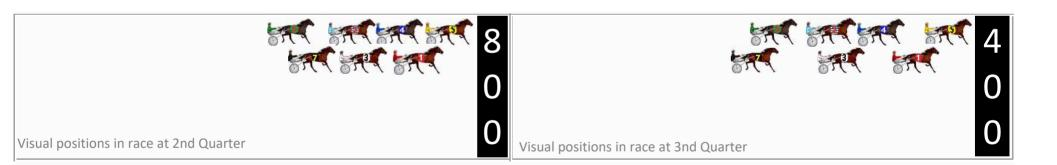
### **Finish Position and metres gained**

First Arrow shows distance gain/loss from 2nd Qtr to 3rd Qtr, Second Arrow shows distance gain/loss from 3rd Qtr to Finish

Blue arrow indicates best gain in these quarters.











### Gloucester Park Race 8 Distance 1730m

# Tuesday, 26 March 2024

Gross Time: 2:03.80 MileRate: 1:55.20 LeadTime: 7.60s First Qtr: 30.10s Second Qtr: 30.70s Third Qtr: 27.90s Fourth Qtr: 27.50s

DATA TABLE: 800 / 400 Posi's are position from leader and (how wide the horse was at that position)

No	Horse	Plc	Mar	800 Posi	400 Posi	Time	3rd Qtr	4th Qt
4	WATER LOU	1	0.0m	0.0m (0)	0.0m (0)	2:03.80	27.90s	27.50s
5	PRINCESS KATIE	2	13.5m	7.5m (1)	7.6m (1)	2:04.78	27.90s	27.95s
2	WORLD SECRET	3	13.7m	3.3m (1)	3.5m (1)	2:04.79	27.91s	28.25s
1	REMARKABLE ROCK	4	28.4m	9.2m (0)	13.1m (0)	2:05.86	28.16s	28.66s
3	AMARETTO ANGEL	5	37.7m	4.6m (0)	6.7m (0)	2:06.53	28.04s	29.77s

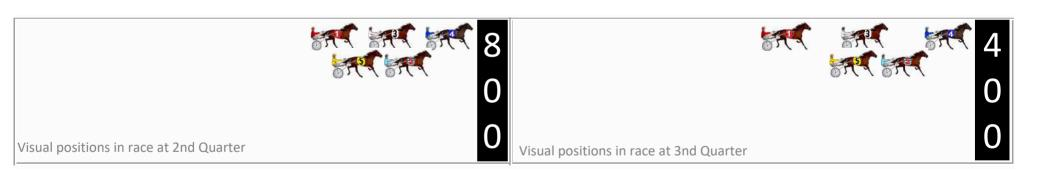
### Finish Position and metres gained

First Arrow shows distance gain/loss from 2nd Qtr to 3rd Qtr,
Second Arrow shows distance gain/loss from 3rd Qtr to Finish
Blue arrow indicates best gain in these quarters.

-0.1

-3.9

-15.3







### Gloucester Park Race 9 Distance 2130m

## Tuesday, 26 March 2024

Gross Time: 2:40.60 MileRate: 2:01.30 LeadTime: 38.50s First Qtr: 33.00s Second Qtr: 31.60s Third Qtr: 28.20s Fourth Qtr: 29.30s

DATA TABLE: 800 / 400 Posi's are position from leader and (how wide the horse was at that position)

No	Horse	Plc	Mar	800 Posi	400 Posi	Time	3rd Qtr	4th Qt
6	AMERICAN MONARCH	1	0.0m	0.0m (0)	0.0m (0)	2:40.60	28.20s	29.30s
3	AMERICAN DUTCHESS	2	3.4m	6.0m (1)	2.8m (1)	2:40.86	27.98s	29.36s
4	TRUNKEY CARRAWA	3	5.2m	7.1m (0)	5.6m (0)	2:41.00	28.10s	29.30s
1	HOT CINDER	4	14.4m	11.4m (0)	10.9m (0)	2:41.71	28.18s	29.63s
2	ELLIEGOZOOM	5	15.0m	12.3m (1)	11.5m (1)	2:41.75	28.16s	29.63s

