

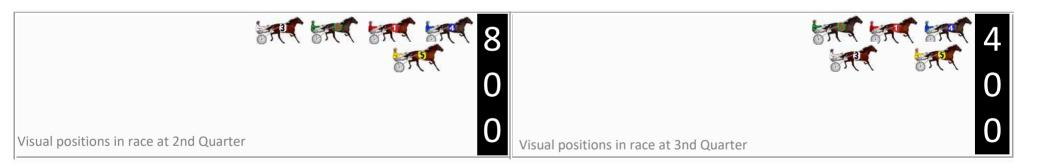




### Pinjarra Race 2 Distance 1684m

# Monday, 25 March 2024

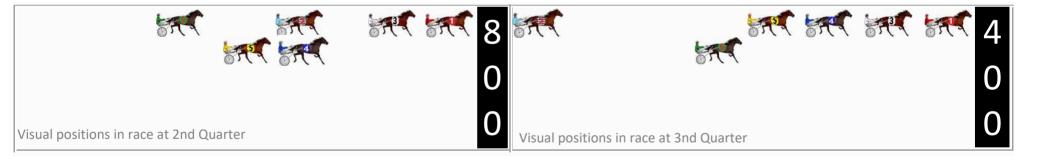








#### Third Qtr: 28.60s Gross Time: 2:41.10 MileRate: 1:58.70 First Qtr: 30.70s Second Qtr: 29.80s Fourth Qtr: 29.20s LeadTime: 42.80s DATA TABLE: 800 / 400 Posi's are position from leader and (how wide the horse was at that position) NoHorse Plc Mar 800 Posi 400 Posi Time 3rd Qtr 4th Qt **Finish Position and metres gained** MARENGO BAY First Arrow shows distance gain/loss from 2nd Qtr to 3rd Qtr. 0.0m (0) 0.0m (0) 28.60s 29.20s 1 0.0m 2:41.10 0.0 Second Arrow shows distance gain/loss from 3rd Qtr to Finish Blue arrow indicates best gain in these quarters. ALDEBARAN 3 2 4.8m (0) 2:41.39 28.62s 29.13s 3.8m 4.6m (0) SUNDOWN TRICKY RIC 4 3 6.9m 11.8m (1) 9.6m (0) 2:41.63 28.44s 29.00s LUVAFLAIR 5 4 14.0m 16.2m (1) 14.2m (0) 2:42.17 28.46s 29.19s PATCHED 6 20.6m 21.6m (0) 18.4m (1) 2:42.68 28.37s 5 29.36s 2 SKY EAGLE 6 68.4m 12.0m (0) 36.0m (0) 2:46.34 30.30s 31.55s

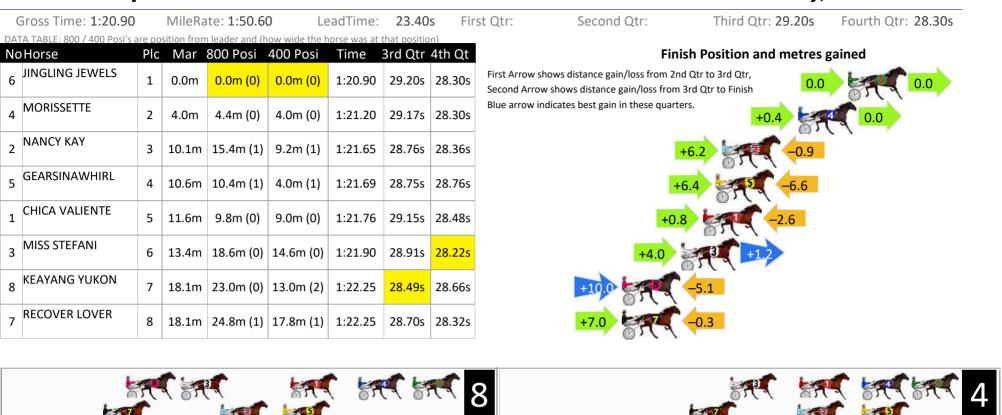





Pinjarra Race 3 Distance 2185m



RISE Digital, Harness Racing Australia nor the provider accepts any responsibility for the completeness or accuracy of any of the information contained herein, and makes no representations about its suitability for any particular purpose. Users should make their own judgements about those matters and/or seek independent advice. You assume all risks associated with use of data provided on this page



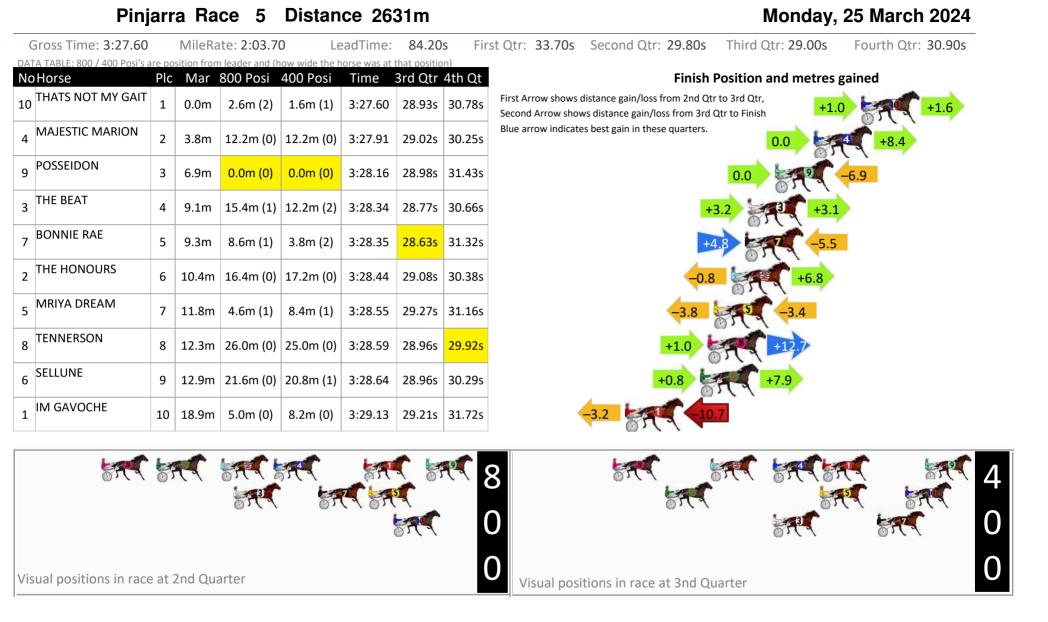




Pinjarra Race 4 Distance 1177m

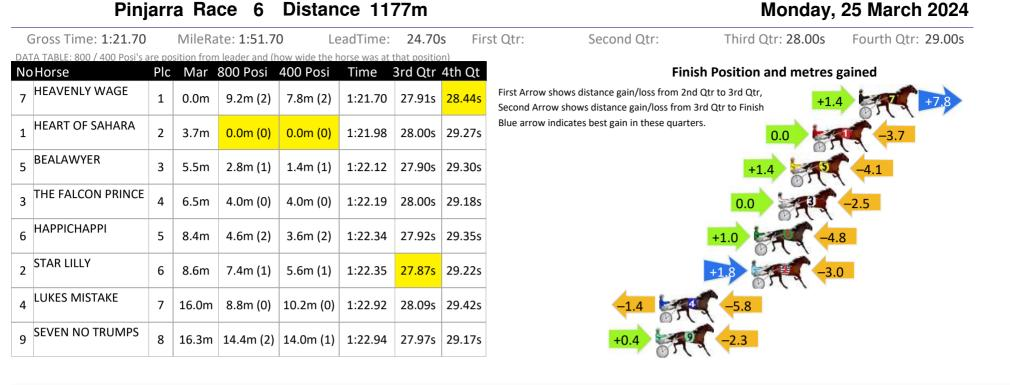



RISE Digital, Harness Racing Australia nor the provider accepts any responsibility for the completeness or accuracy of any of the information contained herein, and makes no representations about its suitability for any particular purpose. Users should make their own judgements about those matters and/or seek independent advice. You assume all risks associated with use of data provided on this page
















### Pinjarra Race 7 Distance 2185m Third Qtr: 27.90s Gross Time: 2:36.50 First Qtr: **31.60s** Second Qtr: **27.10s** Fourth Qtr: 29.60s MileRate: 1:55.20 LeadTime: 40.30s DATA TABLE: 800 / 400 Posi's are position from leader and (how wide the horse was at that position) NoHorse Plc Mar 800 Posi 400 Posi Time 3rd Qtr 4th Qt **Finish Position and metres gained** KOOLBARDI NAVAJO First Arrow shows distance gain/loss from 2nd Qtr to 3rd Qtr. 1 0.0m 17.0m (2) 0.0m (0) 2:36.50 26.68s 29.60s Second Arrow shows distance gain/loss from 3rd Qtr to Finish Blue arrow indicates best gain in these quarters. MAKE YOUR MARK 5 2 3.6m (1) 12.8m (0) 2:38.14 28.54s 30.21s 21.1m 8.3 YANKEEDELIGHT 3 3 38.5m 14.4m (1) 23.0m (1) 2:39.49 28.48s 30.74s DOCTOR CATHERINE 9 4 41.3m 11.0m (0) 29.8m (2) 2:39.70 29.22s 30.45s LENI ROSE 1 5 41.4m 6.8m (0) 26.8m (0) 2:39.71 29.30s 30.67s 2 LILLY LAGUNA 6 48.7m 8.4m (1) 27.2m (1) 2:40.28 29.20s 31.18s

30.54s





GO HOME JO

MALAKIE

7

8

55.0m

48.8m 18.0m (0) 36.0m (0)

0.0m (0) 22.4m (0)

2:40.29

2:40.77

29.16s

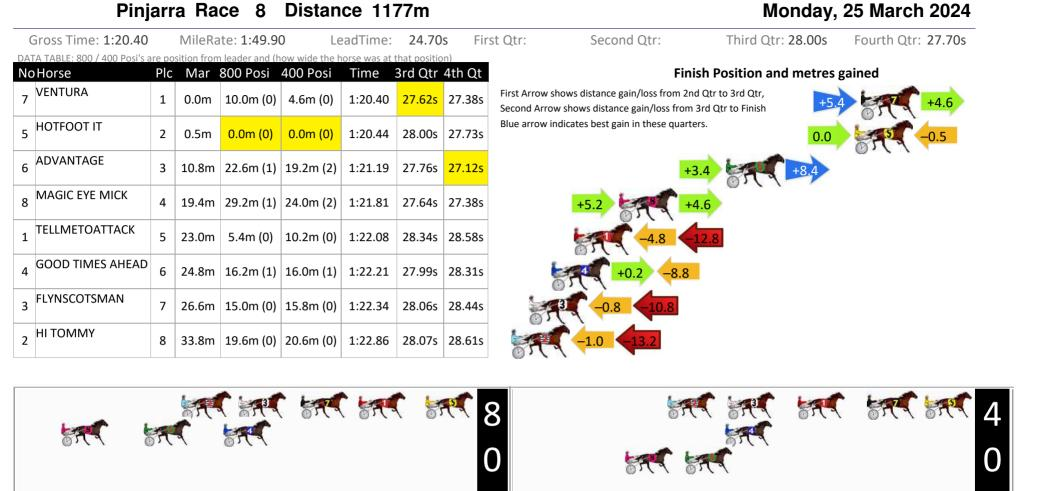
29.43s 32.00s

Δ

6



RISE Digital, Harness Racing Australia nor the provider accepts any responsibility for the completeness or accuracy of any of the information contained herein, and makes no representations about its suitability for any particular purpose. Users should make their own judgements about those matters and/or seek independent advice. You assume all risks associated with use of data provided on this page




Visual positions in race at 2nd Quarter

Visual positions in race at 3nd Quarter



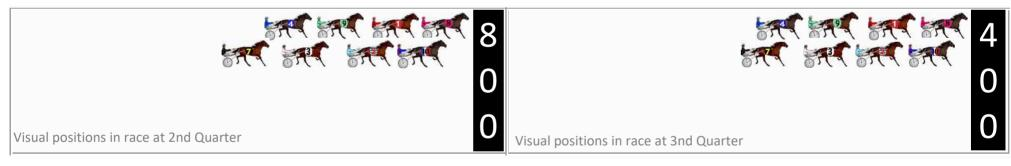








### Pinjarra Race 10 Distance 1177m Gross Time: 1:24.30 Third Qtr: 29.90s Fourth Qtr: 28.30s MileRate: 1:55.25 LeadTime: 26.10s First Qtr: Second Qtr: DATA TABLE: 800 / 400 Posi's are position from leader and (how wide the horse was at that position) NoHorse Plc Mar 800 Posi 400 Posi Time 3rd Qtr 4th Qt **Finish Position and metres gained** SLAMMA ALABAMA First Arrow shows distance gain/loss from 2nd Qtr to 3rd Qtr. 8 1 0.0m (0) 0.0m (0) 1:24.30 29.90s 28.30s 0.0m 0.0 0.0 Second Arrow shows distance gain/loss from 3rd Qtr to Finish Blue arrow indicates best gain in these guarters. YANKIE KEV 10 2 29.83s 28.26s 0.5m 2.0m (1) 1.0m (1) 1:24.34 +0.5INEEDA DRINK 1 3 1.8m 4.0m (0) 4.2m (0) 1:24.43 29.91s 28.13s MANGO TANGO 2 4 2.3m 6.0m (1) 5.2m (1) 1:24.47 29.84s 28.10s DISPATCHER 9 5 5.7m 8.4m (0) 9.0m (0) 1:24.72 29.94s 28.07s IDEAL IVANA З 6 7.8m 11.2m (1) 9.4m (1) 1:24.88 29.77s 28.19s ELEPHANT ROCK 7 11.7m 12.6m (0) 13.2m (0) 1:25.17 29.94s 28.19s **CUTTING ROSES** 8 19.3m 16.0m (1) 14.4m (1) 1:25.74 29.79s 28.64s







RISE Digital, Harness Racing Australia nor the provider accepts any responsibility for the completeness or accuracy of any of the information contained herein, and makes no representations about its suitability for any particular purpose. Users should make their own judgements about those matters and/or seek independent advice. You assume all risks associated with use of data provided on this page