Bunbury Race 1 Distance 1609m

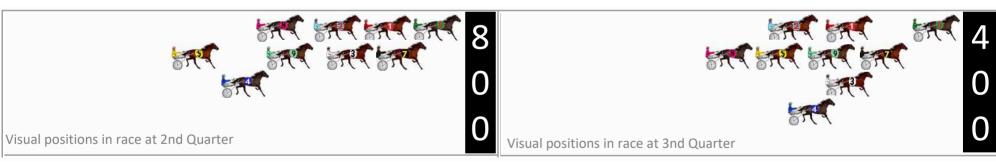
Wednesday, 10 April 2024

Gross Time: 1:59.60 MileRate: 1:59.60 LeadTime: 0.00s First Qtr: 28.60s Second Qtr: 31.20s Third Qtr: 28.60s Fourth Qtr: 31.30s

DATA TABLE: 800 / 400 Posi's are position from leader and (how wide the horse was at that position)

	Horse	Plc			400 Posi		3rd Qtr	
6	INFRINGEMENTNOTI CE	1	0.0m	0.0m (0)	0.0m (0)	1:59.60	28.60s	31.30s
4	WHEEL FAST	2	2.0m	15.4m (2)	10.0m (3)	1:59.76	28.22s	30.68s
5	MANGO TANGO	3	2.3m	19.4m (1)	12.6m (1)	1:59.79	28.13s	30.50s
3	THE THIRSTY VET	4	3.1m	7.0m (1)	7.0m (2)	1:59.85	28.61s	31.00s
9	CHALKY WHITE	5	4.3m	11.8m (1)	8.4m (1)	1:59.95	28.36s	30.98s
7	LUCIENNE	6	5.8m	3.0m (1)	4.2m (1)	2:00.07	28.68s	31.42s
8	ALWAYS BE TEDDY	7	6.6m	12.6m (0)	16.6m (1)	2:00.14	28.93s	30.52s
2	FIRST AIRBORNE	8	10.1m	8.0m (0)	11.6m (0)	2:00.43	28.87s	31.18s
1	CASSINI STAR	9	15.0m	4.0m (0)	7.0m (0)	2:00.83	28.80s	31.92s









Bunbury Race 2 Distance 1609m


Wednesday, 10 April 2024

Gross Time: 1:56.60 MileRate: 1:56.60 LeadTime: 0.00s First Qtr: 29.00s Second Qtr: 30.40s Third Qtr: 28.20s Fourth Qtr: 29.10s

DATA TABLE: 800 / 400 Posi's are position from leader and (how wide the horse was at that position)

	Horse	Plc			400 Posi		3rd Qtr	
2	CLASSNSMART	1	0.0m	0.0m (0)	0.0m (0)	1:56.60	28.20s	29.10s
11	RAPTOR RAIDER	2	6.4m	19.8m (1)	13.8m (2)	1:57.09	27.78s	28.56s
10	GOTA GOOD WARHOL	3	10.3m	15.6m (1)	9.8m (1)	1:57.39	27.79s	29.14s
3	CHICA VALIENTE	4	10.5m	6.8m (1)	5.6m (1)	1:57.40	28.11s	29.45s
5	STEP IT UP	5	13.1m	2.8m (1)	1.6m (1)	1:57.60	28.10s	29.93s
4	I SEE FIRE	6	15.4m	11.2m (1)	9.6m (0)	1:57.78	28.08s	29.52s
8	SWEET SASSYMOLASSY	7	21.3m	17.0m (0)	18.8m (0)	1:58.23	28.33s	29.28s
1	IMMACHULATE	8	21.9m	4.0m (0)	5.6m (0)	1:58.27	28.30s	30.28s
7	PETER ROMEO	9	23.3m	24.0m (1)	18.2m (1)	1:58.38	27.78s	29.47s
9	CAPITOL DAWN	10	83.1m	13.0m (0)	26.6m (0)	2:02.94	29.11s	33.19s

Finish Position and metres gained
First Arrow shows distance gain/loss from 2nd Qtr to 3rd Qtr, Second Arrow shows distance gain/loss from 3rd Qtr to Finish 0.0 0.0
Blue arrow indicates best gain in these quarters. +6.0 +7.4
+5.8 -0.5
+1.2 -4.9
+1.2 5 -11.5
+1.6
-1.8
-1.6 -16.3
+5.8 -5.1
-13.6 -56.5







Wednesday, 10 April 2024

Gross Time: 2:34.40 MileRate: 1:58.30 LeadTime: 36.00s First Qtr: 29.80s Second Qtr: 31.30s Third Qtr: 29.10s Fourth Qtr: 28.20s

DATA TABLE: 800 / 400 Posi's are position from leader and (how wide the horse was at that position)


No	Horse	Plc	Mar	800 Posi	400 Posi	Time	3rd Qtr	4th Qt
6	LINEBACKER	1	0.0m	0.0m (0)	0.0m (0)	2:34.40	29.10s	28.20s
3	MAJOR CORRIDA	2	17.3m	4.0m (0)	7.8m (0)	2:35.68	29.38s	28.87s
9	WALSH	3	24.8m	12.6m (0)	19.6m (0)	2:36.24	29.60s	28.56s
2	ALEXANDRA THEGREAT	4	28.4m	8.4m (0)	14.6m (0)	2:36.50	29.56s	29.17s
4	DIAMOND DANCE	5	31.1m	11.2m (1)	9.4m (1)	2:36.70	29.00s	29.72s
7	OUR SURROGATE	6	34.9m	15.2m (1)	16.2m (1)	2:36.99	29.19s	29.51s
11	STIRUP IRON JACK	7	35.8m	19.4m (1)	22.4m (2)	2:37.05	29.33s	29.14s
10	TINSELTOWN	8	37.0m	17.0m (0)	23.8m (0)	2:37.14	29.60s	29.13s
8	GRAPELLIES BOY	9	37.1m	21.0m (0)	27.8m (0)	2:37.15	29.59s	28.85s
1	KOPPER KOTE	10	61.6m	26.4m (0)	29.6m (1)	2:38.96	29.36s	30.44s
5	CATCH THE RED EYE	11	90.1m	7.2m (1)	25.8m (1)	2:41.08	30.50s	32.71s

Finish Position and metres gained

First Arrow shows distance gain/loss from 2nd Qtr to 3rd Qtr, Second Arrow shows distance gain/loss from 3rd Qtr to Finish



Second Arrow shows distance gain/loss from 3rd Qtr to Fig
Blue arrow indicates best gain in these quarts. -3.8 -9.5
-7.0 -5.2
-6.2 -13.8
+1.8 -21.7
-1.0 -18.7
-3.0 -13.4
-6.8 -13.2
-6.8 -9.3
-3.2 -32.0
18.6 -64.3







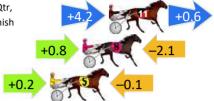
Gross Time: 2:33.90 MileRate: 1:57.90 LeadTime: 34.30s First Qtr: 30.80s Second Qtr: 30.20s Third Qtr: 29.20s Fourth Qtr: 29.40s


DATA TABLE: 800 / 400 Posi's are position from leader and (how wide the horse was at that position)

No	Horse	Plc	Mar	800 Posi	400 Posi	Time	3rd Qtr	4th Qt
11	CAPTAIN BLIGH	1	0.0m	4.8m (2)	0.6m (1)	2:33.90	28.89s	29.36s
8	ROMAN LEGION	2	2.1m	0.8m (1)	0.0m (0)	2:34.06	29.14s	29.55s
5	THE BEAUDSTER	3	4.7m	4.8m (1)	4.6m (0)	2:34.26	29.19s	29.41s
10	UNDER THE STARZZZ	4	19.2m	9.2m (2)	5.0m (1)	2:35.38	28.89s	30.44s
2	SUKHOVEY WINDSTORM	5	27.6m	17.0m (0)	19.2m (2)	2:36.03	29.36s	30.01s
6	CODENAME MARCUS	6	28.2m	0.0m (0)	9.0m (0)	2:36.07	29.85s	30.80s
7	BRODIE BOY	7	28.3m	8.4m (1)	11.4m (1)	2:36.08	29.41s	30.64s
1	SWEET DUNCAN	8	35.8m	13.0m (0)	15.2m (1)	2:36.66	29.36s	30.91s
3	KEAYANG YUKON	9	36.7m	4.0m (0)	13.4m (0)	2:36.73	29.88s	31.10s
4	IM ROCKIN ROD	10	36.9m	8.0m (0)	18.4m (0)	2:36.74	29.95s	30.75s
9	TIMES TICKIN	11	41.3m	19.2m (1)	15.2m (2)	2:37.08	28.90s	31.31s
12	BONSCO CIRCUS	12	68.7m	13.2m (1)	9.0m (2)	2:39.20	28.88s	33.76s

Finish Position and metres gained

First Arrow shows distance gain/loss from 2nd Qtr to 3rd Qtr, Second Arrow shows distance gain/loss from 3rd Qtr to Finish Blue arrow indicates best gain in these quarters.







Visual positions in race at 2nd Quarter



Visual positions in race at 3nd Quarter





RISE Digital, Harness Racing Australia nor the provider accepts any responsibility for the completeness or accuracy of any of the information contained herein, and makes no representations about its suitability for any particular purpose. Users should make their own judgements about those matters and/or seek independent advice. You assume all risks associated with use of data provided on this page

Bunbury Race 5 Distance 2569m

Wednesday, 10 April 2024

Gross Time: 3:09.70 MileRate: 1:58.80 LeadTime: 71.60s First Qtr: 30.50s Second Qtr: 29.50s Third Qtr: 28.90s Fourth Qtr: 29.20s

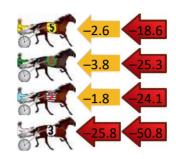
DATA TABLE: 800 / 400 Posi's are position from leader and (how wide the horse was at that position)

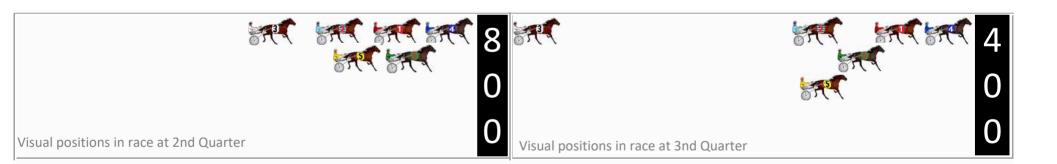
No	Horse	Plc	Mar	800 Posi	400 Posi	Time	3rd Qtr	4th Qt
4	MAGNUS VICTOR	1	0.0m	0.0m (0)	0.0m (0)	3:09.70	28.90s	29.20s
1	MAUNGATAHI	2	1.5m	4.2m (0)	4.0m (0)	3:09.81	28.89s	29.02s
5	SPORT SPORT SPORT	3	28.6m	7.4m (1)	10.0m (2)	3:11.89	29.08s	30.55s
6	GREGARMY	4	32.3m	3.2m (1)	7.0m (1)	3:12.17	29.16s	31.04s
2	FOLLOW THE MUSIC	5	34.7m	8.8m (0)	10.6m (0)	3:12.36	29.02s	30.95s
3	IDEAL SECRET	6	90.8m	14.2m (0)	40.0m (0)	3:16.65	30.74s	32.89s

Finish Position and metres gained

First Arrow shows distance gain/loss from 2nd Qtr to 3rd Qtr, Second Arrow shows distance gain/loss from 3rd Qtr to Finish Blue arrow indicates best gain in these quarters.













Gross Time: 2:38.90 MileRate: 2:01.70 LeadTime: 37.40s First Qtr: 32.10s Second Qtr: 30.00s Third Qtr: 29.00s Fourth Qtr: 30.40s

DATA TABLE: 800 / 400 Posi's are position from leader and (how wide the horse was at that position)

	Horse	Plc			400 Posi		3rd Qtr	
10	FORTY SEVEN BLUE	1	0.0m	2.4m (1)	3.0m (1)	2:38.90	29.05s	30.17s
3	INEEDA DRINK	2	0.4m	0.0m (0)	0.0m (0)	2:38.93	29.00s	30.43s
9	ESCAPEFROMREALIT Y	3	7.5m	15.2m (1)	8.2m (2)	2:39.50	28.48s	30.35s
1	LUCY HELEN	4	11.7m	4.4m (0)	9.4m (0)	2:39.83	29.37s	30.57s
11	VEEFORVICTORY	5	12.9m	12.8m (0)	14.6m (0)	2:39.93	29.14s	30.27s
8	VISITING HOURS	6	17.7m	8.8m (0)	13.4m (1)	2:40.31	29.33s	30.72s
4	PLASTERED	7	18.4m	6.6m (1)	9.0m (1)	2:40.36	29.16s	31.11s
12	KINSAABI	8	18.5m	19.0m (1)	14.8m (2)	2:40.37	28.68s	30.68s
5	ADDA LUCKY BOY	9	19.0m	21.2m (0)	19.6m (2)	2:40.41	28.88s	30.35s
7	LITTLEALBIETROTTER	10	28.2m	17.0m (0)	19.2m (0)	2:41.14	29.15s	31.08s
2	CAPPY THE FIREY	11	68.0m	11.2m (1)	19.2m (1)	2:44.31	29.51s	34.09s
6	AITCH ROCKS	12	89.5m	23.0m (1)	40.0m (0)	2:46.02	30.17s	34.14s









RISE Digital, Harness Racing Australia nor the provider accepts any responsibility for the completeness or accuracy of any of the information contained herein, and makes no representations about its suitability for any particular purpose. Users should make their own judgements about those matters and/or seek independent advice. You assume all risks associated with use of data provided on this page

Bunbury Race 7 Distance 1609m

Wednesday, 10 April 2024

Gross Time: 1:56.80 MileRate: 1:56.80 LeadTime: 0.00s First Qtr: 28.70s Second Qtr: 30.20s Third Qtr: 29.50s Fourth Qtr: 28.50s

DATA TABLE: 800 / 400 Posi's are position from leader and (how wide the horse was at that position)

No	Horse	Plc	Mar	800 Posi	400 Posi	Time	3rd Qtr	4th Qt
3	RAJAH ROCKS	1	0.0m	0.0m (0)	0.0m (0)	1:56.80	29.50s	28.50s
1	ITSOKTOBEGREY	2	17.2m	4.2m (0)	6.0m (0)	1:58.09	29.64s	29.29s
8	BROOKVALEGIRL	3	33.4m	17.2m (0)	21.2m (1)	1:59.30	29.80s	29.36s
7	MALDAZA	4	38.5m	12.6m (0)	18.4m (0)	1:59.68	29.94s	29.92s
6	LUNETTA	5	42.1m	8.4m (0)	12.4m (0)	1:59.95	29.83s	30.60s
4	HURRICANEHOPE	6	43.3m	22.6m (0)	15.6m (1)	2:00.04	29.03s	30.46s
2	PERFECT MOVE	7	82.6m	7.2m (1)	9.6m (1)	2:02.98	29.76s	33.67s

Finish Position and metres gained

First Arrow shows distance gain/loss from 2nd Qtr to 3rd Qtr, Second Arrow shows distance gain/loss from 3rd Qtr to Finish





