Gloucester Park Race 1 Distance 2130m


Tuesday, 2 April 2024

Gross Time: 2:37.30 MileRate: 1:58.80 LeadTime: 38.00s First Qtr: 31.10s Second Qtr: 30.60s Third Qtr: 28.30s Fourth Qtr: 29.30s

DATA TABLE: 800 / 400 Posi's are position from leader and (how wide the horse was at that position)

No	Horse	Plc	Mar	800 Posi	400 Posi	Time	3rd Qtr	4th Qt
2	HES A COOL MACH	1	0.0m	0.0m (1)	0.0m (1)	2:37.30	28.30s	29.30s
4	AMERICAN DUTCHESS	2	9.3m	4.6m (1)	5.9m (1)	2:38.01	28.40s	29.59s
1	NANCY KAY	3	12.8m	0.9m (0)	3.9m (0)	2:38.28	28.52s	30.01s
3	ROCKINTHEBOX	4	16.9m	5.1m (0)	8.9m (0)	2:38.60	28.58s	29.96s
8	LETS ROCK TONIGHT	5	17.2m	8.8m (1)	11.8m (2)	2:38.62	28.52s	29.78s
5	IMMACHULATE	6	17.5m	9.1m (0)	11.5m (1)	2:38.64	28.48s	29.82s
6	FIORD	7	20.2m	13.4m (0)	16.5m (1)	2:38.85	28.54s	29.67s
9	JOHNNY LOMBO	8	22.3m	2.0m (2)	7.0m (2)	2:39.01	28.66s	30.51s
7	DUNAMIS	9	25.9m	6.8m (2)	13.2m (3)	2:39.29	28.76s	30.35s

Finish Position and metres gained First Arrow shows distance gain/loss from 2nd Qtr to 3rd Qtr, Second Arrow shows distance gain/loss from 3rd Qtr to Finish Blue arrow indicates best gain in these quarters. -1.3 -3.4 -3.4 -3.4 -3.4 -3.6 -3.7 -3.7








Gross Time: 2:38.40 MileRate: 1:59.70 LeadTime: 38.00s First Qtr: 32.40s Second Qtr: 30.70s Third Qtr: 28.60s Fourth Qtr: 28.70s

DATA TABLE: 800 / 400 Posi's are position from leader and (how wide the horse was at that position)

No	Horse	Plc	Mar	800 Posi	400 Posi	Time	3rd Qtr	4th Qt
1	MEGA MACH	1	0.0m	0.0m (0)	0.0m (0)	2:38.40	28.60s	28.70s
2	CAVALRY CALL	2	5.4m	4.8m (0)	5.9m (0)	2:38.81	28.68s	28.69s
3	FIREPLAY	3	13.2m	4.8m (1)	6.5m (1)	2:39.39	28.72s	29.23s
9	JILLIBY JAKE	4	17.0m	0.6m (1)	2.6m (1)	2:39.68	28.74s	29.80s
6	HES ROYAL BLUE	5	19.3m	18.0m (0)	17.4m (0)	2:39.85	28.56s	28.91s
5	DWAYNE	6	21.1m	13.8m (0)	12.4m (0)	2:39.99	28.50s	29.41s
8	ISAIDBOO	7	25.1m	14.1m (1)	15.2m (2)	2:40.29	28.68s	29.51s
4	LUKES MISTAKE	8	25.7m	9.6m (1)	10.7m (2)	2:40.34	28.68s	29.87s
7	BATAVIA BLACKHOLE	9	33.7m	18.9m (1)	20.0m (1)	2:40.94	28.68s	29.82s
10	THE FALCON PRINCE	10	34.2m	8.7m (0)	13.2m (1)	2:40.98	28.92s	30.33s

Finish Position and metres gained First Arrow shows distance gain/loss from 2nd Qtr to 3rd Qtr, Second Arrow shows distance gain/loss from 3rd Qtr to Finish Blue arrow indicates best gain in these quarters. -1.1 -1.7 -1.7 -2.0 -1.4 -1.9 -1.1 -1.0 -1.1 -







Gloucester Park Race 3 Distance 2130m

Tuesday, 2 April 2024

Gross Time: 2:37.50 MileRate: 1:59.00 LeadTime: 36.60s First Qtr: 31.30s Second Qtr: 30.90s Third Qtr: 29.40s Fourth Qtr: 29.30s

DATA TABLE: 800 / 400 Posi's are position from leader and (how wide the horse was at that position)

	Horse	Plc			400 Posi		3rd Qtr	
8	EYE BETTER	1	0.0m	16.7m (0)	18.1m (0)	2:37.50	29.50s	27.98s
10	MAJOR CORRIDA	2	1.8m	12.9m (0)	14.3m (0)	2:37.64	29.50s	28.40s
7	CACHINNATION	3	0.4m	0.0m (0)	0.0m (0)	2:37.53	29.40s	29.33s
9	BEYOND BLING	4	4.1m	6.0m (1)	5.8m (2)	2:37.82	29.38s	29.19s
5	MY LITTLE BIG MAN	5	4.3m	4.1m (0)	4.4m (0)	2:37.83	29.42s	29.31s
3	TORREVEAN VELOCE	6	7.2m	14.0m (1)	14.0m (1)	2:38.05	29.40s	28.83s
4	THE LIGHTNING STRIKE	7	7.3m	2.2m (1)	3.1m (1)	2:38.06	29.46s	29.64s
2	GOTA GOOD WARHOL	8	8.1m	9.9m (1)	9.6m (1)	2:38.12	29.38s	29.22s
1	CRACKA TINNY	9	26.3m	8.5m (0)	9.3m (0)	2:39.52	29.46s	30.64s

Finish Position and metres gained





4

Visual positions in race at 3nd Quarter





Gross Time: 2:37.80 MileRate: 1:59.20 LeadTime: 38.10s First Qtr: 32.00s Second Qtr: 31.70s Third Qtr: 28.60s Fourth Qtr: 27.40s

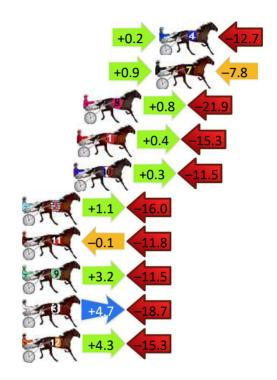
DATA TABLE: 800 / 400 Posi's are position from leader and (how wide the horse was at that position)

No	Horse	Plc	Mar	800 Posi	400 Posi	Time	3rd Qtr	4th Qt
6	STARLIGHT DREAM	1	0.0m	6.5m (1)	5.5m (1)	2:37.80	28.52s	27.02s
5	SWEET VIVIENNE	2	0.8m	0.0m (0)	0.0m (0)	2:37.86	28.60s	27.46s
4	ALFA PRINCESS	3	17.0m	4.5m (0)	4.3m (0)	2:39.03	28.58s	28.33s
7	ADORE ME SOME MORE	4	17.3m	10.4m (1)	9.5m (1)	2:39.05	28.52s	27.99s
8	SPORTING GRACE	5	23.1m	2.0m (1)	1.2m (1)	2:39.47	28.54s	28.98s
1	CHEAP THRILLZ	6	23.6m	8.7m (0)	8.3m (0)	2:39.50	28.56s	28.52s
10	JOLTED CHARM	7	23.9m	12.7m (0)	12.4m (0)	2:39.52	28.56s	28.26s
2	CELEBRITY CHEF	8	30.1m	15.2m (1)	14.1m (1)	2:39.97	28.50s	28.59s
11	MONTEGO	9	30.2m	18.3m (0)	18.4m (0)	2:39.98	28.58s	28.30s
9	PENTHOUSE	10	31.4m	23.1m (0)	19.9m (1)	2:40.06	28.34s	28.28s
3	ROCKIN THE TREND	11	33.4m	19.4m (1)	14.7m (2)	2:40.21	28.24s	28.78s
12	LENI ROSE	12	34.9m	23.9m (1)	19.6m (2)	2:40.32	28.26s	28.55s

Finish Position and metres gained

First Arrow shows distance gain/loss from 2nd Qtr to 3rd Qtr, Second Arrow shows distance gain/loss from 3rd Qtr to Finish Blue arrow indicates best gain in these quarters.







Visual positions in race at 2nd Quarter



Visual positions in race at 3nd Quarter





RISE Digital, Harness Racing Australia nor the provider accepts any responsibility for the completeness or accuracy of any of the information contained herein, and makes no representations about its suitability for any particular purpose. Users should make their own judgements about those matters and/or seek independent advice. You assume all risks associated with use of data provided on this page

Gloucester Park Race 5 Distance 2130m


Tuesday, 2 April 2024


Third Otr: 29.40s Gross Time: 2:37.00 MileRate: 1:58.60 First Qtr: 31.30s Second Qtr: 31.40s Fourth Qtr: 28.30s LeadTime: 36.60s

DATA TABLE: 800 / 400 Posi's are position from leader and (how wide the horse was at that position)

No	Horse	Plc	Mar	800 Posi	400 Posi	Time	3rd Qtr	4th Qt
2	IDEAL TOMADO	1	0.0m	0.0m (0)	0.0m (0)	2:37.00	29.40s	28.30s
10	ALTA RHETT	2	1.8m	8.2m (0)	8.7m (0)	2:37.13	29.42s	27.81s
1	GOOD TIMES AHEAD	3	9.2m	4.1m (0)	4.5m (0)	2:37.68	29.42s	28.66s
12	ALL AUSSIE MACH	4	13.3m	12.3m (0)	12.3m (0)	2:37.99	29.38s	28.41s
8	LOUIE LEBEAU	5	15.2m	11.5m (2)	9.8m (2)	2:38.13	29.26s	28.73s
5	ALFA PRINCE	6	15.4m	1.4m (1)	3.1m (1)	2:38.15	29.52s	29.22s
4	GEE SMITH	7	16.0m	9.9m (1)	13.1m (1)	2:38.19	29.62s	28.55s
3	DEEORSE	8	23.5m	13.7m (1)	13.7m (2)	2:38.75	29.38s	29.06s
9	IFEEL SIKDARL	9	25.9m	7.1m (2)	5.6m (2)	2:38.93	29.28s	29.82s
7	HERE COMES SHARKIE	10	26.4m	5.5m (1)	9.0m (1)	2:38.96	29.64s	29.62s
11	HOTFOOT IT	11	31.8m	18.1m (1)	18.4m (1)	2:39.36	29.40s	29.34s
6	BALTIC ACE	12	32.6m	16.4m (0)	18.4m (0)	2:39.42	29.52s	29.40s

Finish Position and metres gained









RISE Digital, Harness Racing Australia nor the provider accepts any responsibility for the completeness or accuracy of any of the information any particular purpose. Users should make their own judgements about associated with use of data provided on this page

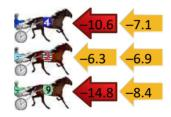
Gross Time: 2:38.80 MileRate: 2:00.00 LeadTime: 38.00s First Qtr: 31.00s Second Qtr: 30.30s Third Qtr: 28.90s Fourth Qtr: 30.60s


DATA TABLE: 800 / 400 Posi's are position from leader and (how wide the horse was at that position)

No	Horse	Plc	Mar	800 Posi	400 Posi	Time	3rd Qtr	4th Qt
6	BITOFDUTCHCOURA GE	1	0.0m	0.0m (0)	0.0m (0)	2:38.80	28.90s	30.60s
10	ZUEDE	2	0.2m	10.6m (1)	10.6m (0)	2:38.82	28.92s	29.84s
8	ABSOLUTE DELIGHT	3	0.8m	6.1m (1)	8.1m (1)	2:38.86	29.06s	30.06s
5	TRUNKEY FETCH	4	2.4m	14.8m (1)	13.6m (1)	2:38.99	28.84s	29.79s
1	AXLE ROCKS	5	3.3m	5.6m (0)	4.3m (0)	2:39.06	28.82s	30.54s
3	CLASSNSMART	6	6.1m	1.7m (1)	3.6m (1)	2:39.29	29.04s	30.83s
7	SHES A LUCKY PENNY	7	9.3m	19.8m (0)	24.6m (1)	2:39.54	29.30s	29.52s
4	FARRIERS TROUBLE	8	28.3m	10.6m (2)	21.2m (2)	2:41.07	29.70s	31.30s
2	MINNENOOKA	9	28.8m	15.6m (0)	21.9m (0)	2:41.11	29.40s	31.29s
9	BRAVO CHRISTIANO	10	43.3m	20.1m (1)	34.9m (1)	2:42.27	30.04s	31.49s

Finish Position and metres gained











Gloucester Park Race 7 Distance 2130m


Tuesday, 2 April 2024

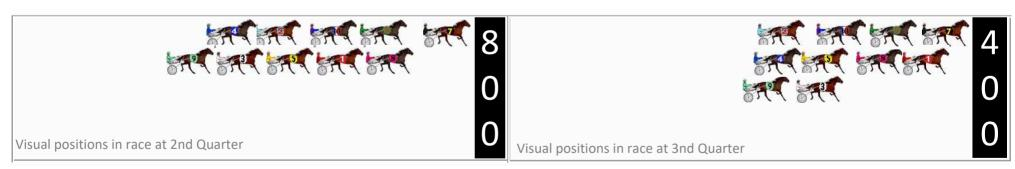
Gross Time: 2:41.30 MileRate: 2:01.90 LeadTime: 39.00s First Qtr: 30.80s Second Qtr: 30.70s Third Qtr: 30.10s Fourth Qtr: 30.70s

DATA TABLE: 800 / 400 Posi's are position from leader and (how wide the horse was at that position)

No	Horse	Plc	Mar	800 Posi	400 Posi	Time	3rd Qtr	4th Qt
1	SWEETEST THING	1	0.0m	8.6m (1)	1.6m (1)	2:41.30	29.58s	30.58s
6	THE PROTOTYPE	2	1.4m	5.1m (0)	4.2m (0)	2:41.41	30.04s	30.49s
10	SHES A DACTYL	3	1.5m	9.1m (0)	8.5m (0)	2:41.42	30.06s	30.18s
3	IDEAL IVANA	4	3.0m	16.6m (1)	10.1m (2)	2:41.54	29.62s	30.18s
9	DISPATCHER	5	5.1m	20.6m (1)	14.4m (2)	2:41.71	29.64s	30.03s
4	ALTA RAPIDO	6	7.1m	17.4m (0)	13.5m (1)	2:41.87	29.82s	30.25s
7	SUN AND SAND	7	13.0m	0.0m (0)	0.0m (0)	2:42.34	30.10s	31.74s
8	CUTTING ROSES	8	17.9m	4.6m (1)	5.3m (1)	2:42.74	30.16s	31.74s
2	RUN STELLA RUN	9	23.1m	13.6m (0)	13.2m (0)	2:43.16	30.08s	31.56s
5	ALLY ROCKS	10	25.6m	12.6m (1)	9.7m (1)	2:43.36	29.89s	32.02s

Finish Position and metres gained









Gloucester Park Race 8 Distance 1730m

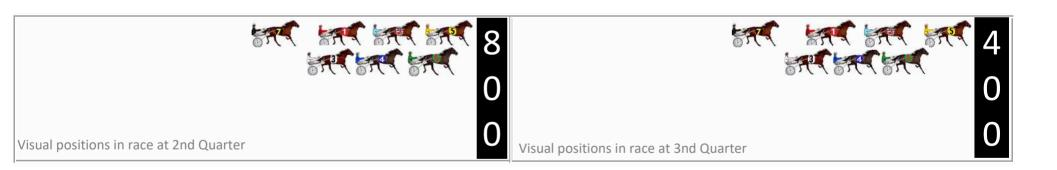
Tuesday, 2 April 2024

Gross Time: 2:03.90 MileRate: 1:55.30 LeadTime: 7.50s First Qtr: 29.70s Second Qtr: 29.10s Third Qtr: 28.90s Fourth Qtr: 28.70s

DATA TABLE: 800 / 400 Posi's are position from leader and (how wide the horse was at that position)

No	Horse	Plc	Mar	800 Posi	400 Posi	Time	3rd Qtr	4th Qt
5	DARK EYES	1	0.0m	0.0m (0)	0.0m (0)	2:03.90	28.90s	28.70s
2	ROCK ROSIE ROCK	2	6.5m	4.2m (0)	4.8m (0)	2:04.39	28.94s	28.85s
7	I CROSS MY HEART	3	12.3m	13.9m (0)	15.4m (0)	2:04.83	29.00s	28.53s
1	TEMPT THE STARS	4	13.3m	8.6m (0)	9.5m (0)	2:04.90	28.96s	29.02s
4	DEL BOCAVISTA BAY	5	16.1m	5.6m (1)	7.3m (1)	2:05.11	29.02s	29.39s
6	UBEEN THUNDASTRUCK	6	17.0m	1.4m (1)	3.4m (1)	2:05.18	29.04s	29.74s
3	PRINCESS MICKAYLA	7	17.2m	9.5m (1)	11.2m (1)	2:05.20	29.02s	29.19s

Finish Position and metres gained First Arrow shows distance gain/loss from 2nd Qtr to 3rd Qtr, Second Arrow shows distance gain/loss from 3rd Qtr to Finish Blue arrow indicates best gain in these quarters. -0.6 -1.7 -1.5 -3.8 -1.7 -8.8 -2.0 -1.7 -1.6 -1.7 -1.6 -1.7







Gloucester Park Race 9 Distance 2503m

Tuesday, 2 April 2024

Gross Time: 3:13.10 MileRate: 2:03.10 LeadTime: 70.40s First Qtr: 31.40s Second Qtr: 29.90s Third Qtr: 30.80s Fourth Qtr: 30.60s

DATA TABLE: 800 / 400 Posi's are position from leader and (how wide the horse was at that position)

No	Horse	Plc	Mar	800 Posi	400 Posi	Time	3rd Qtr	4th Qt
6	THATS NOT MY GAIT	1	0.0m	2.2m (1)	0.0m (1)	3:13.10	30.64s	30.60s
4	ABUNDANCE	2	0.4m	4.3m (0)	3.9m (1)	3:13.13	30.78s	30.33s
2	SELLUNE	3	11.1m	9.2m (0)	7.1m (2)	3:13.99	30.66s	30.95s
3	ELISH STAR	4	43.6m	24.5m (0)	28.8m (0)	3:16.59	31.18s	31.89s
5	POSSEIDON	5	44.8m	0.0m (0)	5.2m (0)	3:16.69	31.20s	33.79s
1	MAJESTIC MARION	6	74.4m	42.0m (0)	49.8m (0)	3:19.06	31.48s	32.76s

Finish Position and metres gained

First Arrow shows distance gain/loss from 2nd Qtr to 3rd Qtr, Second Arrow shows distance gain/loss from 3rd Qtr to Finish Blue arrow indicates best gain in these quarters.



