Gross Time: 2:34.20 MileRate: 1:56.50 LeadTime: 36.90s First Qtr: 29.50s Second Qtr: 29.70s Third Qtr: 29.30s Fourth Qtr: 28.80s

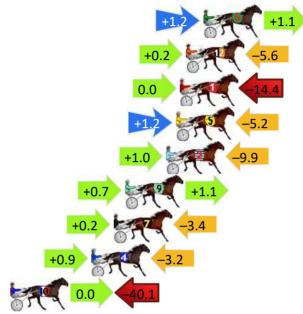
DATA TABLE: 800 / 400 Posi's are position from leader and (how wide the horse was at that position)

No	Horse	Plc	Mar	800 Posi	400 Posi	Time	3rd Qtr	4th Qt
3	MARBEECHSAM	1	0.0m	12.6m (0)	12.2m (0)	2:34.20	29.26s	27.92s
11	SISTA SAMMY	2	2.1m	2.5m (1)	1.7m (1)	2:34.36	29.24s	28.84s
6	PER ARDUA AD ASTRA	3	12.5m	14.8m (1)	13.6m (1)	2:35.14	29.20s	28.76s
12	ADDA SPOILT MAJOR	4	13.9m	8.5m (0)	8.3m (0)	2:35.25	29.28s	29.25s
1	CHACO EAGLE	5	14.4m	0.0m (0)	0.0m (0)	2:35.29	29.30s	29.89s
5	BEE JAYS BOY	6	14.7m	10.7m (1)	9.5m (1)	2:35.31	29.20s	29.23s
2	FRANCO ENCORE	7	15.5m	6.6m (1)	5.6m (1)	2:35.37	29.22s	29.57s
9	TUBBS FARQUHAR	8	18.8m	20.6m (0)	19.9m (0)	2:35.62	29.24s	28.78s
7	DUTY BOUND	9	19.7m	16.5m (0)	16.3m (0)	2:35.69	29.28s	29.11s
4	WALL STREET GIRL	10	21.5m	19.2m (1)	18.3m (1)	2:35.83	29.22s	29.10s
10	LOUCID DREAMS	11	44.5m	4.4m (0)	4.4m (0)	2:37.56	29.30s	31.84s

### **Finish Position and metres gained**

First Arrow shows distance gain/loss from 2nd Qtr to 3rd Qtr, Second Arrow shows distance gain/loss from 3rd Qtr to Finish Blue arrow indicates best gain in these quarters.







Visual positions in race at 2nd Quarter



Visual positions in race at 3nd Quarter





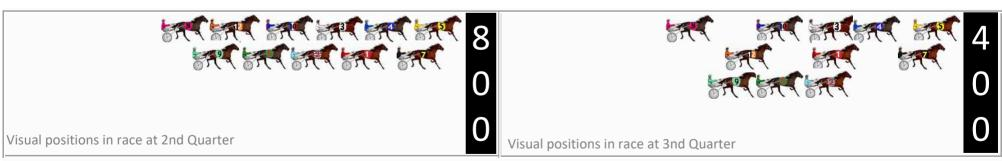
RISE Digital, Harness Racing Australia nor the provider accepts any responsibility for the completeness or accuracy of any of the information contained herein, and makes no representations about its suitability for any particular purpose. Users should make their own judgements about those matters and/or seek independent advice. You assume all risks associated with use of data provided on this page

Gross Time: 2:32.60 MileRate: 1:55.30 LeadTime: 36.00s First Qtr: 30.40s Second Qtr: 28.50s Third Qtr: 28.50s Fourth Qtr: 29.20s

DATA TABLE: 800 / 400 Posi's are position from leader and (how wide the horse was at that position)

	TA TABLE: 800 / 400 Posi's a Horse	Plc			400 Posi		3rd Qtr	
3	MACHLANI	1	0.0m	7.9m (0)	8.4m (0)	2:32.60	28.54s	28.60s
7	LUSAKA	2	1.4m	1.4m (1)	1.2m (1)	2:32.71	28.48s	29.23s
5	COWBOYS N BANDITS	3	6.9m	0.0m (0)	0.0m (0)	2:33.13	28.50s	29.73s
8	OCTOBER REIGN	4	9.4m	20.3m (0)	19.8m (0)	2:33.32	28.48s	28.50s
10	HENWOOD BAY	5	9.8m	11.9m (0)	12.6m (0)	2:33.35	28.56s	29.05s
9	SHOWPONY	6	10.4m	17.8m (1)	16.5m (2)	2:33.40	28.42s	28.81s
2	RUPERT OF LINCOLN	7	11.2m	9.9m (1)	8.7m (2)	2:33.46	28.42s	29.43s
6	THOMSON BAY	8	11.4m	13.8m (1)	12.6m (2)	2:33.47	28.42s	29.17s
4	YANKEE LINCOLN	9	12.4m	4.0m (0)	4.8m (0)	2:33.55	28.56s	29.81s
12	STREET APPEAL	10	12.7m	16.4m (0)	15.1m (1)	2:33.57	28.42s	29.09s
1	ROCKABALL	11	31.3m	5.9m (1)	8.1m (1)	2:35.00	28.66s	31.02s

### 







Gross Time: 2:33.20 MileRate: 1:55.70 LeadTime: 37.10s First Qtr: 29.70s Second Qtr: 30.00s Third Qtr: 28.00s Fourth Qtr: 28.40s

DATA TABLE: 800 / 400 Posi's are position from leader and (how wide the horse was at that position)

No	Horse	Plc	Mar	800 Posi	400 Posi	Time	3rd Qtr	4th Qt
1	MIKI JET	1	0.0m	0.0m (0)	0.0m (0)	2:33.20	28.00s	28.40s
10	THE MIKI TAKER	2	2.0m	4.6m (0)	4.0m (0)	2:33.35	27.96s	28.27s
11	NULLARBOR NAVAJO	3	2.7m	8.3m (0)	7.7m (0)	2:33.40	27.96s	28.06s
4	ARMA XFACTOR	4	7.3m	0.6m (1)	2.3m (1)	2:33.74	28.12s	28.78s
12	REGAL CHEVAL	5	8.6m	12.4m (0)	12.0m (0)	2:33.84	27.98s	28.20s
- X	IMA FIVESTAR GENERAL	6	9.3m	16.4m (0)	15.7m (0)	2:33.89	27.96s	27.99s
9	HAMPTON BANNER	7	11.0m	5.2m (1)	7.2m (1)	2:34.02	28.14s	28.72s
5	HOPPYS WAY	8	11.2m	14.1m (1)	15.0m (1)	2:34.04	28.07s	28.18s
3	SKYLOU	9	11.8m	4.0m (2)	4.6m (2)	2:34.08	28.04s	28.96s
6	FLYING RUMOUR	10	12.2m	9.8m (1)	11.2m (1)	2:34.11	28.10s	28.53s
7	HECTOR	11	13.4m	7.8m (2)	8.6m (2)	2:34.20	28.06s	28.80s

### Finish Position and metres gained





Visual positions in race at 2nd Quarter



Visual positions in race at 3nd Quarter




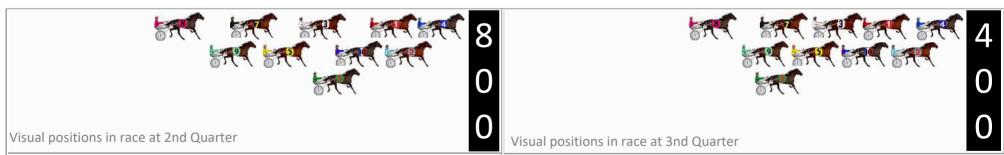


Gross Time: 2:01.20 MileRate: 1:52.80 LeadTime: 7.50s First Qtr: 27.90s Second Qtr: 29.20s Third Qtr: 27.90s Fourth Qtr: 28.70s

DATA TABLE: 800 / 400 Posi's are position from leader and (how wide the horse was at that position)

	Horse	Plc			400 Posi		3rd Qtr	
10	BET THE HOUSE	1	0.0m	6.6m (1)	6.0m (1)	2:01.20	27.86s	28.28s
3	GREVIS	2	3.9m	9.5m (0)	8.3m (0)	2:01.49	27.82s	28.41s
1	MENEMSHA	3	4.1m	3.8m (0)	4.3m (0)	2:01.51	27.94s	28.71s
2	OPAL HUNTER	4	7.1m	2.6m (1)	2.0m (1)	2:01.73	27.86s	29.09s
5	THELITTLE MASTER	5	8.2m	12.4m (1)	10.0m (1)	2:01.82	27.74s	28.62s
9	THENU CAME ALONG	6	8.5m	16.7m (1)	14.0m (1)	2:01.84	27.72s	28.36s
4	HEEZ A VIBE	7	13.6m	0.0m (0)	0.0m (0)	2:02.22	27.90s	29.72s
7	GAITCRASHER	8	20.0m	15.0m (0)	12.5m (0)	2:02.71	27.74s	29.33s
8	GO MARIO	9	25.0m	21.1m (0)	18.2m (0)	2:03.08	27.72s	29.30s
6	TEN TO THE DOZEN	10	32.0m	8.4m (2)	12.9m (2)	2:03.61	28.22s	30.21s










Gross Time: 2:31.70 MileRate: 1:54.60 LeadTime: 35.00s First Qtr: 30.80s Second Qtr: 29.90s Third Qtr: 28.40s Fourth Qtr: 27.60s

DATA TABLE: 800 / 400 Posi's are position from leader and (how wide the horse was at that position)

No	Horse	Plc	Mar	800 Posi	400 Posi	Time	3rd Qtr	4th Qt
6	MINSTREL	1	0.0m	0.6m (1)	0.3m (1)	2:31.70	28.38s	27.58s
4	TENZING BROMAC	2	0.4m	0.0m (0)	0.0m (0)	2:31.73	28.40s	27.63s
5	LAVRA JOE	3	1.4m	4.3m (1)	4.6m (1)	2:31.80	28.42s	27.38s
1	MIGHTY RONALDO	4	3.9m	8.2m (0)	7.8m (0)	2:31.98	28.36s	27.34s
3	TRICKY MIKI	5	4.5m	4.3m (0)	4.0m (0)	2:32.03	28.38s	27.65s
7	SWINGBAND	6	5.1m	6.5m (2)	6.7m (2)	2:32.07	28.40s	27.51s
11	IDEAL AGENT	7	5.7m	2.6m (2)	2.9m (2)	2:32.11	28.42s	27.81s
12	BLITZEMBYE	8	6.3m	13.3m (1)	13.3m (1)	2:32.16	28.38s	27.14s
8	DIEGO	9	7.6m	16.4m (0)	15.5m (0)	2:32.25	28.32s	27.07s
10	ALCOPONY	10	8.1m	12.5m (0)	11.5m (0)	2:32.29	28.32s	27.39s
9	JUMPINGJACKMAC	11	8.5m	17.3m (1)	11.0m (2)	2:32.32	27.94s	27.46s
2	VALENTINES BROOK	12	9.8m	8.8m (1)	8.9m (1)	2:32.41	28.40s	27.69s

### Finish Position and metres gained





Visual positions in race at 3nd Quarter



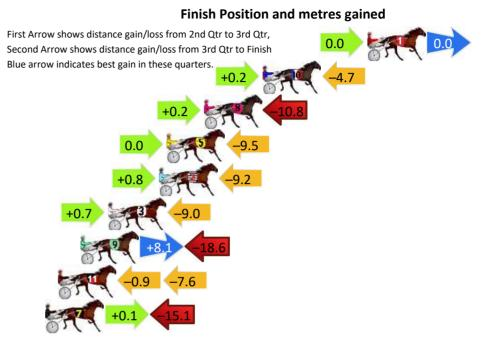



RISE Digital, Harness Racing Australia nor the provider accepts any responsibility for the completeness or accuracy of any of the information contained herein, and makes no representations about its suitability for any particular purpose. Users should make their own judgements about those matters and/or seek independent advice. You assume all risks associated with use of data provided on this page

Gross Time: 2:05.70 MileRate: 1:56.90 LeadTime: 8.00s First Qtr: 30.40s Second Qtr: 31.20s Third Qtr: 29.10s Fourth Qtr: 27.00s

DATA TABLE: 800 / 400 Posi's are position from leader and (how wide the horse was at that position)

No	Horse	Plc		800 Posi	400 Posi		3rd Qtr	
1	WATER LOU	1	0.0m	0.0m (0)	0.0m (0)	2:05.70	29.10s	27.00s
10	MORE SASS	2	8.4m	3.9m (0)	3.7m (0)	2:06.30	29.08s	27.34s
8	WORLD SECRET	3	13.1m	2.5m (1)	2.3m (1)	2:06.63	29.08s	27.77s
5	PRINCESS KATIE	4	16.1m	6.6m (1)	6.6m (1)	2:06.85	29.08s	27.68s
2	SHES A MARE	5	16.7m	8.3m (0)	7.5m (0)	2:06.89	29.02s	27.67s
3	REMARKABLE ROCK	6	20.8m	12.5m (0)	11.8m (0)	2:07.18	29.02s	27.66s
9	MISS SHAHJA	7	23.0m	12.5m (2)	4.4m (2)	2:07.34	28.50s	28.33s
11	STATE MY CASE	8	24.8m	16.3m (0)	17.2m (0)	2:07.46	29.12s	27.56s
7	PUSHBUTTON ROCK	9	25.8m	10.8m (1)	10.7m (1)	2:07.53	29.06s	28.09s







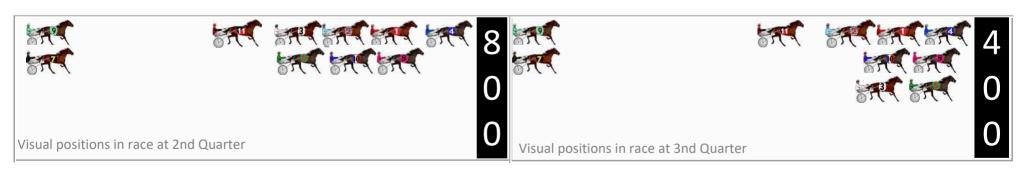


Gross Time: 3:07.00 MileRate: 1:59.70 LeadTime: 67.40s First Qtr: 30.30s Second Qtr: 30.30s Third Qtr: 29.20s Fourth Qtr: 29.80s

DATA TABLE: 800 / 400 Posi's are position from leader and (how wide the horse was at that position)

	Horse	Plc			400 Posi		3rd Qtr	
6	TURN THE PAGE	1	0.0m	11.9m (1)	1.2m (2)	3:07.00	28.42s	29.72s
3	FLY TO FAME	2	0.4m	12.1m (0)	5.5m (2)	3:07.03	28.72s	29.43s
1	JILL MACH	3	3.1m	4.4m (0)	3.8m (0)	3:07.24	29.16s	29.76s
8	CYCLONE CHARLOTTE	4	7.8m	3.9m (1)	0.9m (1)	3:07.61	28.98s	30.35s
2	SHEHADI	5	9.8m	8.3m (0)	7.9m (0)	3:07.77	29.18s	29.99s
10	STORMYSKYES	6	11.8m	7.7m (1)	4.9m (1)	3:07.92	29.00s	30.36s
4	KOOLBARDI NAVAJO	7	17.2m	0.0m (0)	0.0m (0)	3:08.34	29.20s	31.14s
11	BLOCKJORG	8	24.0m	17.1m (0)	13.4m (0)	3:08.87	28.94s	30.69s
7	FLEUR DU MAQUIS	9	214.9m	125.1m (1)	142.9m (1)	3:23.78	30.60s	36.10s
9	THREE RUMOURS	10	218.9m	123.6m (0)	145.9m (0)	3:24.09	30.93s	36.19s

# Finish Position and metres gained First Arrow shows distance gain/loss from 2nd Qtr to 3rd Qtr, Second Arrow shows distance gain/loss from 3rd Qtr to Finish Blue arrow indicates best gain in these quarters. +10.7 +1.2 +1.2 +6.6 3 +5.1 +0.6 +0.7 +3.0 -6.9 -1.9 -2.8 -72.0







Gross Time: 2:33.00 MileRate: 1:55.60 LeadTime: 36.40s First Qtr: 31.10s Second Qtr: 28.50s Third Qtr: 29.10s Fourth Qtr: 27.90s

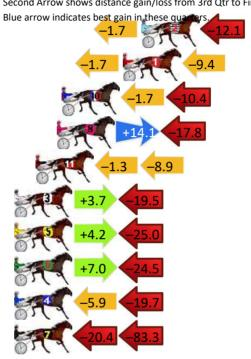
DATA TABLE: 800 / 400 Posi's are position from leader and (how wide the horse was at that position)

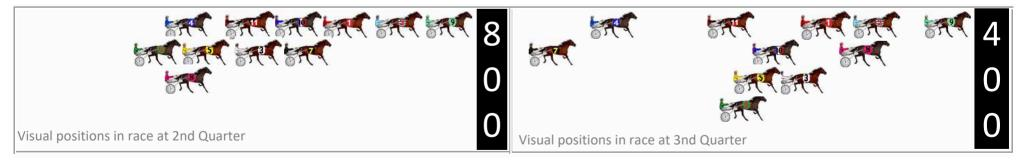
No	Horse	Plc	Mar	800 Posi	400 Posi	Time	3rd Qtr	4th Qt
9	MISTER SMARTEE	1	0.0m	0.0m (0)	0.0m (0)	2:33.00	29.10s	27.90s
2	LOUIE LEBEAU	2	17.8m	4.0m (0)	5.7m (0)	2:34.31	29.22s	28.81s
1	BETTOR MOVE ALONG	3	19.3m	8.2m (0)	9.9m (0)	2:34.42	29.22s	28.62s
10	WASA HEAT SEEKER	4	24.2m	12.1m (0)	13.8m (1)	2:34.78	29.22s	28.70s
8	GALAXY WARRIOR	5	24.6m	20.9m (2)	6.8m (1)	2:34.80	28.10s	29.22s
11	SEVEN NO TRUMPS	6	26.3m	16.1m (0)	17.4m (0)	2:34.93	29.19s	28.60s
3	FEELING ACES	7	31.1m	15.3m (1)	11.6m (2)	2:35.28	28.84s	29.36s
5	ME FLASH	8	40.3m	19.5m (1)	15.3m (2)	2:35.96	28.80s	29.77s
6	GREGARMY	9	40.9m	23.4m (1)	16.4m (3)	2:36.00	28.60s	29.74s
4	HERE COMES SHARKIE	10	46.5m	20.9m (0)	26.8m (0)	2:36.41	29.52s	29.41s
7	ALLWOOD MACH	11	115.0m	11.3m (1)	31.7m (1)	2:41.44	30.54s	34.09s

### Finish Position and metres gained

First Arrow shows distance gain/loss from 2nd Qtr to 3rd Qtr, Second Arrow shows distance gain/loss from 3rd Qtr to Finish











### Gloucester Park Race 9 Distance 2503m


### Friday, 5 April 2024

Gross Time: 3:08.40 MileRate: 2:01.10 LeadTime: 70.00s First Qtr: 32.00s Second Qtr: 30.10s Third Qtr: 29.00s Fourth Qtr: 27.30s

DATA TABLE: 800 / 400 Posi's are position from leader and (how wide the horse was at that position)

No	Horse	Plc	Mar	800 Posi	400 Posi	Time	3rd Qtr	
3	IM THE BLACK FLASH	1	0.0m	0.0m (0)	0.0m (0)	3:08.40	29.00s	27.30s
4	THE WILDCARD	2	3.4m	3.9m (0)	4.0m (0)	3:08.64	29.00s	27.26s
8	ARDENS HORIZON	3	4.5m	2.2m (1)	2.9m (1)	3:08.72	29.04s	27.42s
2	BRICKIES DREAM	4	5.0m	6.1m (1)	6.9m (1)	3:08.76	29.04s	27.18s
5	NAVY STREET	5	6.2m	7.8m (0)	8.6m (0)	3:08.85	29.04s	27.15s
1	MASTER LEIGHTON	6	12.2m	11.7m (0)	12.6m (0)	3:09.28	29.04s	27.30s
6	LUCCA	7	15.7m	14.4m (1)	14.8m (1)	3:09.53	28.99s	27.40s
7	ACUTO	8	16.2m	10.3m (1)	10.9m (1)	3:09.56	29.02s	27.70s

## Finish Position and metres gained First Arrow shows distance gain/loss from 2nd Qtr to 3rd Qtr, Second Arrow shows distance gain/loss from 3rd Qtr to Finish Blue arrow indicates best gain in these quarters. -0.1 -0.7 -1.6 -0.8 +1.9 -0.9 +0.4 -0.9 -0.9 -0.9





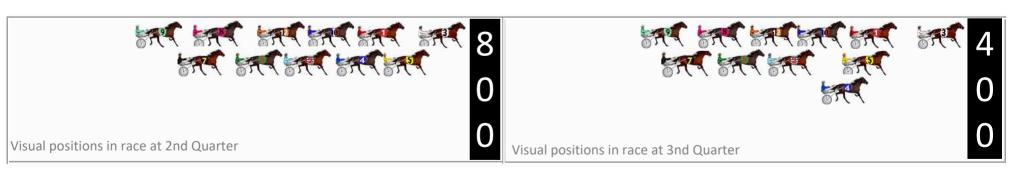


Gross Time: 2:36.70 MileRate: 1:58.40 LeadTime: 38.50s First Qtr: 31.40s Second Qtr: 30.20s Third Qtr: 28.00s Fourth Qtr: 28.60s

DATA TABLE: 800 / 400 Posi's are position from leader and (how wide the horse was at that position)

	Horse	Plc		800 Posi	400 Posi		3rd Qtr	
3	QUEENINTHECORNE R	1	0.0m	0.0m (0)	0.0m (0)	2:36.70	28.00s	28.60s
10	NAME IN LIGHTS	2	6.6m	8.9m (0)	9.7m (0)	2:37.20	28.06s	28.42s
1	GORDON	3	6.9m	4.9m (0)	5.4m (0)	2:37.22	28.04s	28.74s
4	BELLEZZA NERA	4	12.1m	6.6m (1)	7.7m (2)	2:37.61	28.08s	28.96s
5	JUSTLIKE TURBO	5	14.7m	2.9m (1)	6.0m (1)	2:37.80	28.22s	29.28s
12	ALEXANDRA THEGREAT	6	14.8m	12.9m (0)	13.4m (0)	2:37.81	28.04s	28.77s
2	SEEKNYOUSHALLFIN D	7	15.4m	10.8m (1)	12.0m (1)	2:37.86	28.09s	28.91s
7	CAVALRY CALL	8	16.1m	19.3m (1)	20.5m (1)	2:37.91	28.10s	28.37s
6	TRITTRITTBANGBAN G	9	16.4m	14.7m (1)	16.0m (1)	2:37.93	28.10s	28.71s
8	GOTA GOOD WARHOL	10	19.4m	18.1m (0)	17.6m (0)	2:38.16	27.98s	28.82s
9	CROWDED REACTOR	11	19.5m	22.7m (0)	22.2m (0)	2:38.16	27.98s	28.50s

Finish Position and metres gained
First Arrow shows distance gain/loss from 2nd Qtr to 3rd Qtr, Second Arrow shows distance gain/loss from 3rd Qtr to Finish Blue arrow indicates best gain in these quarters.
-0.8 +3.1 -0.5 -1.5
-1.1
<del>-3.1</del> <del>-8.7</del>
-0.5
-1.2
-1.2 +4.4
<del>-1.3</del> <del>-0.4</del>
+0.5
+0.5 +2.7







RISE Digital, Harness Racing Australia nor the provider accepts any responsibility for the completeness or accuracy of any of the information contained herein, and makes no representations about its suitability for any particular purpose. Users should make their own judgements about those matters and/or seek independent advice. You assume all risks associated with use of data provided on this page

### Gloucester Park Race 11 Distance 1730m

### Friday, 5 April 2024

Gross Time: 2:07.00 MileRate: 1:58.10 LeadTime: 8.20s First Qtr: 30.00s Second Qtr: 31.70s Third Qtr: 29.30s Fourth Qtr: 27.80s

DATA TABLE: 800 / 400 Posi's are position from leader and (how wide the horse was at that position)

	Horse				400 Posi			
2	FULL SWING DENARIO	1	0.0m	0.0m (0)	0.0m (0)	2:07.00	29.30s	27.80s
1	INTO THE FUTURE	2	4.0m	4.7m (0)	4.0m (0)	2:07.29	29.24s	27.81s
4	DO IT MY WAY	3	14.6m	9.6m (0)	9.6m (0)	2:08.07	29.28s	28.19s
5	MICKEY BE SWIFT	4	25.0m	14.0m (0)	11.9m (1)	2:08.83	29.12s	28.79s

### **Finish Position and metres gained**

First Arrow shows distance gain/loss from 2nd Qtr to 3rd Qtr, Second Arrow shows distance gain/loss from 3rd Qtr to Finish Blue arrow indicates best gain in these quarters.



