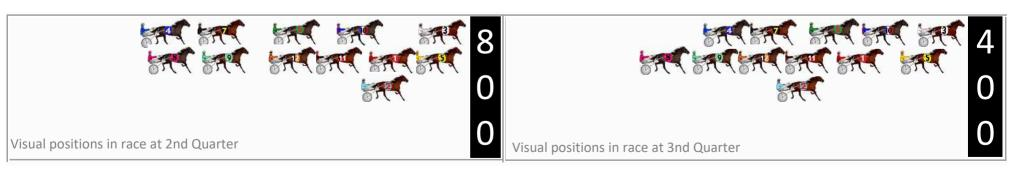
Gross Time: 2:33.50 MileRate: 1:56.00 LeadTime: 37.00s First Qtr: 30.40s Second Qtr: 29.00s Third Qtr: 28.20s Fourth Qtr: 28.90s

DATA TABLE: 800 / 400 Posi's are position from leader and (how wide the horse was at that position)

	Horse	Plc			400 Posi		3rd Qtr	
5	IRA POOLE	1	0.0m	0.3m (1)	1.4m (1)	2:33.50	28.28s	28.80s
3	IDEAL TOMADO	2	2.2m	0.0m (0)	0.0m (0)	2:33.67	28.20s	29.07s
1	STATE OF HEAVEN	3	2.5m	4.0m (1)	6.5m (1)	2:33.69	28.38s	28.63s
6	ANOTHERBIGMAN	4	4.7m	11.7m (0)	8.7m (0)	2:33.86	28.00s	28.64s
11	POST GAME	5	5.6m	8.3m (1)	10.7m (1)	2:33.92	28.38s	28.56s
10	ISAIDBOO	6	6.3m	6.6m (0)	4.5m (0)	2:33.98	28.06s	29.06s
7	JOEY JAMES	7	6.6m	17.7m (0)	13.5m (0)	2:34.00	27.92s	28.44s
12	DOURADO	8	8.6m	12.0m (1)	14.4m (1)	2:34.15	28.38s	28.53s
9	HES NEVER BEEN BETA	9	10.1m	17.4m (1)	18.1m (1)	2:34.27	28.26s	28.38s
4	ME FLASH	10	11.0m	22.3m (0)	17.2m (0)	2:34.33	27.86s	28.51s
8	PER ARDUA AD ASTRA	11	13.7m	21.7m (1)	22.3m (1)	2:34.54	28.26s	28.36s
2	GALAXY WARRIOR	12	47.6m	4.6m (2)	11.3m (2)	2:37.11	28.68s	31.71s

# Finish Position and metres gained First Arrow shows distance gain/loss from 2nd Qtr to 3rd Qtr. Second Arrow shows distance gain/loss from 3rd Qtr to Finish Blue arrow indicates best gain in these quarters.









Gross Time: 2:33.20 MileRate: 1:55.80 LeadTime: 36.30s First Qtr: 30.80s Second Qtr: 28.60s Third Qtr: 28.70s Fourth Qtr: 28.80s

DATA TABLE: 800 / 400 Posi's are position from leader and (how wide the horse was at that position)

No	Horse	Plc	Mar	800 Posi	400 Posi	Time	3rd Qtr	4th Qt
8	NAVY STREET	1	0.0m	4.5m (0)	4.5m (0)	2:33.20	28.70s	28.48s
12	LUSAKA	2	0.2m	3.1m (1)	3.1m (1)	2:33.22	28.70s	28.59s
3	OCTOBER REIGN	3	2.6m	0.0m (0)	0.0m (0)	2:33.40	28.70s	29.00s
2	IM SPIDERMAN	4	2.6m	8.2m (0)	7.3m (1)	2:33.40	28.64s	28.47s
10	EL CHEMA	5	3.7m	14.9m (1)	16.3m (1)	2:33.48	28.80s	27.92s
7	ADDA SPOILT MAJOR	6	7.6m	17.2m (0)	14.8m (0)	2:33.77	28.54s	28.31s
11	THOMSON BAY	7	7.9m	11.0m (1)	12.1m (1)	2:33.80	28.78s	28.54s
1	DISCO UNDER FIRE	8	8.8m	12.4m (0)	11.1m (0)	2:33.87	28.61s	28.68s
6	ALTA RHETT	9	10.5m	21.4m (0)	19.0m (0)	2:33.99	28.54s	28.23s
9	THREE RUMOURS	10	16.6m	21.4m (2)	13.5m (3)	2:34.45	28.15s	29.09s
5	HENWOOD BAY	11	18.4m	19.4m (1)	20.7m (1)	2:34.59	28.80s	28.71s
4	GETN WIGGY WITHIT	12	146.1m	7.3m (1)	14.6m (2)	2:44.24	29.22s	38.80s

### Finish Position and metres gained











Gross Time: 2:34.10 MileRate: 1:56.40 LeadTime: 36.20s First Qtr: 30.90s Second Qtr: 30.40s Third Qtr: 27.90s Fourth Qtr: 28.70s

DATA TABLE: 800 / 400 Posi's are position from leader and (how wide the horse was at that position)

No	Horse	Plc	Mar	800 Posi	400 Posi	Time	3rd Qtr	4th Qt
4	REGAL CHEVAL	1	0.0m	0.3m (0)	0.0m (0)	2:34.10	27.88s	28.70s
8	THE MIKI TAKER	2	0.2m	2.0m (2)	3.5m (2)	2:34.12	28.00s	28.47s
2	HECTOR	3	1.3m	4.3m (1)	7.7m (1)	2:34.20	28.14s	28.26s
7	LUCCA	4	3.2m	0.0m (1)	1.7m (1)	2:34.34	28.02s	28.82s
1	MIDDLEPAGE	5	4.1m	4.6m (0)	4.3m (0)	2:34.41	27.88s	28.71s
3	ONESMARTFELLA	6	4.6m	8.9m (0)	8.5m (0)	2:34.45	27.88s	28.45s
5	CLASSIC CHOICE	7	7.7m	13.0m (0)	13.1m (0)	2:34.68	27.92s	28.36s
6	FLYING RUMOUR	8	9.0m	6.1m (2)	7.7m (2)	2:34.78	28.02s	28.83s
10	ARMA XFACTOR	9	9.4m	8.4m (1)	11.4m (1)	2:34.81	28.12s	28.61s
9	STAR CASINO	10	15.9m	12.7m (1)	16.2m (1)	2:35.30	28.16s	28.76s

### Finish Position and metres gained










Gross Time: 2:34.40 MileRate: 1:56.60 LeadTime: 37.10s First Qtr: 31.10s Second Qtr: 31.00s Third Qtr: 27.20s Fourth Qtr: 28.00s

DATA TABLE: 800 / 400 Posi's are position from leader and (how wide the horse was at that position)

No	Horse	Plc	Mar	800 Posi	400 Posi	Time	3rd Qtr	4th Qt
1	DIEGO	1	0.0m	0.0m (0)	0.0m (0)	2:34.40	27.20s	28.00s
10	BLITZEMBYE	2	2.2m	4.4m (0)	4.4m (0)	2:34.56	27.20s	27.86s
2	ARMA EINSTEIN	3	4.6m	8.6m (0)	8.8m (0)	2:34.74	27.22s	27.74s
11	CATCH A WAVE	4	6.8m	7.4m (2)	3.9m (2)	2:34.90	26.96s	28.24s
9	TRICKY MIKI	5	9.7m	3.0m (1)	3.8m (1)	2:35.11	27.26s	28.45s
7	HOPPYS WAY	6	10.4m	12.7m (0)	13.1m (0)	2:35.17	27.24s	27.87s
5	FINVARRA	7	11.6m	17.5m (0)	17.5m (0)	2:35.25	27.22s	27.65s
4	STEEL THE SHOW	8	11.7m	7.4m (1)	8.2m (1)	2:35.26	27.26s	28.30s
3	TO FAST TO SERIOUS	9	12.1m	11.8m (1)	12.0m (1)	2:35.29	27.22s	28.07s
12	JUMPINGJACKMAC	10	12.6m	11.5m (2)	9.4m (2)	2:35.33	27.06s	28.28s
6	ALCOPONY	11	14.3m	16.0m (1)	17.5m (1)	2:35.45	27.32s	27.85s
8	JASPERVELLABEACH	12	20.6m	21.9m (0)	22.2m (0)	2:35.92	27.24s	28.00s

# Finish Position and metres gained





Visual positions in race at 3nd Quarter






Gross Time: 3:08.90 MileRate: 1:59.90 LeadTime: 71.00s First Qtr: 31.40s Second Qtr: 30.10s Third Qtr: 29.00s Fourth Qtr: 27.40s

DATA TABLE: 800 / 400 Posi's are position from leader and (how wide the horse was at that position)

No	Horse	Plc	Mar	800 Posi	400 Posi	Time	3rd Qtr	4th Qt
1	ZEPHYRA	1	0.0m	0.0m (0)	0.0m (0)	3:08.90	29.00s	27.40s
10	FLAMETREE	2	5.4m	3.9m (0)	3.7m (0)	3:09.29	28.98s	27.53s
4	HUNT THE MAGIC	3	10.2m	7.2m (1)	4.9m (2)	3:09.64	28.82s	27.79s
12	OUR LADY JEN	4	11.8m	11.4m (0)	11.4m (0)	3:09.75	28.98s	27.45s
11	SWEET VIVIENNE	5	12.3m	7.5m (0)	7.7m (0)	3:09.79	29.00s	27.75s
7	CABSAV	6	18.1m	15.3m (0)	15.7m (0)	3:10.21	29.00s	27.61s
9	QUATTROSE	7	19.9m	19.7m (0)	19.4m (0)	3:10.34	28.94s	27.48s
3	SPIRITOFANANGEL	8	29.7m	16.9m (1)	14.6m (2)	3:11.04	28.80s	28.52s
6	POCKETFUL OF OPALS	9	33.1m	12.8m (1)	11.7m (1)	3:11.29	28.90s	28.97s
5	FLY TO FAME	10	33.8m	25.0m (1)	19.4m (2)	3:11.34	28.56s	28.48s
2	LENI ROSE	11	35.2m	21.1m (1)	20.8m (1)	3:11.44	28.94s	28.48s
8	PUREST COPPER	12	56.5m	2.8m (1)	6.6m (1)	3:12.97	29.26s	31.01s

# Finish Position and metres gained First Arrow shows distance gain/loss from 2nd Qtr to 3rd Qtr. Second Arrow shows distance gain/loss from 3rd Qtr to Finish Blue arrow indicates best gain in these quarters.







Gross Time: 3:06.50 MileRate: 1:58.40 LeadTime: 69.80s First Qtr: 31.90s Second Qtr: 29.50s Third Qtr: 27.90s Fourth Qtr: 27.40s

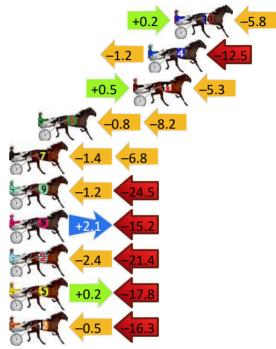
DATA TABLE: 800 / 400 Posi's are position from leader and (how wide the horse was at that position)

No	Horse	Plc	Mar	800 Posi	400 Posi	Time	3rd Qtr	4th Qt
3	NEVER ENDING	1	0.0m	0.0m (0)	0.0m (0)	3:06.50	27.90s	27.40s
1	ALL IS WELL	2	3.6m	4.9m (0)	4.6m (0)	3:06.76	27.88s	27.34s
10	HEEZ GOOD AS GOLD	3	14.8m	9.2m (0)	9.0m (0)	3:07.57	27.88s	27.85s
4	HOTLY PURSUED	4	16.9m	3.2m (1)	4.4m (1)	3:07.72	27.98s	28.32s
11	SKYLORD	5	18.1m	13.3m (0)	12.8m (0)	3:07.81	27.86s	27.83s
6	LORD TITANIUM	6	25.7m	16.7m (1)	17.5m (1)	3:08.35	27.94s	28.05s
7	ROCK THE BANK	7	33.0m	24.8m (1)	26.2m (1)	3:08.88	27.98s	27.98s
9	CHACO EAGLE	8	33.2m	7.5m (1)	8.7m (1)	3:08.89	27.98s	29.19s
8	SORRIDERE	9	33.9m	20.8m (1)	18.7m (2)	3:08.94	27.74s	28.56s
2	MARBEECHSAM	10	35.1m	11.3m (1)	13.7m (1)	3:09.03	28.06s	28.99s
5	MISTER LINTON	11	35.2m	17.6m (0)	17.4m (0)	3:09.04	27.88s	28.74s
12	FLYIN DISCO	12	40.7m	23.9m (0)	24.4m (0)	3:09.44	27.92s	28.66s

### Finish Position and metres gained

First Arrow shows distance gain/loss from 2nd Qtr to 3rd Qtr, Second Arrow shows distance gain/loss from 3rd Qtr to Finish Blue arrow indicates best gain in these quarters.

0.0 3 0.0 +0.3 +1.0





Visual positions in race at 2nd Quarter








### Gloucester Park Race 7 Distance 2130m

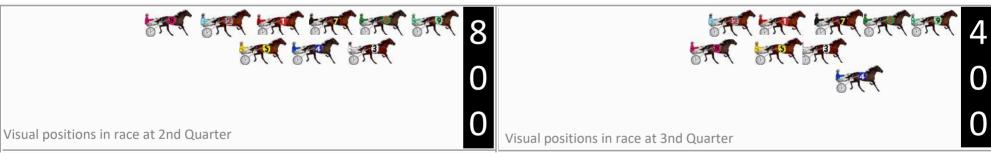
# Friday, 12 April 2024

Gross Time: 2:32.90 MileRate: 1:55.50 LeadTime: 34.80s First Qtr: 31.40s Second Qtr: 30.10s Third Qtr: 28.60s Fourth Qtr: 28.00s

DATA TABLE: 800 / 400 Posi's are position from leader and (how wide the horse was at that position)

	Horse	Plc	Mar	800 Posi	400 Posi	Time	3rd Qtr	4th Qt
6	CYCLONE CHARLOTTE	1	0.0m	4.2m (0)	3.8m (0)	2:32.90	28.57s	27.73s
4	ACHARNE GIRL	2	2.7m	9.6m (1)	6.0m (2)	2:33.10	28.34s	27.77s
5	MIGHTHAVTIME	3	5.1m	13.8m (1)	12.5m (1)	2:33.28	28.50s	27.49s
1	QUEENINTHECORNE R	4	6.5m	12.4m (0)	12.2m (0)	2:33.38	28.58s	27.62s
9	STENO	5	6.7m	0.0m (0)	0.0m (0)	2:33.39	28.60s	28.49s
2	MADDY ROCKS	6	12.5m	16.9m (0)	16.2m (0)	2:33.82	28.54s	27.78s
7	STORMYSKYES	7	14.4m	8.2m (0)	7.7m (0)	2:33.96	28.56s	28.52s
8	SIMPLY SHAZ	8	16.6m	21.4m (0)	17.7m (1)	2:34.12	28.32s	27.98s
3	LADY JADORE	9	28.4m	5.1m (1)	8.9m (1)	2:34.99	28.86s	29.47s









### Gloucester Park Race 8 Distance 1730m


# Friday, 12 April 2024

Gross Time: 2:02.80 MileRate: 1:54.30 LeadTime: 7.30s First Qtr: 29.90s Second Qtr: 28.80s Third Qtr: 28.10s Fourth Qtr: 28.70s

DATA TABLE: 800 / 400 Posi's are position from leader and (how wide the horse was at that position)

	Horse	Plc	Mar	800 Posi	400 Posi		3rd Qtr	
3	SOLESSEO MATUCA	1	0.0m	2.0m (1)	0.0m (1)	2:02.80	27.96s	28.70s
5	ACUTO	2	5.2m	17.8m (0)	18.1m (0)	2:03.19	28.14s	27.81s
1	LOUCID DREAMS	3	7.7m	4.3m (0)	5.1m (0)	2:03.38	28.16s	28.92s
6	JETT STAR	4	8.0m	6.0m (1)	7.9m (1)	2:03.40	28.24s	28.74s
7	DOMINUS FACTUM	5	8.9m	0.0m (0)	1.1m (0)	2:03.47	28.18s	29.29s
4	MACHLANI	6	9.5m	13.8m (0)	14.1m (0)	2:03.52	28.14s	28.42s
8	CARRERA MACH	7	11.7m	22.3m (0)	22.6m (0)	2:03.68	28.14s	27.98s
2	LETS GET ROCKIN	8	12.1m	9.2m (0)	9.3m (0)	2:03.71	28.12s	28.95s

Finish Position and metres gained
First Arrow shows distance gain/loss from 2nd Qtr to 3rd Qtr, Second Arrow shows distance gain/loss from 3rd Qtr to Finish
Blue arrow indicates best gain in these quarters.  -0.3 +12.9
-0.8 -2.6
<del>-1.9</del> <del>-0.1</del>
-1.1 -7.8
-0.3 +4.6
-0.3 +10.9
-0.1







### Gloucester Park Race 9 Distance 2503m


# Friday, 12 April 2024

Gross Time: 3:14.60 MileRate: 2:04.10 LeadTime: 72.60s First Qtr: 32.40s Second Qtr: 30.50s Third Qtr: 29.30s Fourth Qtr: 29.80s

DATA TABLE: 800 / 400 Posi's are position from leader and (how wide the horse was at that position)

	Horse	Plc			400 Posi		3rd Qtr	
7	THATS NOT MY GAIT	1	0.0m	0.0m (0)	0.0m (0)	3:14.60	29.30s	29.80s
9	ALDEBARAN SUNDOWN	2	0.4m	4.7m (1)	5.8m (1)	3:14.63	29.38s	29.41s
4	POSSEIDON	3	0.5m	8.0m (0)	8.7m (0)	3:14.64	29.36s	29.20s
1	CHUMANI	4	2.7m	4.1m (0)	4.4m (0)	3:14.81	29.32s	29.69s
10	LUVAFLAIR	5	4.5m	13.5m (1)	13.4m (1)	3:14.95	29.30s	29.17s
5	MARENGO BAY	6	5.3m	18.7m (1)	18.0m (1)	3:15.01	29.26s	28.89s
8	LINE THE STARZZZ	7	5.5m	0.0m (1)	1.1m (1)	3:15.03	29.38s	30.15s
11	TRICKY RIC	8	5.8m	9.3m (1)	9.6m (2)	3:15.05	29.32s	29.55s
3	ABUNDANCE	9	8.5m	12.1m (0)	12.5m (0)	3:15.26	29.34s	29.54s
2	STAY FOCUSED	10	10.5m	16.8m (0)	17.4m (0)	3:15.42	29.36s	29.34s
6	SON OF A WHIZ	11	76.3m	26.9m (0)	50.1m (0)	3:20.56	31.02s	32.08s

Finish Position and metres gained
First Arrow shows distance gain/loss from 2nd Qtr to 3rd Qtr, Second Arrow shows distance gain/loss from 3rd Qtr to Finish
Blue arrow indicates best gain in these quarters.  -1.1 +5.4
-0.7 +8.2
-0.3 +1.7
+0.1 +8.9
+0.7 +12.7
-1.1
-0.3 +3.8
-0.4 +4.0
<del>-0.6</del> +6.9







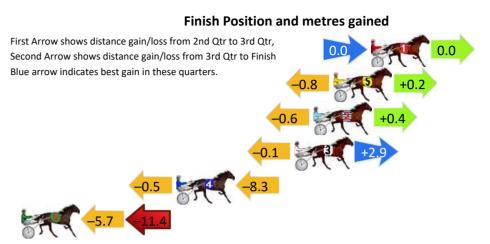
### Gloucester Park Race 10 Distance 2130m

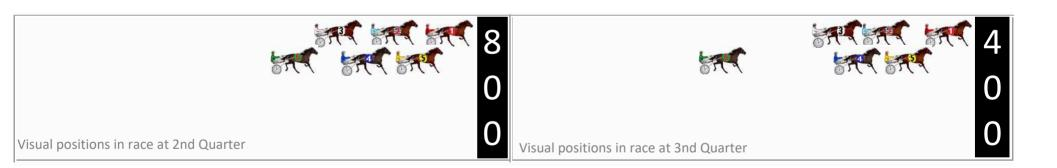
# Friday, 12 April 2024

Gross Time: 2:37.00 MileRate: 1:58.60 LeadTime: 40.60s First Qtr: 31.60s Second Qtr: 29.60s Third Qtr: 27.20s Fourth Qtr: 28.00s

DATA TABLE: 800 / 400 Posi's are position from leader and (how wide the horse was at that position)

No	Horse	Plc	Mar	800 Posi	400 Posi	Time	3rd Qtr	4th Qt
1	ARTFUL MAJOR	1	0.0m	0.0m (0)	0.0m (0)	2:37.00	27.20s	28.00s
5	BET THE HOUSE	2	3.0m	2.4m (1)	3.2m (1)	2:37.22	27.26s	28.00s
2	ARMA BELIEVER	3	4.6m	4.4m (0)	5.0m (0)	2:37.34	27.24s	28.00s
3	HEEZ A VIBE	4	6.1m	8.9m (0)	9.0m (0)	2:37.45	27.22s	27.83s
4	GREVIS	5	15.6m	6.8m (1)	7.3m (1)	2:38.15	27.24s	28.65s
6	DARK EYES	6	29.5m	12.4m (1)	18.1m (1)	2:39.17	27.60s	28.93s









### Gloucester Park Race 11 Distance 2130m

# Friday, 12 April 2024

Gross Time: 2:36.90 MileRate: 1:58.50 LeadTime: 37.00s First Qtr: 31.50s Second Qtr: 29.20s Third Qtr: 29.30s Fourth Qtr: 29.90s

DATA TABLE: 800 / 400 Posi's are position from leader and (how wide the horse was at that position)

No Horse		Plc	Mar	800 Posi	400 Posi	Time	3rd Qtr	4th Qt
2	BEE JAYS BOY	1	0.0m	8.8m (0)	8.7m (0)	2:36.90	29.30s	29.26s
6	MY LITTLE BIG MAN	2	3.0m	6.6m (1)	5.8m (2)	2:37.13	29.24s	29.71s
3	ACOLTNAMEDSU	3	4.3m	10.5m (1)	9.8m (2)	2:37.24	29.26s	29.51s
5	SEVEN NO TRUMPS	4	6.6m	0.0m (0)	0.0m (0)	2:37.42	29.30s	30.42s
7	MADDY MADDY	5	7.2m	13.0m (0)	12.5m (1)	2:37.46	29.28s	29.54s
4	SWAGGER MAN	6	9.0m	2.5m (1)	4.1m (1)	2:37.60	29.42s	30.30s
1	GORDON	7	11.8m	4.7m (0)	4.6m (0)	2:37.82	29.30s	30.48s
8	CROWDED REACTOR	8	13.5m	17.4m (0)	14.4m (0)	2:37.96	29.10s	29.90s

# Finish Position and metres gained First Arrow shows distance gain/loss from 2nd Qtr to 3rd Qtr, Second Arrow shows distance gain/loss from 3rd Qtr to Finish Blue arrow indicates best gain in these quarters. +0.1 +8.7 +0.1 +8.7 +0.8 +2.8 +0.8 +2.8 +5.5 0.0 5 -6.6 +0.5 +5.3 -1.6 -4.9 +0.1 +7.2

