First Qtr: 30.50s Second Qtr: 29.60s Third Qtr: 29.30s Fourth Qtr: 29.90s Gross Time: 2:07.30 MileRate: 1:58.40 LeadTime: 8.00s

DATA TABLE: 800 / 400 Posi's are position from leader and (how wide the horse was at that position)

No	Horse	Plc	Mar	800 Posi	400 Posi	Time	3rd Qtr	4th Qt
10	TRITTRITTBANGBAN G	1	0.0m	6.1m (0)	5.7m (1)	2:07.30	29.28s	29.48s
1	GOTA GOOD WARHOL	2	0.4m	0.0m (0)	0.0m (0)	2:07.33	29.30s	29.93s
11	PETER ROMEO	3	7.8m	10.4m (0)	7.9m (0)	2:07.91	29.12s	29.93s
2	LUKES MISTAKE	4	9.7m	5.8m (1)	7.1m (2)	2:08.06	29.40s	30.14s
9	YANI YANI	5	10.6m	14.8m (0)	13.9m (0)	2:08.13	29.24s	29.71s
5	ALWAYS BE TEDDY	6	13.1m	13.5m (1)	13.4m (1)	2:08.33	29.30s	29.94s
12	LETS ROCK TONIGHT	7	13.6m	9.6m (1)	9.5m (1)	2:08.37	29.30s	30.26s
6	CRACKA TINNY	8	16.6m	17.9m (1)	17.2m (1)	2:08.60	29.26s	29.94s
3	FIRST AIRBORNE	9	19.1m	20.6m (0)	18.5m (0)	2:08.80	29.16s	30.04s
7	IMA AUSSIE ARTIST	10	20.8m	22.8m (1)	22.3m (1)	2:08.93	29.28s	29.89s
8	LADY VIOLETTA	11	21.3m	1.7m (1)	2.1m (1)	2:08.97	29.33s	31.42s
4	THE BATMOBILE	12	22.9m	25.0m (0)	22.6m (0)	2:09.09	29.14s	30.03s

Finish Position and metres gained

First Arrow shows distance gain/loss from 2nd Qtr to 3rd Qtr. Second Arrow shows distance gain/loss from 3rd Qtr to Finish Blue arrow indicates best gain in these quarters.











RISE Digital, Harness Racing Australia nor the provider accepts any responsibility for the completeness or accuracy of any of the information contained herein, and makes no representations about its suitability for any particular purpose. Users should make their own judgements about those matters and/or seek independent advice. You assume all risks associated with use of data provided on this page

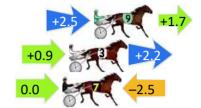
Gross Time: 2:33.80 MileRate: 1:56.20 LeadTime: 37.40s First Qtr: 30.30s Second Qtr: 28.70s Third Qtr: 28.50s Fourth Qtr: 28.90s

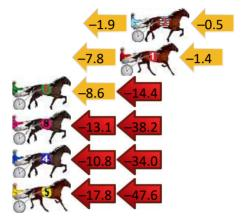
DATA TABLE: 800 / 400 Posi's are position from leader and (how wide the horse was at that position)


	Horse	Plc	Mar	800 Posi	400 Posi	Time	3rd Qtr	4th Qt
9	WAVERIDER	1	0.0m	4.2m (1)	1.7m (1)	2:33.80	28.32s	28.78s
3	QUINTON	2	2.0m	5.1m (0)	4.2m (0)	2:33.95	28.44s	28.75s
7	DARK EYES	3	2.5m	0.0m (0)	0.0m (0)	2:33.99	28.50s	29.09s
2	COVERNOTE	4	18.5m	16.1m (1)	18.0m (1)	2:35.20	28.64s	29.02s
1	PRIME MOVER	5	19.4m	10.2m (0)	18.0m (0)	2:35.27	29.06s	29.09s
6	JAMIE KIM	6	37.4m	14.4m (0)	23.0m (0)	2:36.64	29.12s	30.10s
8	LORD PUBLISHER	7	62.6m	11.3m (1)	24.4m (1)	2:38.55	29.44s	31.91s
4	THE PROTOTYPE	8	65.1m	20.3m (0)	31.1m (0)	2:38.74	29.28s	31.62s
5	THIS TIME JACKO	9	85.5m	20.1m (1)	37.9m (1)	2:40.28	29.78s	32.68s

Finish Position and metres gained

First Arrow shows distance gain/loss from 2nd Qtr to 3rd Qtr, Second Arrow shows distance gain/loss from 3rd Qtr to Finish Blue arrow indicates best gain in these quarters.











Gloucester Park Race 3 Distance 2130m

Tuesday, 16 April 2024

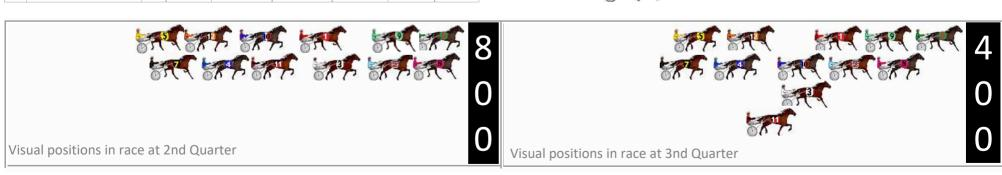
Gross Time: 2:36.70 MileRate: 1:58.40 LeadTime: 36.50s First Qtr: 31.50s Second Qtr: 29.00s Third Qtr: 29.30s Fourth Qtr: 30.40s

DATA TABLE: 800 / 400 Posi's are position from leader and (how wide the horse was at that position)

No	Horse	Plc	Mar	800 Posi	400 Posi	Time	3rd Qtr	4th Qt
2	WALSH	1	0.0m	3.9m (1)	7.0m (1)	2:36.70	29.54s	29.88s
9	FIREPLAY	2	0.2m	3.6m (0)	4.1m (0)	2:36.72	29.34s	30.12s
6	TUX AND TAILS	3	0.4m	0.0m (0)	0.0m (0)	2:36.73	29.30s	30.43s
10	DWAYNE	4	6.6m	14.2m (0)	11.1m (1)	2:37.23	29.10s	30.10s
4	THE RIGHTEOUS	5	7.2m	17.2m (1)	16.2m (1)	2:37.27	29.26s	29.77s
12	CELEBRITY CHEF	6	8.7m	18.6m (0)	15.1m (0)	2:37.39	29.08s	29.97s
1	BATAVIA BLACKHOLE	7	9.7m	9.4m (0)	8.1m (0)	2:37.47	29.22s	30.57s
3	SEEKNYOUSHALLFIN D	8	13.9m	8.3m (1)	10.8m (2)	2:37.81	29.50s	30.70s
11	IDEAL SECRET	9	15.9m	13.3m (1)	13.6m (3)	2:37.97	29.35s	30.66s
7	OUR SURROGATE	10	19.4m	21.4m (1)	20.5m (1)	2:38.24	29.28s	30.42s
8	SEVEN NO TRUMPS	11	19.7m	0.3m (1)	3.1m (1)	2:38.27	29.51s	31.74s
5	ні томму	12	19.9m	22.5m (0)	19.4m (0)	2:38.28	29.12s	30.54s

First Arrow shows distance gain/loss from 2nd Qtr to 3rd Qtr, Second Arrow shows distance gain/loss from 3rd Qtr to Finish Blue arrow indicates best gain in these quarters. -0.5 +3.9 -0.4 +4.5 +1.0 +4.5 +1.0 -1.6

Finish Position and metres gained








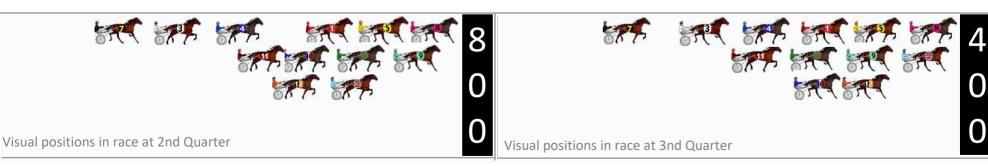
RISE Digital, Harness Racing Australia nor the provider accepts any responsibility for the completeness or accuracy of any of the information contained herein, and makes no representations about its suitability for any particular purpose. Users should make their own judgements about those matters and/or seek independent advice. You assume all risks associated with use of data provided on this page

Gross Time: 2:38.20 MileRate: 1:59.60 LeadTime: 38.80s First Qtr: 31.90s Second Qtr: 30.00s Third Qtr: 28.90s Fourth Qtr: 28.60s

DATA TABLE: 800 / 400 Posi's are position from leader and (how wide the horse was at that position)

	Horse	Plc			400 Posi		3rd Qtr	
1	JUSTLIKE TURBO	1	0.0m	8.4m (0)	8.7m (0)	2:38.20	28.92s	27.98s
2	LUKE ATTACK	2	2.0m	6.4m (2)	0.6m (1)	2:38.35	28.48s	28.71s
5	JILLIBY JAKE	3	6.8m	4.2m (0)	4.5m (0)	2:38.71	28.92s	28.79s
3	EUSTON FLYER	4	8.0m	20.6m (0)	18.5m (0)	2:38.80	28.74s	27.88s
4	RODGER JAMES	5	9.3m	15.6m (0)	13.4m (0)	2:38.90	28.74s	28.34s
12	BEYOND BLING	6	11.8m	11.1m (2)	5.4m (2)	2:39.09	28.48s	29.10s
10	HES A COOL MACH	7	12.1m	10.3m (1)	9.3m (2)	2:39.11	28.82s	28.84s
7	ALEXANDRA THEGREAT	8	14.9m	25.3m (0)	24.6m (0)	2:39.32	28.84s	27.96s
11	DOCTOR STEVE	9	15.0m	13.9m (1)	14.3m (1)	2:39.33	28.92s	28.70s
9	THE MIGHTY WARRIOR	10	32.7m	1.4m (1)	5.1m (1)	2:40.66	29.16s	30.69s
8	CACHINNATION	11	33.7m	0.0m (0)	0.0m (0)	2:40.73	28.90s	31.13s
6	CLASSNSMART	12	90.8m	5.9m (1)	9.6m (1)	2:45.02	29.16s	34.74s









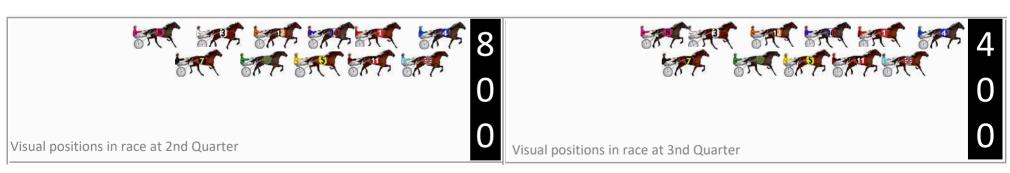
RISE Digital, Harness Racing Australia nor the provider accepts any responsibility for the completeness or accuracy of any of the information contained herein, and makes no representations about its suitability for any particular purpose. Users should make their own judgements about those matters and/or seek independent advice. You assume all risks associated with use of data provided on this page

Gross Time: 2:34.70 MileRate: 1:56.90 LeadTime: 38.10s First Qtr: 30.10s Second Qtr: 29.90s Third Qtr: 28.10s Fourth Qtr: 28.50s

DATA TABLE: 800 / 400 Posi's are position from leader and (how wide the horse was at that position)

No	A TABLE: 800 / 400 Posi's a Horse	Plc	Mar	800 Posi	400 Posi	Time	3rd Qtr	
4	ROCKANDROLLARTIS T	1	0.0m	0.0m (0)	0.0m (0)	2:34.70	28.10s	28.50s
5	DUTY BOUND	2	7.6m	10.0m (1)	10.8m (1)	2:35.27	28.16s	28.31s
6	LITTLE BITOF FUN	3	10.7m	14.3m (1)	14.8m (1)	2:35.50	28.14s	28.26s
1	PRIDDAH	4	11.7m	5.2m (0)	4.8m (0)	2:35.58	28.08s	29.04s
2	BARBADOS	5	12.3m	1.4m (1)	2.9m (1)	2:35.62	28.20s	29.22s
3	FRANKIE J HOLDEN	6	17.9m	17.8m (0)	18.5m (0)	2:36.04	28.16s	28.54s
8	GEE SMITH	7	18.3m	22.9m (0)	22.2m (0)	2:36.07	28.06s	28.31s
10	ALL AUSSIE MACH	8	18.9m	8.9m (0)	9.1m (0)	2:36.11	28.12s	29.27s
12	GOOD TIMES AHEAD	9	19.7m	13.2m (0)	13.4m (0)	2:36.17	28.12s	29.03s
11	MEGA MACH	10	20.3m	5.7m (1)	6.9m (1)	2:36.22	28.18s	29.54s
7	ALFA PRINCE	11	27.7m	19.5m (1)	20.5m (1)	2:36.77	28.18s	29.13s

Finish Position and metres gained
First Arrow shows distance gain/loss from 2nd Qtr to 3rd Qtr, Second Arrow shows distance gain/loss from 3rd Qtr to Finish
Blue arrow indicates best gain in these quarters. -0.8 +3.2
-0.5
+0.4 -6.9
-1.5 -9.4
-0.7 +0.6
+0.7 +3.9
-0.2 -9.8
-0.2 -6.3
-1.2 -13.4
-1.0 -7.2







RISE Digital, Harness Racing Australia nor the provider accepts any responsibility for the completeness or accuracy of any of the information contained herein, and makes no representations about its suitability for any particular purpose. Users should make their own judgements about those matters and/or seek independent advice. You assume all risks associated with use of data provided on this page

Gross Time: 2:37.70 MileRate: 1:59.20 LeadTime: 38.60s First Qtr: 31.60s Second Qtr: 30.00s Third Qtr: 29.10s Fourth Qtr: 28.40s

DATA TABLE: 800 / 400 Posi's are position from leader and (how wide the horse was at that position)


	Horse	Plc		800 Posi	400 Posi		3rd Qtr	
2	CABSAV	1	0.0m	0.0m (0)	0.0m (0)	2:37.70	29.10s	28.40s
7	RECOVER LOVER	2	5.8m	5.5m (1)	6.2m (1)	2:38.13	29.14s	28.39s
3	ELLIEGOZOOM	3	25.1m	12.7m (0)	13.7m (0)	2:39.57	29.16s	29.29s
10	SHES A LUCKY PENNY	4	27.7m	7.8m (0)	9.2m (0)	2:39.77	29.20s	29.81s
4	OUR EAGLE BAY	5	27.7m	1.7m (1)	2.3m (1)	2:39.77	29.14s	30.30s
8	HALF KIDDING	6	33.2m	13.8m (1)	15.7m (1)	2:40.18	29.22s	29.75s
1	CIAO BABE	7	37.3m	4.2m (0)	5.3m (0)	2:40.48	29.18s	30.80s
9	IMMACHULATE	8	38.0m	18.3m (1)	20.2m (1)	2:40.53	29.22s	29.79s
6	SWEETEST THING	9	47.5m	9.7m (1)	11.0m (1)	2:41.24	29.18s	31.16s
5	ADDA LOMBO	10	54.3m	17.4m (0)	21.8m (0)	2:41.75	29.40s	30.89s

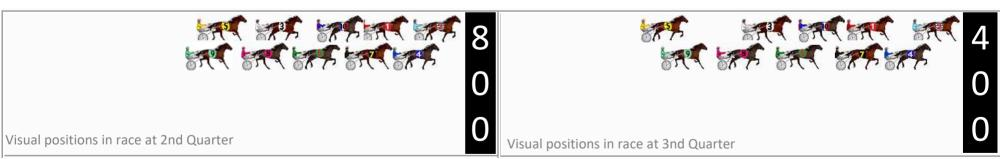
Finish Position and metres gained

First Arrow shows distance gain/loss from 2nd Qtr to 3rd Qtr, Second Arrow shows distance gain/loss from 3rd Qtr to Finish

Blue arrow indicates best gain in these quarters.












Gloucester Park Race 7 Distance 2130m

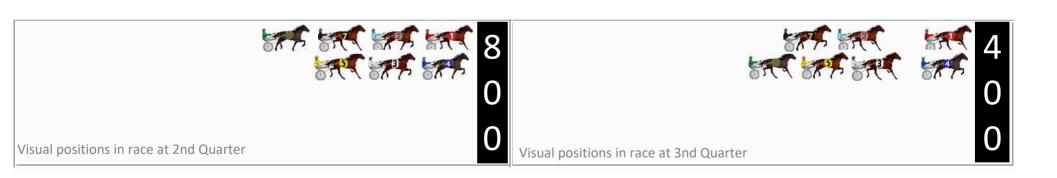
Tuesday, 16 April 2024

Gross Time: 2:35.60 MileRate: 1:57.50 LeadTime: 37.50s First Qtr: 31.40s Second Qtr: 29.50s Third Qtr: 28.20s Fourth Qtr: 29.00s

DATA TABLE: 800 / 400 Posi's are position from leader and (how wide the horse was at that position)

No	Horse	Plc	Mar	800 Posi	400 Posi	Time	3rd Qtr	4th Qt
5	ALTA QUEEN	1	0.0m	8.9m (1)	9.9m (1)	2:35.60	28.28s	28.30s
4	SISTA SAMMY	2	0.4m	0.3m (1)	0.3m (1)	2:35.63	28.20s	29.01s
7	MISS SASSY	3	5.4m	8.6m (0)	11.3m (0)	2:36.01	28.40s	28.61s
1	MAKE YOUR MARK	4	6.8m	0.0m (0)	0.0m (0)	2:36.12	28.20s	29.52s
6	FREE WHEELING	5	9.1m	13.1m (0)	14.1m (1)	2:36.29	28.28s	28.69s
3	LADY PRIMA DONNA	6	13.3m	4.6m (1)	5.9m (1)	2:36.61	28.30s	29.59s
2	MALAKIE	7	17.7m	4.3m (0)	7.0m (0)	2:36.95	28.40s	29.85s










Gloucester Park Race 8 Distance 2130m

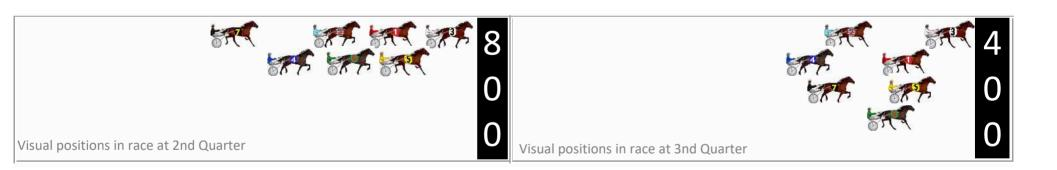
Tuesday, 16 April 2024

Gross Time: 2:36.10 MileRate: 1:57.90 LeadTime: 37.80s First Qtr: 31.40s Second Qtr: 30.30s Third Qtr: 28.60s Fourth Qtr: 28.00s

DATA TABLE: 800 / 400 Posi's are position from leader and (how wide the horse was at that position)

	Horse	Plc	Mar	800 Posi	400 Posi		3rd Qtr	
6	OPAL HUNTER	1	0.0m	7.9m (1)	4.6m (3)	2:36.10	28.37s	27.67s
7	THENU CAME ALONG	2	5.6m	17.2m (0)	9.4m (2)	2:36.51	28.04s	27.75s
3	TRUNKEY CARRAWA	3	8.1m	0.0m (0)	0.0m (0)	2:36.70	28.60s	28.60s
1	JOLTED CHARM	4	10.7m	4.5m (0)	3.4m (1)	2:36.89	28.52s	28.55s
2	BEALAWYER	5	13.3m	9.0m (0)	8.0m (0)	2:37.08	28.52s	28.42s
4	PACIFIC EAGLE	6	16.1m	12.7m (1)	11.1m (1)	2:37.29	28.48s	28.40s
5	JINGLING JEWELS	7	21.7m	3.7m (1)	2.9m (2)	2:37.70	28.54s	29.39s









Gloucester Park Race 9 Distance 1730m

Tuesday, 16 April 2024

Gross Time: 2:11.60 MileRate: 2:02.40 LeadTime: 8.50s First Qtr: 31.00s Second Qtr: 30.80s Third Qtr: 30.90s Fourth Qtr: 30.40s

DATA TABLE: 800 / 400 Posi's are position from leader and (how wide the horse was at that position)

Ν	lo Horse	Plc	Mar	800 Posi	400 Posi	Time	3rd Qtr	4th Qt
3	LADIESHAVTIME	1	0.0m	10.7m (0)	5.8m (2)	2:11.60	30.52s	29.96s
2	FOLLOW YOUR MOTHER	2	4.3m	0.0m (0)	0.0m (0)	2:11.94	30.90s	30.74s
4	BATAVIA WEST	3	12.3m	4.5m (0)	4.2m (1)	2:12.58	30.88s	31.06s
į	KINKY	4	69.9m	38.9m (0)	46.2m (0)	2:17.16	31.44s	32.44s



