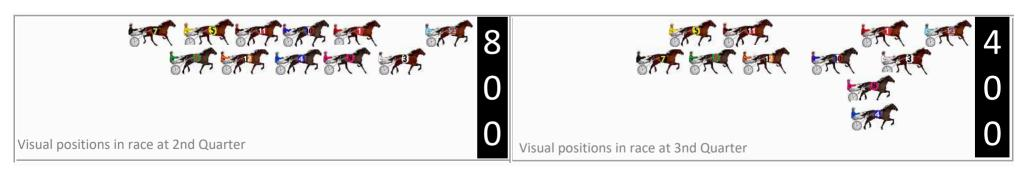
Gross Time: 2:38.10 MileRate: 1:59.50 LeadTime: 37.90s First Qtr: 30.20s Second Qtr: 29.40s Third Qtr: 29.90s Fourth Qtr: 30.70s

DATA TABLE: 800 / 400 Posi's are position from leader and (how wide the horse was at that position)

	DATA TABLE: 800 / 400 Posi's are position from leader and (how wide the horse was at that position)										
No	Horse	Plc	Mar	800 Posi	400 Posi	Time	3rd Qtr	4th Qt			
2	BEALAWYER	1	0.0m	0.0m (0)	0.0m (0)	2:38.10	29.90s	30.70s			
10	DOCTOR STEVE	2	0.5m	11.5m (0)	9.1m (1)	2:38.14	29.74s	30.06s			
4	GOTA GOOD WARHOL	3	2.1m	12.1m (1)	5.9m (3)	2:38.27	29.47s	30.42s			
8	TRIROYALE BRIGADE	4	4.5m	8.2m (1)	6.2m (2)	2:38.46	29.76s	30.60s			
1	ELLIEGOZOOM	5	5.2m	7.4m (0)	5.1m (0)	2:38.52	29.74s	30.74s			
3	LETS ROCK TONIGHT	6	6.4m	3.8m (1)	3.5m (1)	2:38.61	29.88s	30.95s			
6	LUKES MISTAKE	7	7.6m	20.5m (1)	18.9m (1)	2:38.71	29.82s	29.89s			
12	IMA AUSSIE ARTIST	8	10.1m	16.4m (1)	14.6m (1)	2:38.91	29.80s	30.41s			
7	EUSTON FLYER	9	10.4m	23.8m (0)	23.1m (1)	2:38.94	29.90s	29.79s			
5	RODGER JAMES	10	17.6m	19.4m (0)	20.5m (0)	2:39.51	30.02s	30.57s			
11	FIRST AIRBORNE	11	128.0m	15.3m (0)	16.2m (0)	2:48.38	30.00s	39.76s			

Finish Position and metres gained First Arrow shows distance gain/loss from 2nd Qtr to 3rd Qtr, Second Arrow shows distance gain/loss from 3rd Qtr to Finish Blue arrow indicates best gain in these quarters. +2.4 +3.8 +2.0 +1.7 +2.3 -0.1 +0.3 -2.9 +11.6 +11.3 +4.5 +0.7 +12.7

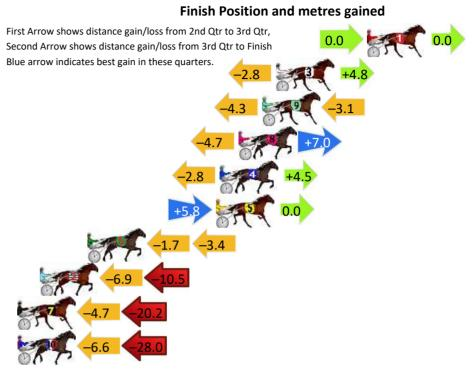







Gross Time: 2:38.50 MileRate: 1:59.70 LeadTime: 37.60s First Qtr: 31.70s Second Qtr: 30.60s Third Qtr: 29.30s Fourth Qtr: 29.30s

	A TABLE: 800 / 400 Posi's a Horse	Plc			400 Posi		3rd Qtr	
1	FRANKLIN DELANO	1	0.0m	0.0m (0)	0.0m (0)	2:38.50	29.30s	29.30s
3	PRIME MOVER	2	7.3m	9.3m (1)	12.1m (2)	2:39.06	29.50s	28.98s
9	THE MASKED CRUSADER	3	8.4m	1.0m (1)	5.3m (1)	2:39.15	29.61s	29.56s
8	RAPTOR RAIDER	4	10.3m	12.6m (0)	17.3m (1)	2:39.29	29.64s	28.83s
4	BANK NOTICE	5	11.8m	13.5m (1)	16.3m (2)	2:39.41	29.50s	29.02s
5	RIGGERS RIVER	6	12.1m	17.9m (1)	12.1m (1)	2:39.43	28.88s	29.35s
6	ROLLYOUROWN	7	22.4m	17.3m (0)	19.0m (3)	2:40.22	29.43s	29.64s
2	THINGS CHANGE	8	26.2m	8.8m (0)	15.7m (0)	2:40.51	29.80s	30.17s
7	THIS TIME JACKO	9	29.9m	5.0m (1)	9.7m (3)	2:40.80	29.65s	30.89s
10	MANEA	10	39.3m	4.7m (0)	11.3m (0)	2:41.52	29.78s	31.50s











Gloucester Park Race 3 Distance 2130m

Tuesday, 23 April 2024

Gross Time: 2:36.00 MileRate: 1:57.80 LeadTime: 35.60s First Qtr: 29.70s Second Qtr: 30.30s Third Qtr: 29.90s Fourth Qtr: 30.50s

No	Horse	Plc	Mar	800 Posi	400 Posi	Time	3rd Qtr	4th Qt
5	MAJOR CORRIDA	1	0.0m	6.7m (1)	6.2m (1)	2:36.00	29.86s	30.04s
7	SIDSTREPO	2	3.1m	10.5m (1)	9.9m (1)	2:36.25	29.86s	30.01s
6	TRITTRITTBANGBAN G	3	4.9m	13.2m (0)	13.9m (2)	2:36.39	29.96s	29.85s
2	LUKE ATTACK	4	11.0m	0.0m (0)	0.0m (0)	2:36.88	29.90s	31.38s
8	HES A COOL MACH	5	13.0m	15.1m (1)	8.9m (2)	2:37.04	29.44s	30.87s
1	PACIFIC EAGLE	6	13.3m	4.6m (0)	5.1m (0)	2:37.06	29.94s	31.18s
3	CAVALRY CALL	7	17.2m	8.9m (0)	10.9m (0)	2:37.37	30.06s	31.05s
4	WASA HEAT SEEKER	7	17.2m	2.4m (1)	1.9m (1)	2:37.37	29.86s	31.73s









Gross Time: 3:09.80 MileRate: 2:00.40 LeadTime: 70.20s First Qtr: 31.20s Second Qtr: 30.00s Third Qtr: 29.30s Fourth Qtr: 29.10s

DATA TABLE: 800 / 400 Posi's are position from leader and (how wide the horse was at that position)

No	Horse	Plc	Mar	800 Posi	400 Posi	Time	3rd Qtr	4th Qt
9	FRANKIE J HOLDEN	1	0.0m	2.2m (1)	0.0m (1)	3:09.80	29.14s	29.10s
11	DUTY BOUND	2	0.5m	10.4m (1)	9.7m (2)	3:09.84	29.24s	28.44s
10	GEE SMITH	3	3.4m	7.7m (0)	11.3m (1)	3:10.06	29.56s	28.54s
8	BEACH CAPTAIN	4	7.3m	18.7m (1)	18.7m (1)	3:10.36	29.30s	28.30s
12	IFEEL SIKDARL	5	7.5m	11.8m (0)	13.8m (0)	3:10.37	29.44s	28.67s
3	NAVAL AVIATOR	6	8.6m	6.3m (1)	6.3m (1)	3:10.46	29.30s	29.30s
7	LITTLE BITOF FUN	7	9.7m	21.2m (0)	24.0m (0)	3:10.54	29.50s	28.10s
2	WALSH	8	11.0m	3.9m (0)	8.0m (0)	3:10.64	29.60s	29.36s
4	HAVE AGO JOE	9	11.7m	0.0m (0)	3.0m (0)	3:10.69	29.52s	29.78s
6	AMERICAN BULLITT	10	15.0m	17.0m (0)	19.0m (0)	3:10.95	29.44s	28.87s
5	BALTIC ACE	11	15.3m	14.0m (1)	16.8m (2)	3:10.97	29.50s	29.05s

Finish Position and metres gained





Visual positions in race at 2nd Quarter








Gross Time: 2:38.70 MileRate: 1:59.90 LeadTime: 38.40s First Qtr: 31.00s Second Qtr: 30.50s Third Qtr: 29.20s Fourth Qtr: 29.60s

DATA TABLE: 800 / 400 Posi's are position from leader and (how wide the horse was at that position)

D/ (1	DATA TABLE: 800 / 400 Posi's are position from leader and (how wide the horse was at that position)										
No	Horse	Plc	Mar	800 Posi	400 Posi	Time	3rd Qtr	4th Qt			
6	FIREPLAY	1	0.0m	9.1m (1)	9.3m (1)	2:38.70	29.22s	28.92s			
2	TUX AND TAILS	2	1.4m	0.6m (1)	1.4m (1)	2:38.81	29.26s	29.61s			
1	IDEAL SECRET	3	1.5m	0.0m (0)	0.0m (0)	2:38.82	29.20s	29.72s			
4	FOLLOW THE MUSIC	4	4.7m	4.7m (1)	5.2m (1)	2:39.06	29.24s	29.58s			
3	DWAYNE	5	4.9m	4.4m (0)	4.4m (0)	2:39.08	29.20s	29.66s			
5	JILLIBY JAKE	6	6.1m	8.6m (0)	8.2m (0)	2:39.17	29.18s	29.47s			
9	GENERAL JOLT	7	13.3m	13.2m (1)	13.2m (1)	2:39.73	29.20s	29.67s			
8	BATAVIA BLACKHOLE	8	16.8m	18.7m (0)	20.3m (0)	2:40.00	29.32s	29.42s			
7	TEPELO STAR	9	17.5m	14.1m (0)	14.5m (0)	2:40.06	29.24s	29.90s			

Finish Position and metres gained First Arrow shows distance gain/loss from 2nd Qtr to 3rd Qtr, Second Arrow shows distance gain/loss from 3rd Qtr to Finish Blue arrow indicates best gain in these quarters. -0.2 +9.3 -0.8 -0.8 0.0 -1.5 -0.5 +0.4 5 +2.1 -0.4 -3.0







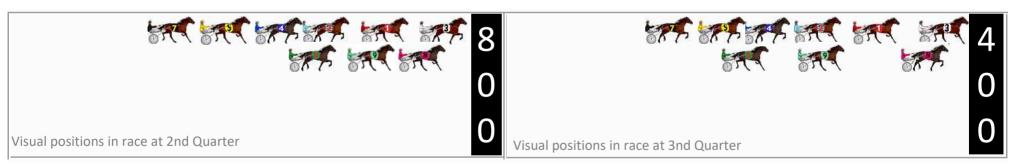
Gloucester Park Race 6 Distance 2130m

Tuesday, 23 April 2024

Gross Time: 2:39.70 MileRate: 2:00.70 LeadTime: 36.70s First Qtr: 33.50s Second Qtr: 31.30s Third Qtr: 29.20s Fourth Qtr: 29.00s

No	Horse	Plc	Mar	800 Posi	400 Posi	Time	4th Qt	
3	CHAMBRAY	1	0.0m	0.0m (0)	0.0m (0)	2:39.70	29.20s	29.00s
8	CABSAV	2	4.4m	1.7m (1)	1.4m (1)	2:40.03	29.18s	29.23s
4	MALAKIE	3	6.7m	13.2m (0)	14.1m (0)	2:40.21	29.26s	28.49s
2	CELEBRITY CHEF	4	9.9m	9.4m (0)	10.0m (0)	2:40.45	29.24s	29.03s
1	LENI ROSE	5	10.6m	4.7m (0)	5.3m (0)	2:40.51	29.24s	29.43s
5	SWEETEST THING	6	14.2m	17.6m (0)	17.7m (0)	2:40.78	29.20s	28.80s
7	NANCY KAY	7	17.2m	21.8m (0)	21.9m (0)	2:41.01	29.20s	28.73s
6	HOPE	8	21.2m	10.5m (1)	15.8m (1)	2:41.31	29.58s	29.47s
9	HALF KIDDING	9	21.2m	5.8m (1)	9.7m (1)	2:41.31	29.48s	29.91s

Finish Position and metres gained
First Arrow shows distance gain/loss from 2nd Qtr to 3rd Qtr, Second Arrow shows distance gain/loss from 3rd Qtr to Finish 0.0
Blue arrow indicates best gain in these quarters. +0.3 -3.0 -1.4
-0.6 +0.1 -0.6 -5.3
-0.1 +3.5
-0.1 +4.7
-5.3 -3.9 -11.5







Gloucester Park Race 7 Distance 2130m

Tuesday, 23 April 2024

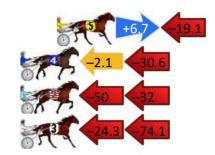
Gross Time: 2:34.20 MileRate: 1:56.50 LeadTime: 35.20s First Qtr: 31.00s Second Qtr: 29.30s Third Qtr: 29.20s Fourth Qtr: 29.50s


DATA TABLE: 800 / 400 Posi's are position from leader and (how wide the horse was at that position)

No	Horse	Plc	Mar	800 Posi	400 Posi	Time	3rd Qtr	4th Qt
1	GOLDEN LODE	1	0.0m	8.3m (0)	6.5m (0)	2:34.20	29.08s	29.02s
6	HEEZ GOOD AS GOLD	2	0.2m	3.9m (0)	0.0m (2)	2:34.22	28.92s	29.52s
7	RATTLIN LILLY	3	5.3m	3.3m (1)	1.9m (1)	2:34.61	29.10s	29.77s
5	HAPPICHAPPI	4	25.1m	12.7m (1)	6.0m (1)	2:36.14	28.72s	31.00s
4	UNDER THE STARZZZ	5	32.7m	0.0m (0)	2.1m (0)	2:36.73	29.36s	31.87s
2	SUNNIE BEACH	6	95.9m	15.2m (0)	64.4m (0)	2:41.62	32.80s	32.22s
3	TRUNKEY CARRAWA	7	222.1m	123.7m (0)	148.0m (0)	2:51.38	31.02s	35.88s

Finish Position and metres gained

First Arrow shows distance gain/loss from 2nd Qtr to 3rd Qtr, Second Arrow shows distance gain/loss from 3rd Qtr to Finish Blue arrow indicates best gain in these quarters. +1.8 +6.5 +6.5










Gross Time: 2:38.30 MileRate: 1:59.60 LeadTime: 37.40s First Qtr: 30.90s Second Qtr: 30.40s Third Qtr: 31.30s Fourth Qtr: 28.30s

DATA TABLE: 800 / 400 Posi's are position from leader and (how wide the horse was at that position)

No	Horse	Plc	Mar	800 Posi	400 Posi	Time	3rd Qtr	4th Qt
3	LUCKY LOU WHITBY	1	0.0m	0.0m (0)	0.0m (0)	2:38.30	31.30s	28.30s
10	ICY COLD	2	11.0m	13.2m (1)	1.4m (1)	2:39.12	30.40s	29.02s
2	DIAMOND WORLD	3	17.2m	3.7m (0)	4.3m (0)	2:39.58	31.34s	29.26s
1	LUCY VICTORIA	4	19.2m	9.0m (0)	8.6m (0)	2:39.73	31.26s	29.09s
4	HURRICANE JOY	5	24.2m	4.2m (1)	10.8m (1)	2:40.10	31.78s	29.30s
6	HURRICANEHOPE	6	31.5m	19.9m (0)	25.7m (1)	2:40.64	31.70s	28.74s
12	LUNETTA	7	34.1m	9.0m (1)	12.8m (2)	2:40.84	31.56s	29.89s
11	MISS KNOWALL	8	37.7m	0.3m (1)	6.8m (1)	2:41.10	31.78s	30.60s
7	VYBRANT	9	60.9m	16.7m (2)	20.8m (0)	2:42.83	31.58s	31.29s
9	TERASITA	10	87.9m	15.6m (0)	25.4m (0)	2:44.84	32.00s	32.96s

Finish Position and metres gained First Arrow shows distance gain/loss from 2nd Qtr to 3rd Qtr, Second Arrow shows distance gain/loss from 3rd Qtr to Finish Blue arrow indicates best gain in these quarters -0.6 -12.9 +0.4 -6.6 -13.4 -5.8 -5.8 -3.8 -21.3 -4.1 -40.1







Gloucester Park Race 9 Distance 2536m

Tuesday, 23 April 2024

Gross Time: 3:19.20 MileRate: 2:06.40 LeadTime: 73.20s First Qtr: 32.40s Second Qtr: 30.70s Third Qtr: 31.10s Fourth Qtr: 31.80s

	Horse	Plc	Mar	800 Posi	400 Posi	Time	3rd Qtr	
7	STAY FOCUSED	1	0.0m	7.3m (1)	8.2m (1)	3:19.20	31.18s	31.16s
2	SELLUNE	2	0.8m	8.7m (0)	8.5m (0)	3:19.27	31.10 s	31.21s
5	MAJESTIC COURTNEY	3	4.5m	0.0m (0)	0.0m (0)	3:19.57	31.10s	32.17s
6	BEEFOUR BACARDI	4	6.0m	2.4m (1)	3.6m (1)	3:19.70	31.20s	32.02s
1	DREAMBIGAIMHIGH	5	7.3m	3.9m (0)	3.8m (0)	3:19.81	31.10s	32.11s
4	ONE BID BUYS	6	18.9m	17.8m (0)	21.8m (0)	3:20.77	31.44s	31.67s
3	LUCKY CHARM	7	31.2m	13.6m (0)	16.4m (0)	3:21.79	31.34s	33.11s

