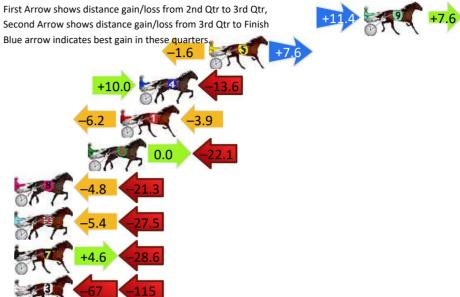

Gross Time: 2:45.30 MileRate: 2:02.80 LeadTime: 43.50s First Qtr: 33.40s Second Qtr: 28.70s Third Qtr: 29.60s Fourth Qtr: 30.10s

DATA TABLE: 800 / 400 Posi's are position from leader and (how wide the horse was at that position)

| No | Horse           | Plc | Mar    | 800 Posi  | 400 Posi  | Time    | 3rd Qtr | 4th Qt |
|----|-----------------|-----|--------|-----------|-----------|---------|---------|--------|
| 9  | NICKYS SON      | 1   | 0.0m   | 19.0m (1) | 7.6m (1)  | 2:45.30 | 28.76s  | 29.53s |
| 5  | SELLUNE         | 2   | 12.4m  | 18.4m (0) | 20.0m (0) | 2:46.28 | 29.72s  | 29.53s |
| 4  | DREAMBIGAIMHIGH | 3   | 18.0m  | 14.4m (1) | 4.4m (0)  | 2:46.72 | 28.85s  | 31.12s |
| 1  | THE BEAT        | 4   | 19.5m  | 9.4m (0)  | 15.6m (1) | 2:46.84 | 30.06s  | 30.39s |
| 6  | BONNIE RAE      | 5   | 22.1m  | 0.0m (1)  | 0.0m (0)  | 2:47.04 | 29.59s  | 31.75s |
| 8  | TENNERSON       | 6   | 36.5m  | 10.4m (1) | 15.2m (0) | 2:48.18 | 29.94s  | 31.69s |
| 2  | IM GAVOCHE      | 7   | 37.7m  | 4.8m (0)  | 10.2m (0) | 2:48.27 | 29.98s  | 32.16s |
| 7  | LUCKY CHARM     | 8   | 47.6m  | 23.6m (1) | 19.0m (2) | 2:49.05 | 29.24s  | 32.24s |
| 3  | THE HONOURS     | 9   | 194.8m | 13.8m (0) | 80.0m (0) | 3:00.66 | 34.44s  | 38.69s |

# Finish Position and metres gained Arrow shows distance gain/loss from 2nd Qtr to 3rd Qtr,









# Pinjarra Race 2 Distance 1684m

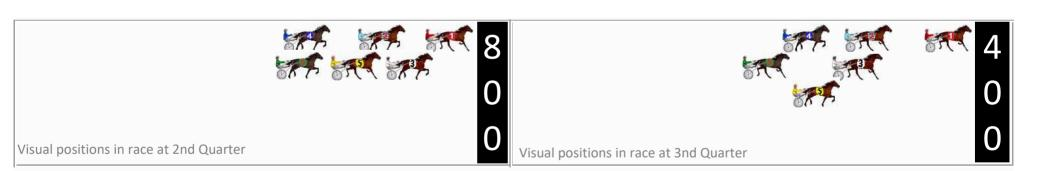
# Monday, 15 April 2024

Gross Time: 2:03.00 MileRate: 1:57.60 LeadTime: 4.90s First Qtr: 31.50s Second Qtr: 28.40s Third Qtr: 28.80s Fourth Qtr: 29.40s

DATA TABLE: 800 / 400 Posi's are position from leader and (how wide the horse was at that position)

| No | Horse             | Plc | Mar   | 800 Posi  | 400 Posi  | Time    | 3rd Qtr | 4th Qt |
|----|-------------------|-----|-------|-----------|-----------|---------|---------|--------|
| 1  | INTO THE FUTURE   | 1   | 0.0m  | 0.0m (0)  | 0.0m (0)  | 2:03.00 | 28.80s  | 29.40s |
| 4  | POPPYS LAST DANCE | 2   | 1.6m  | 11.4m (0) | 11.4m (0) | 2:03.12 | 28.81s  | 28.68s |
| 2  | ALLIZEE           | 3   | 5.8m  | 5.4m (0)  | 6.4m (0)  | 2:03.45 | 28.87s  | 29.36s |
| 6  | MICKEY BE SWIFT   | 4   | 10.6m | 12.0m (1) | 14.6m (1) | 2:03.82 | 28.99s  | 29.11s |
| 5  | BEATITLIKEBECA    | 5   | 14.3m | 7.6m (1)  | 10.6m (2) | 2:04.10 | 29.01s  | 29.67s |
| 3  | MAJOR TYPHOON     | 6   | 25.5m | 3.2m (1)  | 7.4m (1)  | 2:04.97 | 29.09s  | 30.72s |








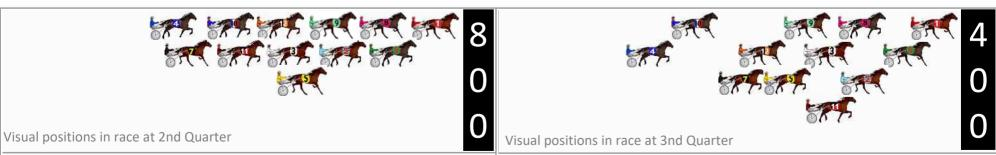


Gross Time: 2:03.70 MileRate: 1:58.20 LeadTime: 6.00s First Qtr: 30.50s Second Qtr: 30.60s Third Qtr: 28.40s Fourth Qtr: 28.20s

DATA TABLE: 800 / 400 Posi's are position from leader and (how wide the horse was at that position)

| DAT | A TABLE: 800 / 400 Posi's a | re po | sition from | ı leader and (h | ow wide the h | orse was at | that positic | n)     |
|-----|-----------------------------|-------|-------------|-----------------|---------------|-------------|--------------|--------|
| No  | Horse                       | Plc   | Mar         | 800 Posi        | 400 Posi      | Time        | 3rd Qtr      | 4th Qt |
| 1   | GO MARIO                    | 1     | 0.0m        | 0.0m (0)        | 0.0m (0)      | 2:03.70     | 28.40s       | 28.20s |
| 2   | ROCKIN LE MONDE             | 2     | 8.3m        | 7.4m (1)        | 5.6m (2)      | 2:04.32     | 28.27s       | 28.39s |
| 6   | SONIC SEELSTER              | 3     | 10.5m       | 3.4m (1)        | 2.2m (1)      | 2:04.48     | 28.32s       | 28.78s |
| 3   | LUCKY LOU WHITBY            | 4     | 11.7m       | 11.6m (1)       | 8.6m (1)      | 2:04.57     | 28.19s       | 28.42s |
| 4   | IDEAL INTEREST              | 5     | 15.9m       | 21.0m (0)       | 22.8m (1)     | 2:04.88     | 28.52s       | 27.72s |
| 9   | ALTAR                       | 6     | 16.4m       | 8.2m (0)        | 10.2m (0)     | 2:04.92     | 28.54s       | 28.63s |
| 8   | VYBRANT                     | 7     | 18.1m       | 4.2m (0)        | 5.8m (0)      | 2:05.04     | 28.52s       | 29.06s |
| 10  | HURRICANEHOPE               | 8     | 18.3m       | 16.4m (0)       | 19.2m (0)     | 2:05.06     | 28.60s       | 28.14s |
| 12  | ICY COLD                    | 9     | 20.1m       | 12.4m (0)       | 13.8m (1)     | 2:05.19     | 28.50s       | 28.64s |
| 7   | THERE AND THEN              | 10    | 25.1m       | 19.8m (1)       | 15.4m (2)     | 2:05.56     | 28.09s       | 28.88s |
| 11  | GAITCRASHER                 | 11    | 31.0m       | 15.6m (1)       | 8.4m (3)      | 2:06.00     | 27.90s       | 29.78s |
| 5   | JOBESTAR                    | 12    | 34.1m       | 10.8m (2)       | 11.8m (2)     | 2:06.23     | 28.48s       | 29.76s |







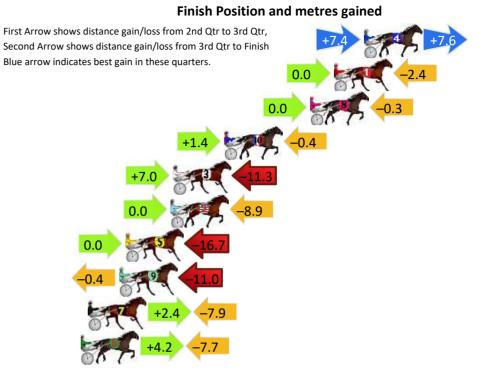



RISE Digital, Harness Racing Australia nor the provider accepts any responsibility for the completeness or accuracy of any of the information contained herein, and makes no representations about its suitability for any particular purpose. Users should make their own judgements about those matters and/or seek independent advice. You assume all risks associated with use of data provided on this page

Gross Time: 2:45.80 MileRate: 2:02.10 LeadTime: 44.20s First Qtr: 32.50s Second Qtr: 29.90s Third Qtr: 30.20s Fourth Qtr: 29.00s

DATA TABLE: 800 / 400 Posi's are position from leader and (how wide the horse was at that position)

|    | ra table: 800 / 400 Posi's a<br>Horse | Plc |       |           | 400 Posi  |         | and Qtr |        |
|----|---------------------------------------|-----|-------|-----------|-----------|---------|---------|--------|
| 4  | RIGGERS RIVER                         | 1   | 0.0m  | 15.0m (1) | 7.6m (3)  | 2:45.80 | 29.64s  | 28.45s |
| 1  | VEEFORVICTORY                         | 2   | 2.4m  | 0.0m (0)  | 0.0m (0)  | 2:45.98 | 30.20s  | 29.17s |
| 8  | INEEDA DRINK                          | 3   | 4.3m  | 4.0m (0)  | 4.0m (0)  | 2:46.13 | 30.20s  | 29.02s |
| 10 | KINSAABI                              | 4   | 11.2m | 12.2m (0) | 10.8m (1) | 2:46.65 | 30.10s  | 29.03s |
| 3  | PLASTERED                             | 5   | 15.3m | 11.0m (1) | 4.0m (2)  | 2:46.96 | 29.70s  | 29.81s |
| 2  | WHITBYS WORLD                         | 6   | 15.5m | 6.6m (1)  | 6.6m (1)  | 2:46.98 | 30.21s  | 29.64s |
| 5  | KRIPKE                                | 7   | 19.1m | 2.4m (1)  | 2.4m (1)  | 2:47.25 | 30.22s  | 30.20s |
| 9  | DELIGHTABLE                           | 8   | 19.6m | 8.2m (0)  | 8.6m (0)  | 2:47.29 | 30.25s  | 29.79s |
| 7  | BETTOR BE BUCKS                       | 9   | 22.1m | 16.6m (0) | 14.2m (0) | 2:47.48 | 30.04s  | 29.57s |
| 6  | CAPPY THE FIREY                       | 10  | 22.7m | 19.2m (1) | 15.0m (1) | 2:47.53 | 29.90s  | 29.56s |







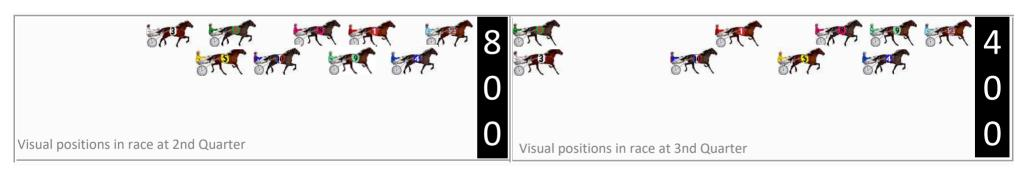


Gross Time: 2:37.80 MileRate: 1:56.20 LeadTime: 41.50s First Qtr: 31.80s Second Qtr: 28.20s Third Qtr: 27.80s Fourth Qtr: 28.50s

DATA TABLE: 800 / 400 Posi's are position from leader and (how wide the horse was at that position)

| No | Horse                | Plc | Mar   | 800 Posi  | 400 Posi  | Time    | 3rd Qtr | 4th Qt |
|----|----------------------|-----|-------|-----------|-----------|---------|---------|--------|
| 2  | KABOCHON             | 1   | 0.0m  | 0.0m (0)  | 0.0m (0)  | 2:37.80 | 27.80s  | 28.50s |
| 9  | BLAZE ON             | 2   | 1.4m  | 7.8m (1)  | 4.4m (0)  | 2:37.90 | 27.56s  | 28.29s |
| 8  | COLORADO BANNER      | 3   | 9.8m  | 10.6m (0) | 8.8m (0)  | 2:38.53 | 27.67s  | 28.57s |
| 5  | ADVANTAGE            | 4   | 17.1m | 18.4m (1) | 11.8m (1) | 2:39.08 | 27.33s  | 28.88s |
| 4  | STORM THE BEACH      | 5   | 35.1m | 2.8m (1)  | 5.0m (1)  | 2:40.43 | 27.93s  | 30.63s |
| 10 | THE FREELANCER       | 6   | 54.5m | 13.8m (1) | 20.4m (1) | 2:41.88 | 28.23s  | 30.92s |
| 1  | BEERSHEBAS<br>SHADOW | 7   | 57.3m | 6.2m (0)  | 16.8m (0) | 2:42.09 | 28.51s  | 31.37s |
| 3  | CAMS BOULDER         | 8   | 59.0m | 22.4m (0) | 33.0m (1) | 2:42.22 | 28.52s  | 30.34s |
| 6  | THE FALCON PRINCE    | 9   | 73.0m | 17.4m (0) | 36.0m (0) | 2:43.26 | 29.07s  | 31.12s |

# Finish Position and metres gained First Arrow shows distance gain/loss from 2nd Qtr to 3rd Qtr, Second Arrow shows distance gain/loss from 3rd Qtr to Finish Blue arrow indicates best gain in these quarters. +3.4 +1.8 -1.0 +6.6 -34.1 -0.6 -40.5 -10.6 -26.0







Gross Time: 2:39.20 MileRate: 1:57.30 LeadTime: 41.70s First Qtr: 30.50s Second Qtr: 28.60s Third Qtr: 28.10s Fourth Qtr: 30.30s


DATA TABLE: 800 / 400 Posi's are position from leader and (how wide the horse was at that position)


| No | Horse            | Plc | Mar   | 800 Posi  | 400 Posi  | Time    | 3rd Qtr | 4th Qt |
|----|------------------|-----|-------|-----------|-----------|---------|---------|--------|
| 4  | RATTLIN LILLY    | 1   | 0.0m  | 3.0m (1)  | 0.0m (0)  | 2:39.20 | 27.88s  | 30.30s |
| 7  | WALL STREET GIRL | 2   | 2.6m  | 6.6m (2)  | 0.6m (1)  | 2:39.41 | 27.66s  | 30.45s |
| 9  | CHAMBRAY         | 3   | 24.3m | 12.4m (0) | 22.6m (1) | 2:41.13 | 28.84s  | 30.43s |
| 11 | ROCKIN THE TREND | 4   | 26.1m | 13.4m (1) | 17.8m (2) | 2:41.27 | 28.40s  | 30.93s |
| 2  | YANKEEDELIGHT    | 5   | 27.6m | 7.8m (1)  | 18.4m (1) | 2:41.39 | 28.84s  | 30.99s |
| 10 | ALFA PRINCESS    | 6   | 34.1m | 22.6m (0) | 28.6m (0) | 2:41.91 | 28.52s  | 30.71s |
| 5  | DOCTOR CATHERINE | 7   | 35.3m | 4.0m (0)  | 10.4m (1) | 2:42.00 | 28.50s  | 32.18s |
| 3  | GO HOME JO       | 8   | 40.7m | 26.8m (0) | 31.0m (1) | 2:42.43 | 28.38s  | 31.03s |
| 1  | MISS STEFANI     | 9   | 44.7m | 8.2m (0)  | 19.8m (0) | 2:42.75 | 28.87s  | 32.18s |
| 6  | KOOLBARDI NAVAJO | 10  | 47.1m | 0.0m (0)  | 8.0m (0)  | 2:42.94 | 28.57s  | 33.25s |
| 8  | HEART OF SAHARA  | 11  | 80.5m | 17.8m (0) | 41.0m (0) | 2:45.59 | 29.68s  | 33.28s |

### Finish Position and metres gained

First Arrow shows distance gain/loss from 2nd Qtr to 3rd Qtr, Second Arrow shows distance gain/loss from 3rd Qtr to Finish Blue arrow indicates best gain in these quarters.











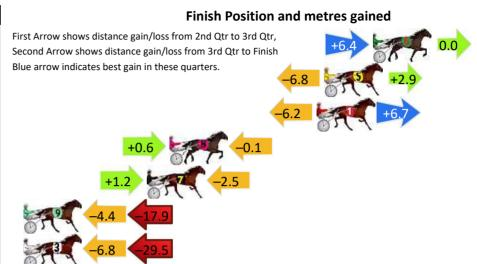
# Pinjarra Race 7 Distance 2116m

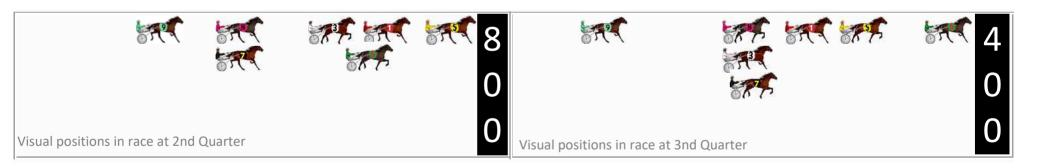
# Monday, 15 April 2024

Gross Time: 2:35.20 MileRate: 1:58.10 LeadTime: 37.90s First Qtr: 31.00s Second Qtr: 29.90s Third Qtr: 27.30s Fourth Qtr: 29.10s

DATA TABLE: 800 / 400 Posi's are position from leader and (how wide the horse was at that position)

|   | Horse           | Plc | Mar   | 800 Posi  | 400 Posi  | Time    | 3rd Qtr | 4th Qt |
|---|-----------------|-----|-------|-----------|-----------|---------|---------|--------|
| 6 | IDEALINGOLD     | 1   | 0.0m  | 6.4m (1)  | 0.0m (0)  | 2:35.20 | 26.85s  | 29.10s |
| 5 | JILL MACH       | 2   | 3.9m  | 0.0m (0)  | 6.8m (0)  | 2:35.50 | 27.78s  | 28.89s |
| 1 | CRY HAVOC       | 3   | 4.5m  | 5.0m (0)  | 11.2m (0) | 2:35.54 | 27.75s  | 28.62s |
| 8 | BLOCKJORG       | 4   | 16.3m | 16.8m (0) | 16.2m (0) | 2:36.44 | 27.26s  | 29.11s |
| 7 | MASTER LEIGHTON | 5   | 18.1m | 16.8m (1) | 15.6m (2) | 2:36.58 | 27.21s  | 29.28s |
| 9 | HOTFOOT IT      | 6   | 45.5m | 23.2m (0) | 27.6m (0) | 2:38.67 | 27.57s  | 30.39s |
| 3 | GOV STARZZZ     | 7   | 45.7m | 9.4m (0)  | 16.2m (1) | 2:38.69 | 27.71s  | 31.23s |











Gross Time: 2:42.40 MileRate: 1:59.60 LeadTime: 43.10s First Qtr: 33.10s Second Qtr: 29.70s Third Qtr: 28.60s Fourth Qtr: 27.90s

DATA TABLE: 800 / 400 Posi's are position from leader and (how wide the horse was at that position)

|    | Horse                 | Plc |       |           | 400 Posi  |         | 3rd Qtr |        |
|----|-----------------------|-----|-------|-----------|-----------|---------|---------|--------|
| 6  | CHILLI PUNTER         | 1   | 0.0m  | 0.0m (0)  | 0.0m (0)  | 2:42.40 | 28.60s  | 27.90s |
| 12 | BETTOR HAVE FAITH     | 2   | 3.3m  | 2.8m (1)  | 1.6m (1)  | 2:42.64 | 28.52s  | 28.02s |
| 11 | TWELVE OCLOCK<br>ROCK | 3   | 4.1m  | 10.8m (1) | 6.2m (2)  | 2:42.70 | 28.28s  | 27.75s |
| 3  | BELLES WHISPER        | 4   | 6.3m  | 4.2m (0)  | 4.6m (0)  | 2:42.86 | 28.63s  | 28.02s |
| 9  | AT THE POINTY END     | 5   | 6.9m  | 14.6m (1) | 11.6m (1) | 2:42.91 | 28.39s  | 27.57s |
| 7  | PECUNIOUS             | 6   | 12.4m | 18.4m (1) | 15.8m (1) | 2:43.31 | 28.41s  | 27.66s |
| 4  | PUSHBUTTON ROCK       | 7   | 14.5m | 6.8m (1)  | 6.0m (1)  | 2:43.46 | 28.55s  | 28.49s |
| 8  | IDEAL IVANA           | 8   | 27.9m | 12.4m (0) | 18.4m (0) | 2:44.45 | 29.03s  | 28.56s |
| 5  | BONNIE PAULINE        | 9   | 43.0m | 22.8m (1) | 24.2m (0) | 2:45.55 | 28.71s  | 29.20s |
| 10 | WANDERING GIRL        | 10  | 45.4m | 21.0m (0) | 30.2m (1) | 2:45.73 | 29.26s  | 28.95s |
| 1  | INTERNAL WAVES        | 11  | 45.9m | 8.4m (0)  | 14.4m (0) | 2:45.77 | 29.05s  | 30.08s |
| 2  | RUN STELLA RUN        | 12  | 71.7m | 16.8m (0) | 30.2m (0) | 2:47.66 | 29.58s  | 30.78s |









RISE Digital, Harness Racing Australia nor the provider accepts any responsibility for the completeness or accuracy of any of the information contained herein, and makes no representations about its suitability for any particular purpose. Users should make their own judgements about those matters and/or seek independent advice. You assume all risks associated with use of data provided on this page

Gross Time: 2:41.00 MileRate: 1:58.60 LeadTime: 41.60s First Qtr: 30.70s Second Qtr: 29.40s Third Qtr: 28.90s Fourth Qtr: 30.40s

DATA TABLE: 800 / 400 Posi's are position from leader and (how wide the horse was at that position)

|    | Horse                  | Plc |       |           | 400 Posi  |         | 3rd Qtr |        |
|----|------------------------|-----|-------|-----------|-----------|---------|---------|--------|
| 10 | HI SUGA RUSH           | 1   | 0.0m  | 1.0m (1)  | 0.0m (0)  | 2:41.00 | 28.83s  | 30.40s |
| 11 | IM LIGHTNING<br>BANNER | 2   | 7.0m  | 8.2m (2)  | 4.4m (0)  | 2:41.56 | 28.62s  | 30.60s |
| 8  | RESOLUTION             | 3   | 11.8m | 4.0m (0)  | 10.8m (0) | 2:41.94 | 29.40s  | 30.48s |
| 3  | SUGAR COVERED          | 4   | 23.2m | 5.0m (1)  | 12.4m (1) | 2:42.85 | 29.43s  | 31.22s |
| 4  | THE THIRSTY VET        | 5   | 36.0m | 17.8m (1) | 21.2m (0) | 2:43.86 | 29.12s  | 31.52s |
| 9  | ELEPHANT ROCK          | 5   | 36.0m | 8.8m (0)  | 19.6m (2) | 2:43.86 | 29.67s  | 31.64s |
| 6  | YANKIE KEV             | 7   | 39.5m | 8.8m (1)  | 22.8m (3) | 2:44.14 | 29.90s  | 31.66s |
| 12 | BALINGUP BOY           | 8   | 41.4m | 17.0m (2) | 24.8m (4) | 2:44.29 | 29.44s  | 31.65s |
| 1  | DAWSON SHARD           | 9   | 53.7m | 0.0m (0)  | 21.2m (1) | 2:45.27 | 30.40s  | 32.86s |
| 5  | ROLLYOUROWN            | 10  | 54.1m | 21.8m (1) | 28.4m (1) | 2:45.31 | 29.34s  | 32.34s |
| 2  | DEVILS COURAGE         | 11  | 59.6m | 13.2m (0) | 32.0m (0) | 2:45.74 | 30.23s  | 32.49s |
| 7  | WISE SAGE              | 12  | 69.7m | 18.8m (0) | 35.4m (1) | 2:46.55 | 30.06s  | 32.99s |


### Finish Position and metres gained

First Arrow shows distance gain/loss from 2nd Qtr to 3rd Qtr,
Second Arrow shows distance gain/loss from 3rd Qtr to Finish
Blue arrow indicates best gain in these quarters.

+3.8

-2.6









RISE Digital, Harness Racing Australia nor the provider accepts any responsibility for the completeness or accuracy of any of the information contained herein, and makes no representations about its suitability for any particular purpose. Users should make their own judgements about those matters and/or seek independent advice. You assume all risks associated with use of data provided on this page