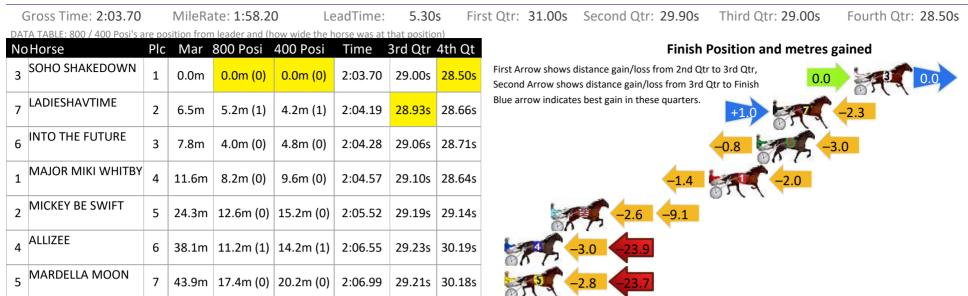
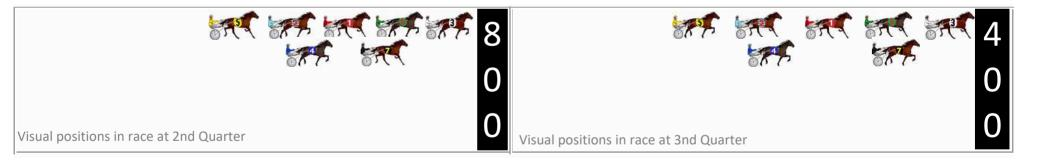




Sectional Analysis Software Not just form Free Trial



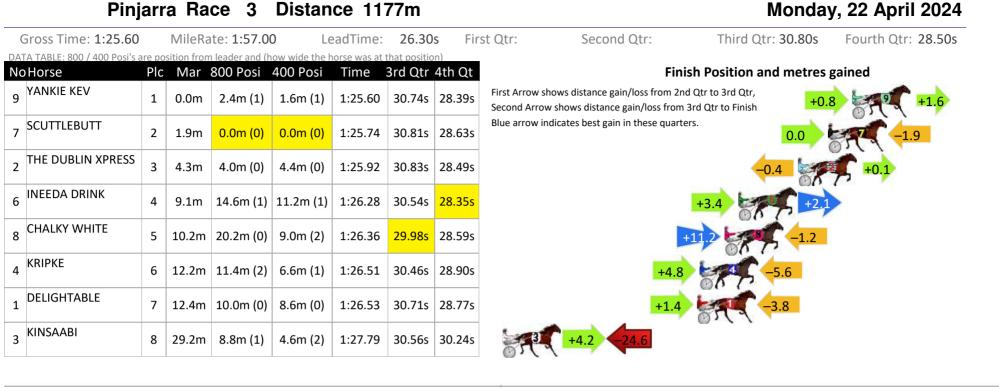





Pinjarra Race 2 Distance 1684m



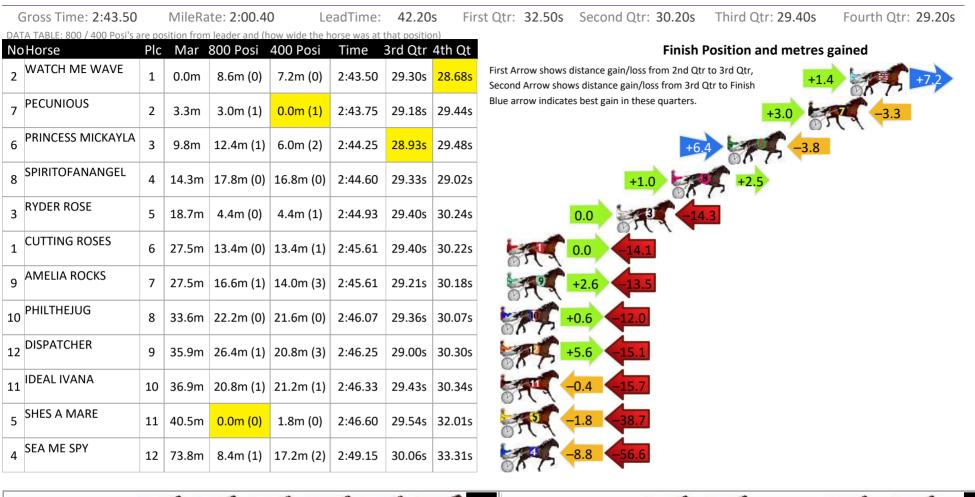
RISE Digital, Harness Racing Australia nor the provider accepts any responsibility for the completeness or accuracy of any of the information contained herein, and makes no representations about its suitability for any particular purpose. Users should make their own judgements about those matters and/or seek independent advice. You assume all risks associated with use of data provided on this page

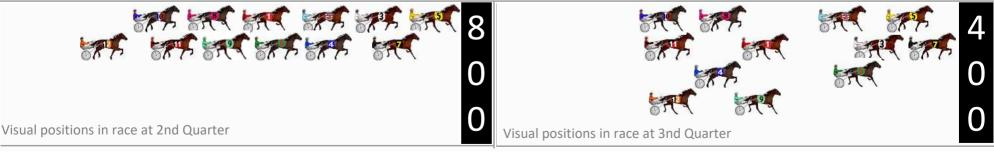








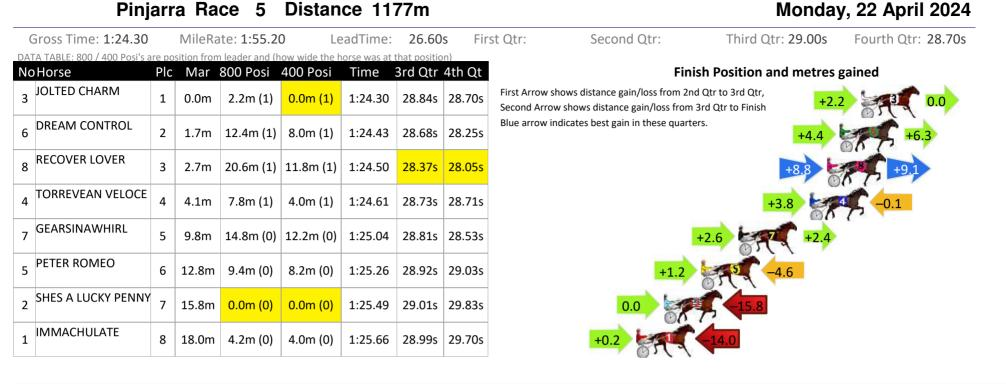







Pinjarra Race 4 Distance 2185m

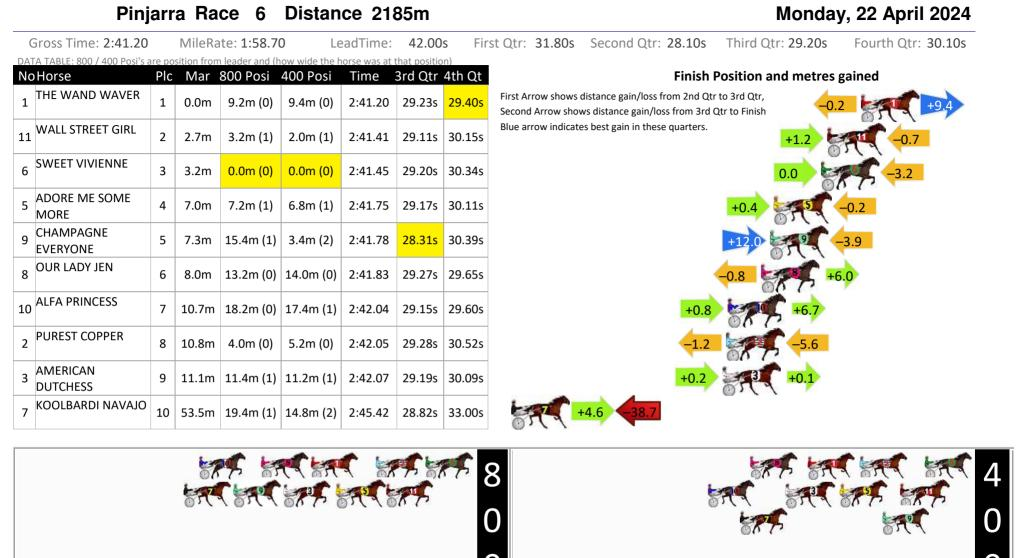
Sectional Analysis Software Not just form | Free Trial RISE Digital, Harness Racing Australia nor the provider accepts any responsibility for the completeness or accuracy of any of the information contained herein, and makes no representations about its suitability for any particular purpose. Users should make their own judgements about those matters and/or seek independent advice. You assume all risks associated with use of data provided on this page









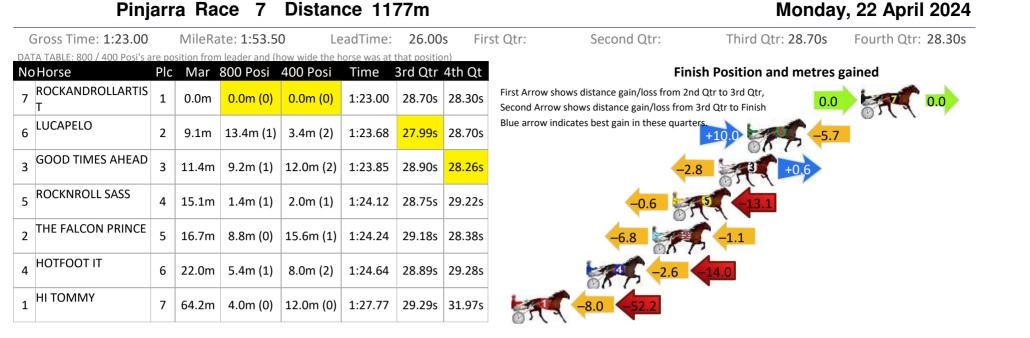


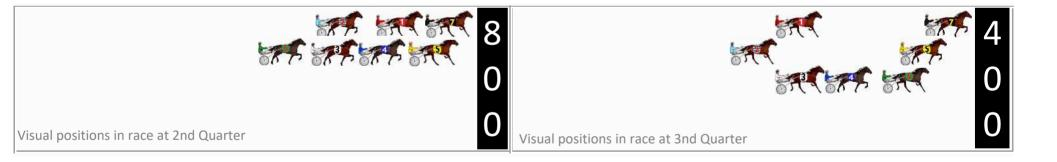
Visual positions in race at 2nd Quarter

Visual positions in race at 3nd Quarter


















Visual positions in race at 3nd Quarter




Pinjarra Race 8 Distance 2631m



RISE Digital, Harness Racing Australia nor the provider accepts any responsibility for the completeness or accuracy of any of the information contained herein, and makes no representations about its suitability for any particular purpose. Users should make their own judgements about those matters and/or seek independent advice. You assume all risks associated with use of data provided on this page

Pinj	arr	Monday, 22 April 2024									
Gross Time: 1:24.60		MileRa	ate: 1:55.6	5 Le	eadTime:	27.60	s Fir	t Qtr: Second Qtr:	Third Qtr: 29.00s	Fourth Qtr: 28.00s	
ATA TABLE: 800 / 400 Posi's are position from leader and (how wide the horse was at that position) Io Horse Plc Mar 800 Posi 400 Posi Time 3rd Qtr 4th Qt Finish Position and metres gained											
NoHorse	PIC	Mar	800 Posi	400 Posi	Time	3rd Qtr	4th Qt	Finish	Position and metres	gained	
3 BLAZE ON	1	0.0m	4.0m (0)	5.4m (0)	1:24.60	29.09s	27.62s	First Arrow shows distance gain/loss from 2nd Qtr to 3rd Qtr, Second Arrow shows distance gain/loss from 3rd Qtr to Finish Blue arrow indicates best gain in these quarters.			
2 COLORADO BANNER	2	0.2m	0.0m (0)	1.4m (0)	1:24.61	29.10s	27.92s				
4 CLASSNSMART	3	0.2m	1.4m (1)	0.0m (1)	1:24.61	28.90s	28.01s		+1.4 -0.2		
6 ROCKIN THE TREND	4	2.8m	6.2m (1)	4.0m (1)	1:24.81	28.84s	27.92s		+2.2	+1.2	
9 MAGIC EYE MICK	5	5.2m	14.0m (0)	8.0m (1)	1:24.98	28.57s	27.81s		+6.0 +2.8		
5 GO HOME JO	6	8.4m	8.4m (0)	9.6m (0)	1:25.22	29.08s	27.92s		-1.2 +1.	2	
8 JINGLING JEWELS	7	9.4m	13.4m (1)	12.4m (1)	1:25.29	28.93s	27.79s	+	1.0 +3.0		
7 CRY HAVOC	8	12.8m	8.0m (2)	3.0m (2)	1:25.54	28.66s	28.68s	+5.0	-9.8		







RISE Digital, Harness Racing Australia nor the provider accepts any responsibility for the completeness or accuracy of any of the information contained herein, and makes no representations about its suitability for any particular purpose. Users should make their own judgements about these methods are able indexendent advice. You need to be a suitability for any particular purpose. those matters and/or seek independent advice. You assume all risks associated with use of data provided on this page