

Gross Time: 2:35.70 MileRate: 1:57.60 LeadTime: 36.90s First Qtr: 30.40s Second Qtr: 29.90s Third Qtr: 29.30s Fourth Qtr: 29.20s

DATA TABLE: 800 / 400 Posi's are position from leader and (how wide the horse was at that position)

	Horse	Plc			400 Posi		3rd Qtr	
4	AMERICAN CRUISE	1	0.0m	6.3m (1)	0.0m (0)	2:35.70	28.84s	29.20s
5	ITS JUSTA SHOTAWAY	2	5.9m	10.4m (1)	3.3m (1)	2:36.15	28.78s	29.41s
10	IDEAL IVANA	3	14.2m	4.1m (0)	8.8m (1)	2:36.79	29.64s	29.65s
6	LORD PUBLISHER	4	15.1m	14.8m (1)	11.0m (2)	2:36.86	29.02s	29.55s
12	ROCKABILITY	5	16.8m	23.1m (1)	16.8m (2)	2:36.99	28.84s	29.26s
11	RIGGERS RIVER	6	24.5m	13.2m (0)	17.3m (0)	2:37.58	29.60s	29.82s
2	VISITING HOURS	7	36.7m	9.1m (0)	13.8m (1)	2:38.51	29.64s	31.01s
7	BALINGUP BOY	8	43.6m	2.2m (1)	18.4m (1)	2:39.04	30.48s	31.20s
9	EL AY EAGLE	9	43.7m	27.2m (0)	21.0m (3)	2:39.05	28.84s	31.02s
3	THIS TIME JACKO	10	52.5m	19.0m (1)	22.0m (2)	2:39.72	29.52s	31.62s
8	THE PROTOTYPE	11	54.6m	18.7m (0)	24.2m (0)	2:39.88	29.70s	31.62s
1	FLYING COPPA	12	62.5m	0.0m (0)	7.7m (0)	2:40.49	29.86s	33.43s

Finish Position and metres gained









RISE Digital, Harness Racing Australia nor the provider accepts any responsibility for the completeness or accuracy of any of the information contained herein, and makes no representations about its suitability for any particular purpose. Users should make their own judgements about those matters and/or seek independent advice. You assume all risks associated with use of data provided on this page

Gross Time: 3:13.60 MileRate: 2:02.80 LeadTime: 73.40s First Qtr: 32.10s Second Qtr: 31.10s Third Qtr: 29.60s Fourth Qtr: 27.40s

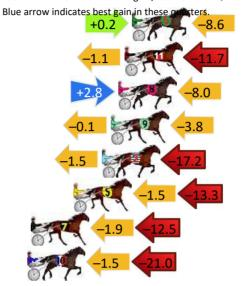
DATA TABLE: 800 / 400 Posi's are position from leader and (how wide the horse was at that position)

	Horse	Plc	Mar	800 Posi	400 Posi	Time	3rd Qtr	4th Qt
1	COVERNOTE	1	0.0m	0.0m (0)	0.0m (0)	3:13.60	29.60s	27.40s
6	SIDSTREPO	2	18.5m	10.1m (1)	9.9m (1)	3:14.93	29.56s	28.03s
11	LUKE ATTACK	3	19.1m	6.3m (1)	7.4m (2)	3:14.98	29.66s	28.25s
8	BEYOND BLING	4	19.6m	14.4m (1)	11.6m (2)	3:15.01	29.36s	27.99s
9	JILLIBY JAKE	5	20.2m	16.3m (0)	16.4m (1)	3:15.06	29.56s	27.69s
2	SOHO CONFIDENTIAL	6	20.9m	2.2m (1)	3.7m (1)	3:15.11	29.70s	28.65s
5	BEALAWYER	7	23.2m	8.4m (0)	9.9m (0)	3:15.27	29.68s	28.37s
7	LETS ROCK TONIGHT	8	26.6m	12.2m (0)	14.1m (0)	3:15.52	29.70s	28.32s
10	TEPELO STAR	9	26.9m	4.4m (0)	5.9m (0)	3:15.54	29.70s	28.92s

Finish Position and metres gained

First Arrow shows distance gain/loss from 2nd Qtr to 3rd Qtr, Second Arrow shows distance gain/loss from 3rd Qtr to Finish







Visual positions in race at 2nd Quarter



Visual positions in race at 3nd Quarter





Gross Time: 2:34.10 MileRate: 1:56.40 LeadTime: 37.30s First Qtr: 31.30s Second Qtr: 29.30s Third Qtr: 28.60s Fourth Qtr: 27.60s

DATA TABLE: 800 / 400 Posi's are position from leader and (how wide the horse was at that position)


	Horse	Plc	Mar	800 Posi	400 Posi	Time	3rd Qtr	4th Qt
3	IFEEL SIKDARL	1	0.0m	0.0m (0)	0.0m (0)	2:34.10	28.60s	27.60s
1	HOTFOOT IT	2	17.6m	4.5m (0)	6.3m (0)	2:35.38	28.72s	28.44s
7	MASTER LEIGHTON	3	20.8m	11.8m (2)	3.5m (2)	2:35.61	28.00s	28.87s
10	HENWOOD BAY	4	23.2m	9.9m (0)	11.7m (0)	2:35.78	28.72s	28.46s
4	AMERICAN BULLITT	5	26.0m	17.2m (2)	9.8m (3)	2:35.99	28.07s	28.80s
6	STAR OF WILLOUGHBY	6	27.7m	13.8m (0)	15.8m (0)	2:36.11	28.72s	28.51s
11	GREGARMY	7	28.8m	1.1m (1)	4.9m (1)	2:36.19	28.86s	29.35s
9	THOMSON BAY	8	30.0m	5.4m (1)	8.9m (2)	2:36.28	28.84s	29.15s
2	PIVOTAL	9	34.2m	14.4m (1)	15.2m (2)	2:36.58	28.64s	29.02s
8	HERE COMES SHARKIE	10	45.9m	9.6m (1)	13.8m (1)	2:37.43	28.88s	29.97s

Finish Position and metres gained

First Arrow shows distance gain/loss from 2nd Qtr to 3rd Qtr, Second Arrow shows distance gain/loss from 3rd Qtr to Finish



Second Arrow shows distance gain/loss from 3rd Qtr to Fin
Blue arrow indicates best gain in these quarters. -1.8 -11.3
-1.8 -11.5
+7.4 -16.2
-2.0 -11.9
-3.8 -23.9
-3.5 -21.1
-0.8 -19.0
-4.2 -32.1





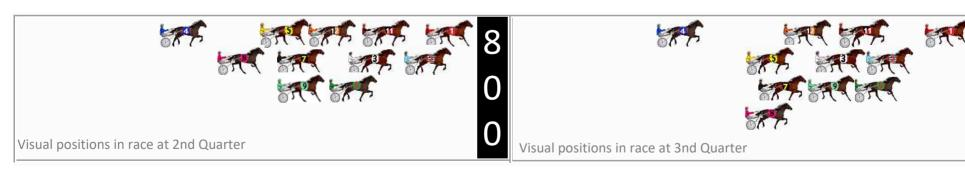


Gross Time: 2:35.20 MileRate: 1:57.30 LeadTime: 36.50s First Qtr: 29.90s Second Qtr: 30.30s Third Qtr: 28.40s Fourth Qtr: 30.10s

DATA TABLE: 800 / 400 Posi's are position from leader and (how wide the horse was at that position)

No	A TABLE: 800 / 400 Posi's a Horse	re po Plc	Mar	800 Posi	400 Posi		3rd Qtr	
2	LITTLE BITOF FUN	1	0.0m	1.7m (1)	4.7m (1)	2:35.20	28.62s	29.76s
1	BETTORORWORSE	2	0.2m	0.0m (0)	0.0m (0)	2:35.22	28.40s	30.12s
6	TUX AND TAILS	3	0.5m	7.7m (2)	5.7m (2)	2:35.24	28.27s	29.73s
7	EYE BETTER	4	3.6m	11.9m (1)	13.3m (2)	2:35.48	28.52s	29.42s
3	CHAMPAGNE STYLE	5	4.6m	6.2m (1)	8.8m (1)	2:35.56	28.60s	29.82s
5	WALSH	6	5.1m	13.3m (0)	14.3m (1)	2:35.60	28.50s	29.46s
9	ROLLINDOWNTHERIV ER	7	6.5m	11.9m (2)	9.4m (2)	2:35.71	28.24s	29.93s
8	MAJOR CORRIDA	8	6.6m	16.7m (1)	14.4m (3)	2:35.72	28.27s	29.57s
12	FIREPLAY	9	9.9m	9.4m (0)	11.3m (0)	2:35.98	28.56s	30.06s
4	HAVE AGO JOE	10	13.4m	21.3m (0)	21.5m (0)	2:36.26	28.46s	29.60s
11	ACOLTNAMEDSU	11	19.6m	5.1m (0)	6.9m (0)	2:36.75	28.54s	31.15s

Finish Position and metres gained
First Arrow shows distance gain/loss from 2nd Qtr to 3rd Qtr, Second Arrow shows distance gain/loss from 3rd Qtr to Finish
Blue arrow indicates best gain in these quarters. 0.0 -0.2
+2.0 +5.2
-1.4 +9.7
-2.6 +4.2
-1.0 +9.2
+2.5 +2.9
+2.3 +7.8
-1.9 +1.4
-0.2 +8.1
-1.8 -12.7





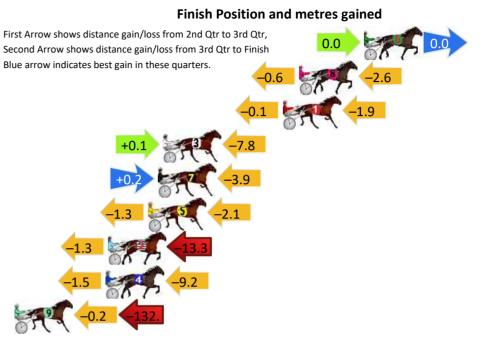



RISE Digital, Harness Racing Australia nor the provider accepts any responsibility for the completeness or accuracy of any of the information contained herein, and makes no representations about its suitability for any particular purpose. Users should make their own judgements about those matters and/or seek independent advice. You assume all risks associated with use of data provided on this page

Gross Time: 2:36.80 MileRate: 1:58.50 LeadTime: 37.20s First Qtr: 32.00s Second Qtr: 31.30s Third Qtr: 28.90s Fourth Qtr: 27.40s

DATA TABLE: 800 / 400 Posi's are position from leader and (how wide the horse was at that position)

No	Horse	Plc	Mar	800 Posi	400 Posi	Time	3rd Qtr	4th Qt
6	WATER LOU	1	0.0m	0.0m (0)	0.0m (0)	2:36.80	28.90s	27.40s
8	GRAND COUTEAU	2	5.2m	2.0m (1)	2.6m (1)	2:37.18	28.94s	27.59s
1	LOCH TAY	3	6.5m	4.5m (0)	4.6m (0)	2:37.27	28.90s	27.55s
3	REMARKABLE ROCK	4	16.1m	8.4m (0)	8.3m (0)	2:37.96	28.88s	27.98s
7	STELLAR EDITION	5	16.5m	12.8m (0)	12.6m (0)	2:37.99	28.86s	27.71s
5	LENORA JANE	6	17.3m	13.9m (1)	15.2m (1)	2:38.05	28.96s	27.59s
2	RELATIVELY ARMA	7	20.5m	5.9m (1)	7.2m (1)	2:38.28	28.98s	28.38s
4	ROCK ROSIE ROCK	8	20.7m	10.0m (1)	11.5m (1)	2:38.29	28.98s	28.09s
9	PECUNIOUS	9	149.5m	17.0m (0)	17.2m (0)	2:47.58	28.88s	36.98s









Gloucester Park Race 6 Distance 2130m

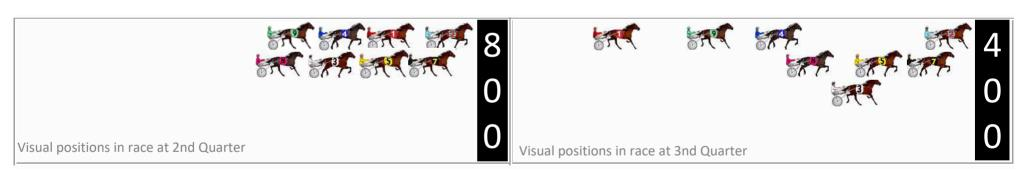
Tuesday, 7 May 2024

Gross Time: 2:34.80 MileRate: 1:56.90 LeadTime: 36.30s First Qtr: 30.40s Second Qtr: 29.90s Third Qtr: 29.10s Fourth Qtr: 29.10s

DATA TABLE: 800 / 400 Posi's are position from leader and (how wide the horse was at that position)

	Horse	Plc		800 Posi	400 Posi		3rd Qtr	
2	SUGAR DELIGHT	1	0.0m	0.0m (0)	0.0m (0)	2:34.80	29.10s	29.10s
3	CHILLI PUNTER	2	1.1m	9.4m (1)	7.5m (2)	2:34.88	28.96s	28.64s
7	XCEPTIONAL ARMA	3	2.3m	1.4m (1)	1.4m (1)	2:34.98	29.10s	29.17s
8	MISS HEPBURN	4	4.0m	13.6m (1)	11.1m (1)	2:35.11	28.92s	28.60s
9	PRINCESS KATIE	5	4.1m	12.7m (0)	19.1m (0)	2:35.11	29.56s	28.03s
5	NASE VIRA	6	7.3m	5.3m (1)	5.6m (1)	2:35.36	29.12s	29.26s
4	PUSHBUTTON ROCK	7	9.7m	8.6m (0)	13.6m (0)	2:35.54	29.46s	28.86s
1	RYDER ROSE	8	119.8m	4.7m (0)	26.6m (0)	2:43.95	30.68s	36.33s

Finish Position and metres gained First Arrow shows distance gain/loss from 2nd Qtr to 3rd Qtr, Second Arrow shows distance gain/loss from 3rd Qtr to Finish Blue arrow indicates best gain in these quarters. +1.9 -0.9 +2.5 +7.1 -6.4 9 +15.0 -0.3








Gloucester Park Race 7 Distance 2130m

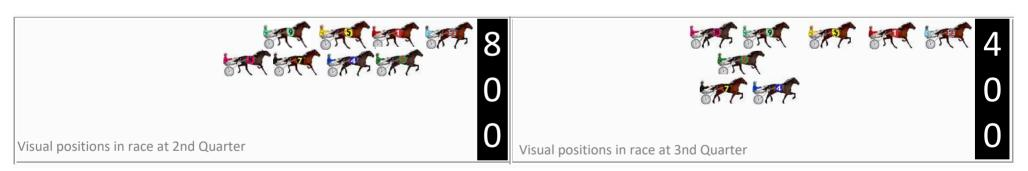
Tuesday, 7 May 2024

Gross Time: 2:35.90 MileRate: 1:57.80 LeadTime: 38.20s First Qtr: 30.30s Second Qtr: 30.10s Third Qtr: 28.40s Fourth Qtr: 28.90s

DATA TABLE: 800 / 400 Posi's are position from leader and (how wide the horse was at that position)

No	Horse	Plc	Mar	800 Posi	400 Posi	Time	3rd Qtr	4th Qt
2	LADY VIOLETTA	1	0.0m	0.0m (0)	0.0m (0)	2:35.90	28.40s	28.90s
1	AMERICAN DUTCHESS	2	7.5m	4.3m (0)	4.5m (0)	2:36.47	28.42s	29.15s
8	ICY WINDS	3	11.0m	16.2m (1)	18.8m (0)	2:36.73	28.60s	28.39s
5	LENI ROSE	4	14.6m	8.5m (0)	9.3m (0)	2:37.01	28.46s	29.35s
9	SISTER ACT	5	16.7m	13.0m (0)	14.6m (0)	2:37.17	28.52s	29.13s
4	LADY VALASCA	6	23.1m	7.9m (1)	13.8m (2)	2:37.65	28.82s	29.67s
7	GOODEALEHMADDIE	7	26.3m	12.2m (1)	18.0m (2)	2:37.89	28.82s	29.61s
6	PINK PARADE	8	47.4m	4.0m (1)	16.6m (1)	2:39.50	29.30s	31.31s





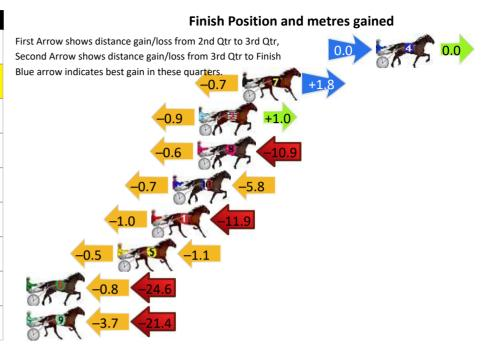


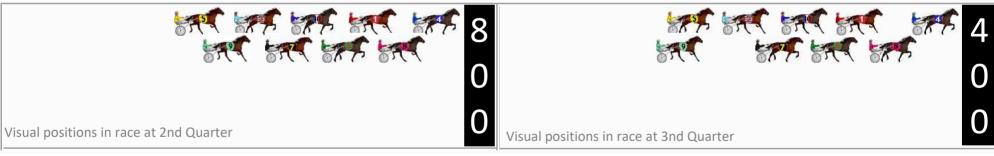


Gross Time: 2:35.70 MileRate: 1:57.70 LeadTime: 37.40s First Qtr: 31.20s Second Qtr: 28.90s Third Qtr: 28.70s Fourth Qtr: 29.50s

DATA TABLE: 800 / 400 Posi's are position from leader and (how wide the horse was at that position)

No	Horse	Plc	Mar	800 Posi	400 Posi	Time	3rd Qtr	4th Qt
4	ROAD CLOSURE	1	0.0m	0.0m (0)	0.0m (0)	2:35.70	28.70s	29.50s
7	MADDY MADDY	2	10.7m	11.8m (1)	12.5m (1)	2:36.53	28.76s	29.43s
2	DWAYNE	3	14.2m	14.3m (0)	15.2m (0)	2:36.80	28.78s	29.50s
8	GOTA GOOD WARHOL	4	14.3m	2.8m (1)	3.4m (1)	2:36.81	28.74s	30.36s
10	ELLIEGOZOOM	5	16.3m	9.8m (0)	10.5m (0)	2:36.96	28.76s	30.00s
1	TORREVEAN VELOCE	6	18.0m	5.1m (0)	6.1m (0)	2:37.09	28.78s	30.45s
5	IMMACHULATE	7	20.7m	19.1m (0)	19.6m (0)	2:37.30	28.76s	29.68s
6	GEARSINAWHIRL	8	32.7m	7.3m (1)	8.1m (1)	2:38.23	28.76s	31.45s
9	ZUEDE	9	41.9m	16.8m (1)	20.5m (1)	2:38.94	28.98s	31.26s









Gloucester Park Race 9 Distance 2130m

Tuesday, 7 May 2024

Gross Time: 2:38.70 MileRate: 1:59.90 LeadTime: 38.90s First Qtr: 31.30s Second Qtr: 29.90s Third Qtr: 28.60s Fourth Qtr: 30.00s

DATA TABLE: 800 / 400 Posi's are position from leader and (how wide the horse was at that position)

	Horse	Plc	Mar	800 Posi	400 Posi	Time	3rd Qtr	
1	CAMS BOULDER	1	0.0m	0.0m (0)	0.0m (0)	2:38.70	28.60s	30.00s
2	BATAVIA BLACKHOLE	2	2.4m	4.8m (0)	3.9m (0)	2:38.89	28.54s	29.91s
5	EUSTON FLYER	3	4.8m	9.3m (0)	8.5m (0)	2:39.08	28.56s	29.76s
4	JOHNNY LOMBO	4	6.4m	7.9m (2)	5.6m (2)	2:39.20	28.44s	30.10s
6	TRUNKEY FETCH	5	6.8m	12.9m (0)	12.4m (0)	2:39.23	28.58s	29.63s
8	LUKES MISTAKE	6	7.6m	0.6m (1)	3.1m (1)	2:39.30	28.78s	30.38s
9	TRIROYALE BRIGADE	7	13.6m	9.6m (1)	14.0m (1)	2:39.77	28.94s	30.05s
7	IMA AUSSIE ARTIST	8	17.9m	5.1m (1)	9.6m (1)	2:40.11	28.94s	30.70s

Finish Position and metres gained First Arrow shows distance gain/loss from 2nd Qtr to 3rd Qtr, Second Arrow shows distance gain/loss from 3rd Qtr to Finish Blue arrow indicates best gain in these quarters. +0.9 +1.5 +0.8 +3.7 +2.3 -0.8 +0.5 +3.6 -2.5 -4.5 -4.5

