

Gross Time: 2:02.70 First Qtr: 28.10s Second Qtr: 28.60s Third Qtr: 29.60s Fourth Qtr: 28.90s MileRate: 1:54.20 LeadTime: 7.50s

DATA TABLE: 800 / 400 Posi's are position from leader and (how wide the horse was at that position)

No	Horse	Plc	Mar	800 Posi	400 Posi	Time	3rd Qtr	4th Qt
12	ARIONROCK	1	0.0m	12.7m (1)	0.3m (2)	2:02.70	28.72s	28.88s
9	FRANCO ENCORE	2	10.2m	16.3m (1)	4.5m (2)	2:03.47	28.76s	29.35s
2	BETTOR ARCADE	3	11.8m	8.7m (1)	11.3m (1)	2:03.59	29.80s	28.97s
3	COVERNOTE	4	15.0m	0.0m (0)	0.0m (0)	2:03.84	29.60s	30.04s
11	ROCK ROSIE ROCK	5	18.1m	14.1m (0)	15.4m (1)	2:04.07	29.72s	29.15s
4	ROCKNROLL TRAIN	6	21.2m	4.8m (1)	7.5m (1)	2:04.31	29.80s	29.97s
1	PRIME MOVER	7	22.9m	5.6m (0)	5.8m (0)	2:04.44	29.62s	30.22s
10	RAJAH ROCKS	8	23.7m	9.9m (0)	10.2m (0)	2:04.50	29.64s	29.96s
6	ADDA BITTO	9	29.0m	22.5m (0)	16.2m (0)	2:04.90	29.18s	29.92s
5	FRANKLIN DELANO	10	29.0m	0.6m (1)	2.8m (1)	2:04.90	29.76s	30.90s
7	OFF THE CHARTS	11	56.3m	3.7m (2)	11.1m (2)	2:06.97	30.14s	32.37s
8	THE VAN GOGH CAMEL	12	76.7m	43.3m (0)	49.8m (0)	2:08.52	30.14s	31.10s

# Finish Position and metres gained









RISE Digital, Harness Racing Australia nor the provider accepts any responsibility for the completeness or accuracy of any of the information contained herein, and makes no representations about its suitability for any particular purpose. Users should make their own judgements about those matters and/or seek independent advice. You assume all risks associated with use of data provided on this page

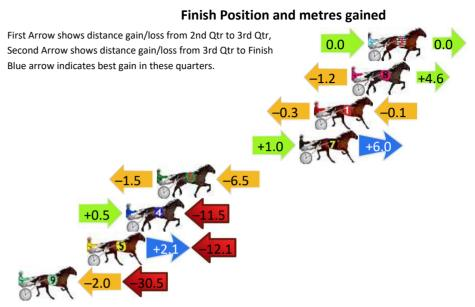
## Gloucester Park Race 2 Distance 2130m

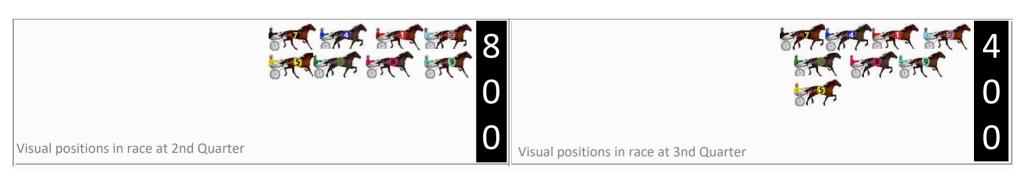
# Tuesday, 30 April 2024

Gross Time: 2:36.90 MileRate: 1:58.50 LeadTime: 38.80s First Qtr: 30.70s Second Qtr: 30.00s Third Qtr: 28.90s Fourth Qtr: 28.50s

DATA TABLE: 800 / 400 Posi's are position from leader and (how wide the horse was at that position)

	Horse	Plc	Mar	800 Posi	400 Posi	Time	3rd Qtr	
2	THE BEAUDSTER	1	0.0m	0.0m (0)	0.0m (0)	2:36.90	28.90s	28.50s
8	LORD TITANIUM	2	1.3m	4.7m (1)	5.9m (1)	2:37.00	28.98s	28.18s
1	RAKERO RAIDER	3	4.3m	3.9m (0)	4.2m (0)	2:37.22	28.92s	28.52s
7	UNDER THE STARZZZ	4	5.5m	12.5m (0)	11.5m (0)	2:37.31	28.82s	28.09s
6	THE MASKED CRUSADER	5	16.9m	8.9m (1)	10.4m (1)	2:38.16	29.00s	29.02s
4	BETTORORWORSE	6	19.4m	8.4m (0)	7.9m (0)	2:38.35	28.86s	29.39s
5	MISTER LINTON	7	22.5m	12.5m (1)	10.4m (2)	2:38.58	28.74s	29.44s
9	LUKE ATTACK	8	32.5m	0.0m (1)	2.0m (1)	2:39.33	29.04s	30.79s









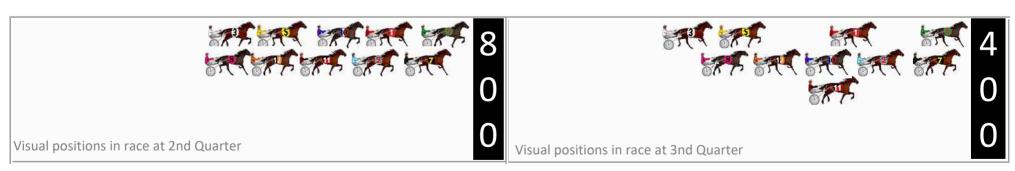
Gross Time: 2:37.50 MileRate: 1:59.00 LeadTime: 38.60s First Qtr: 32.00s Second Qtr: 29.30s Third Qtr: 28.70s Fourth Qtr: 28.90s

DATA TABLE: 800 / 400 Posi's are position from leader and (how wide the horse was at that position)

	ra table: 800 / 400 Posi's a Horse	Plc			ow wide the h		3rd Qtr	
6	ADORE ME SOME MORE	1	0.0m	0.0m (0)	0.0m (0)	2:37.50	28.70s	28.90s
11	GOODEALEHMADDIE	2	1.2m	9.8m (1)	9.0m (2)	2:37.59	28.64s	28.35s
10	ICY WINDS	3	2.1m	8.4m (0)	9.3m (1)	2:37.66	28.76s	28.40s
12	DOCTOR CATHERINE	4	2.7m	13.7m (1)	13.4m (1)	2:37.70	28.68s	28.14s
7	SWEET VIVIENNE	5	6.6m	1.4m (1)	0.6m (1)	2:38.00	28.64s	29.36s
8	OUR LADY JEN	6	6.8m	17.4m (1)	17.6m (1)	2:38.02	28.72s	28.15s
2	OUR EAGLE BAY	7	8.6m	5.6m (1)	5.1m (1)	2:38.15	28.66s	29.19s
3	AMERICAN DUTCHESS	8	16.5m	17.1m (0)	20.7m (0)	2:38.75	28.96s	28.67s
1	CELEBRITY CHEF	9	18.5m	4.5m (0)	7.3m (0)	2:38.90	28.90s	29.78s
5	SWEETEST THING	10	27.0m	13.2m (0)	16.2m (0)	2:39.55	28.92s	29.79s

# 

Finish Position and metres gained







## Gloucester Park Race 4 Distance 2130m

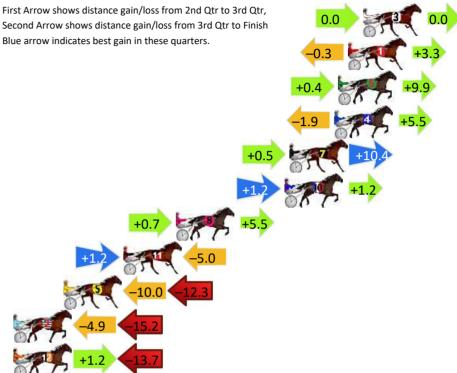
# Tuesday, 30 April 2024

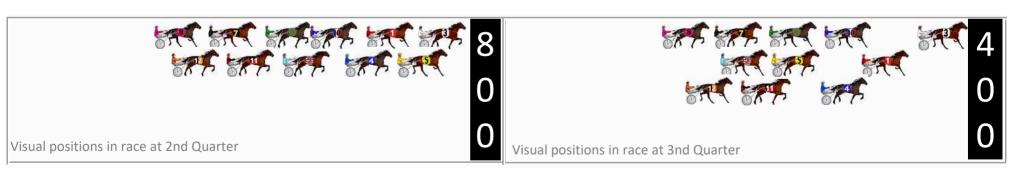
First Qtr: 30.70s Second Qtr: 30.00s Third Qtr: 28.80s Fourth Qtr: 29.30s Gross Time: 2:36.40 MileRate: 1:58.20 LeadTime: 37.60s

DATA TABLE: 800 / 400 Booils are position from loader and (how wide the barse was at that position)

	DATA TABLE: 800 / 400 Posi's are position from leader and (how wide the horse was at that position)								
No	Horse	Plc	Mar	800 Posi	400 Posi	Time	3rd Qtr	4th Qt	
3	SORRIDERE	1	0.0m	0.0m (0)	0.0m (0)	2:36.40	28.80s	29.30s	
1	BALINGUP BOY	2	1.2m	4.2m (0)	4.5m (1)	2:36.49	28.82s	29.07s	
6	SIDSTREPO	3	2.0m	12.3m (0)	11.9m (0)	2:36.55	28.78s	28.59s	
4	NAME IN LIGHTS	4	2.3m	5.9m (1)	7.8m (2)	2:36.58	28.94s	28.91s	
7	ROCKIN RUFUS	5	5.9m	16.8m (0)	16.3m (0)	2:36.85	28.78s	28.57s	
10	DWAYNE	6	6.3m	8.7m (0)	7.5m (0)	2:36.88	28.72s	29.24s	
8	JILLIBY JAKE	7	15.0m	21.2m (0)	20.5m (0)	2:37.55	28.76s	28.97s	
11	BEALAWYER	8	19.2m	15.4m (1)	14.2m (2)	2:37.88	28.72s	29.75s	
5	FOLLOW THE MUSIC	9	24.0m	1.7m (1)	11.7m (1)	2:38.24	29.52s	30.30s	
2	YANKEEDELIGHT	10	31.0m	10.9m (1)	15.8m (1)	2:38.78	29.16s	30.54s	
12	TRITTRITTBANGBAN G	11	32.3m	19.8m (1)	18.6m (2)	2:38.88	28.72s	30.44s	

# Finish Position and metres gained










RISE Digital, Harness Racing Australia nor the provider accepts any responsibility for the completeness or accuracy of any of the information contained herein, and makes no representations about its suitability for any particular purpose. Users should make their own judgements about associated with use of data provided on this page

Gross Time: 2:37.30 MileRate: 1:58.90 LeadTime: 37.30s First Qtr: 32.90s Second Qtr: 29.00s Third Qtr: 28.50s Fourth Qtr: 29.60s

DATA TABLE: 800 / 400 Posi's are position from leader and (how wide the horse was at that position)

No	Horse	Plc	Mar	800 Posi	400 Posi	Time	3rd Qtr	4th Qt
5	SOUND WAVE	1	0.0m	8.2m (1)	10.3m (1)	2:37.30	28.66s	28.86s
11	LITTLE BITOF FUN	2	0.5m	12.1m (1)	6.2m (2)	2:37.34	28.08s	29.19s
2	HENWOOD BAY	3	1.2m	1.1m (0)	0.0m (0)	2:37.39	28.42s	29.69s
10	GEE SMITH	4	5.1m	9.3m (0)	11.4m (0)	2:37.70	28.66s	29.18s
6	WALSH	5	6.3m	17.2m (0)	16.6m (0)	2:37.79	28.48s	28.89s
12	MAJOR CORRIDA	6	7.0m	13.3m (0)	14.7m (1)	2:37.84	28.62s	29.08s
4	AMERICAN BULLITT	7	7.6m	18.1m (1)	14.5m (2)	2:37.89	28.26s	29.15s
3	IFEEL SIKDARL	8	8.2m	0.0m (1)	0.3m (1)	2:37.94	28.52s	30.21s
1	NAVAL AVIATOR	9	10.3m	5.4m (0)	6.7m (0)	2:38.10	28.60s	29.92s
9	KOPPER KOTE	10	10.6m	22.6m (0)	22.7m (0)	2:38.12	28.54s	28.78s
8	BEACH CAPTAIN	11	11.4m	22.3m (1)	19.4m (1)	2:38.18	28.32s	29.08s
7	FIREPLAY	12	17.6m	4.2m (1)	6.7m (1)	2:38.67	28.68s	30.48s

#### Finish Position and metres gained





Visual positions in race at 3nd Quarter



Visual positions in race at 2nd Quarter



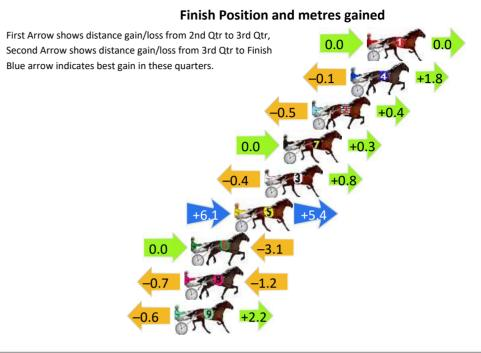



RISE Digital, Harness Racing Australia nor the provider accepts any responsibility for the completeness or accuracy of any of the information contained herein, and makes no representations about its suitability for any particular purpose. Users should make their own judgements about those matters and/or seek independent advice. You assume all risks associated with use of data provided on this page

Gross Time: 2:36.50 MileRate: 1:58.30 LeadTime: 37.90s First Qtr: 31.00s Second Qtr: 30.10s Third Qtr: 29.90s Fourth Qtr: 27.60s

DATA TABLE: 800 / 400 Posi's are position from leader and (how wide the horse was at that position)

DA	DATA TABLE: 800 / 400 Posi's are position from leader and (how wide the horse was at that position)										
Nc	Horse	Plc	Mar	800 Posi	400 Posi	Time	3rd Qtr	4th Qt			
1	CASTELLA DELLACQUA	1	0.0m	0.0m (0)	0.0m (0)	2:36.50	29.90s	27.60s			
4	HUNT THE MAGIC	2	1.3m	3.0m (1)	3.1m (1)	2:36.59	29.90s	27.47s			
2	STARLIGHT DREAM	3	4.4m	4.3m (0)	4.8m (0)	2:36.82	29.92s	27.58s			
7	SPORT SPORT SPORT	4	6.7m	7.0m (1)	7.0m (1)	2:36.99	29.88s	27.58s			
3	QUEENINTHECORNE R	5	8.2m	8.6m (0)	9.0m (0)	2:37.10	29.90s	27.56s			
5	LADY PRIMA DONNA	6	10.6m	22.1m (0)	16.0m (1)	2:37.27	29.40s	27.23s			
6	CHAMPAGNE STYLE	7	14.1m	11.0m (1)	11.0m (1)	2:37.52	29.86s	27.84s			
8	SISTER ACT	8	14.6m	12.7m (0)	13.4m (0)	2:37.56	29.92s	27.70s			
9	PIVOTAL	9	15.4m	17.0m (0)	17.6m (0)	2:37.62	29.90s	27.46s			









Gross Time: 2:37.40 MileRate: 1:59.00 LeadTime: 36.80s First Qtr: 31.90s Second Qtr: 30.30s Third Qtr: 29.20s Fourth Qtr: 29.20s

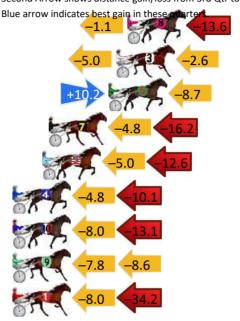
DATA TABLE: 800 / 400 Posi's are position from leader and (how wide the horse was at that position)

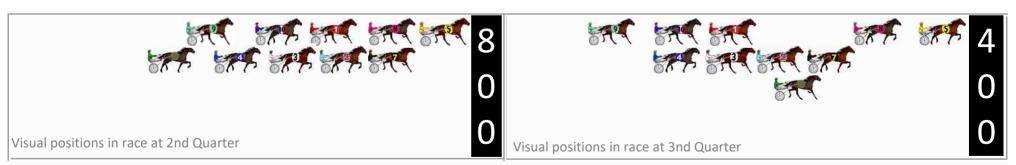
No	Horse	Plc	Mar	800 Posi	400 Posi	Time	3rd Qtr	4th Qt
5	LADY VIOLETTA	1	0.0m	0.0m (0)	0.0m (0)	2:37.40	29.20s	29.20s
8	WANDERING GIRL	2	18.8m	4.1m (0)	5.2m (0)	2:38.84	29.28s	30.26s
3	IDEAL IVANA	3	19.7m	12.1m (1)	17.1m (1)	2:38.91	29.56s	29.47s
6	WATCH ME WAVE	4	20.3m	21.8m (1)	11.6m (2)	2:38.95	28.46s	29.91s
7	JUSTMOREBLING	5	25.1m	4.1m (1)	8.9m (1)	2:39.32	29.54s	30.48s
2	CARMELA DOMENICA	6	25.6m	8.0m (1)	13.0m (1)	2:39.36	29.56s	30.22s
4	JACKY DARLING	7	31.4m	16.5m (1)	21.3m (1)	2:39.80	29.54s	30.06s
10	SHES A DACTYL	8	34.3m	13.2m (0)	21.2m (0)	2:40.03	29.78s	30.29s
9	THE PROTOTYPE	9	35.1m	18.7m (0)	26.5m (0)	2:40.09	29.76s	29.97s
1	CUTTING ROSES	10	51.0m	8.8m (0)	16.8m (0)	2:41.31	29.78s	31.89s

#### Finish Position and metres gained

First Arrow shows distance gain/loss from 2nd Qtr to 3rd Qtr, Second Arrow shows distance gain/loss from 3rd Qtr to Finish











Gross Time: 2:36.90 MileRate: 1:58.50 LeadTime: 37.60s First Qtr: 31.50s Second Qtr: 31.10s Third Qtr: 29.00s Fourth Qtr: 27.70s


DATA TABLE: 800 / 400 Posi's are position from leader and (how wide the horse was at that position)

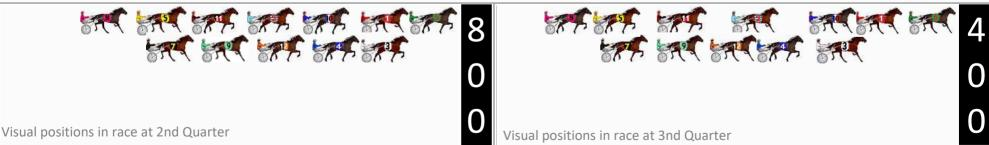
No	Horse	Plc	Mar	800 Posi	400 Posi	Time	3rd Qtr	4th Qt
6	CODENAME MARCUS	1	0.0m	0.0m (0)	0.0m (0)	2:36.90	29.00s	27.70s
1	ROAD CLOSURE	2	1.6m	3.9m (0)	4.3m (0)	2:37.02	29.02s	27.52s
10	RECOVER LOVER	3	17.0m	8.6m (0)	8.0m (0)	2:38.14	28.94s	28.38s
12	GOTA GOOD WARHOL	4	20.4m	12.2m (1)	15.9m (1)	2:38.39	29.24s	28.06s
4	TRIROYALE BRIGADE	5	23.5m	7.8m (1)	12.2m (1)	2:38.61	29.30s	28.55s
9	DOCTOR STEVE	6	26.6m	16.7m (1)	20.2m (1)	2:38.84	29.22s	28.22s
3	CAMS BOULDER	7	27.2m	3.9m (1)	7.4m (1)	2:38.88	29.24s	29.16s
7	ELLIEGOZOOM	8	27.4m	21.1m (1)	24.7m (1)	2:38.90	29.22s	27.95s
11	PACIFIC EAGLE	9	28.4m	17.5m (0)	20.2m (0)	2:38.97	29.16s	28.35s
2	ZUEDE	10	30.8m	13.0m (0)	14.2m (0)	2:39.14	29.06s	28.94s
8	TORREVEAN VELOCE	11	36.5m	26.4m (0)	29.2m (0)	2:39.56	29.16s	28.30s
5	RODGER JAMES	12	55.7m	21.9m (0)	25.3m (0)	2:40.96	29.20s	29.98s

#### Finish Position and metres gained

First Arrow shows distance gain/loss from 2nd Qtr to 3rd Qtr, Second Arrow shows distance gain/loss from 3rd Qtr to Finish Blue arrow indicates best gain in these quarters.











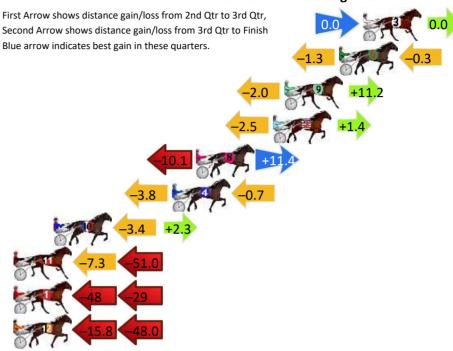
RISE Digital, Harness Racing Australia nor the provider accepts any responsibility for the completeness or accuracy of any of the information contained herein, and makes no representations about its suitability for any particular purpose. Users should make their own judgements about those matters and/or seek independent advice. You assume all risks associated with use of data provided on this page


Third Qtr: 30.60s Gross Time: 3:18.70 MileRate: 2:07.30 First Qtr: 31.80s Second Qtr: 30.70s Fourth Qtr: 31.10s LeadTime: 74.50s

DATA TABLE: 800 / 400 Posi's are position from leader and (how wide the horse was at that position)

	Horse	Plc	Mar	800 Posi	400 Posi		3rd Qtr	
3	AH UNAGI	1	0.0m	0.0m (0)	0.0m (0)	3:18.70	30.60s	31.10s
6	SELLUNE	2	1.9m	0.3m (1)	1.6m (1)	3:18.85	30.70s	31.13s
9	NICKYS SON	3	6.3m	15.5m (1)	17.5m (1)	3:19.21	30.76s	30.27s
2	THE HONOURS	4	7.2m	6.1m (0)	8.6m (0)	3:19.29	30.80s	31.03s
8	CHUMANI	5	13.4m	14.7m (0)	24.8m (1)	3:19.79	31.38s	30.29s
4	MRIYA DREAM	6	15.3m	10.8m (0)	14.6m (0)	3:19.94	30.90s	31.22s
10	STAY FOCUSED	7	24.8m	23.7m (0)	27.1m (0)	3:20.72	30.88s	31.04s
11	POSSEIDON	8	68.8m	10.5m (2)	17.8m (2)	3:24.29	31.16s	35.33s
1	THE BEAT	9	85.0m	8.9m (1)	56.1m (1)	3:25.61	34.22s	33.71s
12	LINE THE STARZZZ	10	142.2m	78.4m (0)	94.2m (0)	3:30.26	31.86s	35.44s

# Finish Position and metres gained









### Gloucester Park Race 10 Distance 2130m

# Tuesday, 30 April 2024

Gross Time: 2:40.50 MileRate: 2:01.30 LeadTime: 38.70s First Qtr: 31.40s Second Qtr: 30.30s Third Qtr: 30.60s Fourth Qtr: 29.50s

DATA TABLE: 800 / 400 Posi's are position from leader and (how wide the horse was at that position)

	Horse	Plc	Mar		400 Posi		3rd Qtr	
5	THE WAND WAVER	1	0.0m	1.9m (1)	2.2m (2)	2:40.50	30.62s	29.34s
2	BANK NOTICE	2	2.3m	4.3m (0)	6.2m (2)	2:40.68	30.74s	29.21s
6	ROCKABILITY	3	3.6m	8.5m (0)	4.8m (0)	2:40.78	30.32s	29.42s
3	SCUTTLEBUTT	4	4.4m	0.0m (0)	0.0m (0)	2:40.84	30.60s	29.84s
8	PECUNIOUS	5	6.4m	10.6m (1)	11.0m (1)	2:40.99	30.62s	29.17s
4	THIS TIME JACKO	6	14.5m	18.6m (0)	18.8m (0)	2:41.62	30.60s	29.22s
1	INEEDA DRINK	7	15.7m	13.0m (0)	11.3m (0)	2:41.71	30.46s	29.87s
7	AXLE ROCKS	8	16.6m	6.1m (1)	4.9m (1)	2:41.78	30.50s	30.42s

